2025

Notice of Annual General Meeting of Shareholders and Proxy Statement

RenaissanceRe Holdings Ltd.





OUR PURPOSE

is to protect communities and enable prosperity.

OUR VISION

is to be the best underwriter.

OUR MISSION

is to match desirable risk with efficient capital.

Table of Contents

		Letter To Our Shareholders
		Notice of Annual General Meeting of Shareholders
	1	Proxy Summary
	2	Strategic, Operational and Financial Highlights
	4	Director Nominees and Continuing Directors
	5	Board Snapshot
	6	Corporate Governance Highlights
	7	Executive Compensation Highlights
	8	Shareholder Engagement
	10	Sustainability Highlights
	12	Corporate Governance
	12	Proposal 1: Election of One Class II and Four Class III Director Nominees Named in this Proxy Statement
	12	Election of Directors
	20	Board Composition and Effectiveness
	24	The Board's Role and Key Responsibilities
	27	Board Structure and Processes
3	34	Director Compensation
3	36	Executive Officers
3	38	Executive Compensation
3	38	Proposal 2: Advisory Vote on the Compensation of Our Named Executive Officers
3	39	Compensation Discussion and Analysis
6	31	Compensation Committee Report
6	32	Executive Compensation Tables
7	73	Pay Ratio Disclosure
7	74	Pay Versus Performance
7	78	Equity Compensation Plan Information
7	79	Audit Matters
7	79	Proposal 3: Approval of the Appointment of Independent Registered Public Accounting Firm and Referral of the Determination of the Auditor's Remuneration to the Board
8	30	Audit Fees
8	30	Pre-Approval Policies and Procedures
8	31	Audit Committee Report
8	32	Security Ownership
8	32	Security Ownership of Certain Beneficial Owners
8	33	Security Ownership of Management
8	34	General Information
8	34	About the Proxy Materials and the Annual Meeting
8	38	Additional Information
8	39	Cautionary Statement Regarding Forward-Looking Statements
А	\-1	Appendix A: Reconciliation of Non-GAAP Financial Measures

Letter To Our Shareholders

Dear Fellow Shareholders,

In 2024, RenaissanceRe delivered strong financial results for our shareholders and advanced our strategy through focused execution of the Validus integration. At the same time, throughout the year, we reinforced our leadership position, forming stronger customer relationships, deepening our talent pool and building a larger, more resilient platform for assuming reinsurance risk.

The Board played an important role throughout, overseeing and stewarding the Company's progress while ensuring compensation remained aligned with results. We begin 2025 with a strong balance sheet, scale that provides us with great access to risk, increased financial resilience from our Three Drivers of Profit and a culture that ensures we remain nimble, connected and supportive of opportunities that enhance shareholder value.

Financial Results

In 2024, we generated net income available to common shareholders of \$1.8 billion, operating income available to common shareholders of \$2.2 billion, return on average common equity of 19.3%, operating return on average common equity of 23.5%, growth in book value per share plus change in accumulated dividends of 19.4% and growth in our primary metric – tangible book value per common share plus change in accumulated dividends – of 26.0%. Each of our Three Drivers of Profit outperformed, and benefited from the Validus acquisition:

- Underwriting: We generated \$1.6 billion in underwriting income and an 83.9% combined ratio, an excellent result in a year with
 over \$140 billion of industry insured catastrophe losses. A highlight this year was successfully retaining the Validus portfolio, which
 enabled us to grow our gross premiums written by 32.4%, to \$11.7 billion. Much of this growth was in property catastrophe and
 specialty lines of business, where we have seen the strongest returns.
- Fees: Our Capital Partners unit delivered exceptional fee income this year, growing by 38.0% to \$326.8 million. Management and performance fees were both up significantly, driven by growth in our joint venture vehicles and positive performance in the year.
- Investments: Our \$32.6 billion investment portfolio provides a significant source of income. Net investment income grew steadily throughout the year, increasing 32.0% and contributing \$1.7 billion to our results.

Validus Integration and Capital Management

In November 2023, we successfully closed the Validus acquisition, rapidly accelerating our scale in an attractive market. This past year, we were focused on renewing the combined portfolio and fully integrating Validus' people, processes and systems into RenaissanceRe. We are proud to have achieved our objectives through coordination and collaboration across the Company, resulting in a larger underwriting portfolio and stronger partnerships with our customers, increased capital efficiency from consolidated balance sheets and additional talent from new employees that have joined our team. Ultimately our actions this year demonstrated the benefit of operating as an Integrated System and furthered RenaissanceRe's position as a leading global reinsurer, able to holistically solve our customers' biggest risk challenges at scale.

Our strong earnings in 2024, on the back of a highly successful 2023, have put us in an exceptionally healthy capital and liquidity position. We enhanced this position through the Validus acquisition, which freed up approximately \$1 billion in capital both by optimizing the renewal of the Validus portfolio across RenaissanceRe's owned and Capital Partner vehicles and also by merging Validus' balance sheets into existing RenaissanceRe balance sheets. In line with our long track record of being good stewards of your capital, we deployed a robust capital management strategy in 2024. Given our scale, and consistent contributions from each of our Three Drivers of Profit, we increased our share repurchase authorization from \$500 million to \$750 million. In aggregate, throughout 2024, we repurchased over \$677.6 million of our common shares and, subsequent to December 31, 2024 and through February 7, 2025, we repurchased an additional \$227.7 million of our common shares.

KEY ACHIEVEMENTS IN 2024

\$1.8 billion

Net Income Available to Common Shareholders

19.3%

Return on Average Common Equity

Successful Integration

of Validus and delivery of the combined portfolio

¹ Operating income available to common shareholders, operating return on average common equity, and growth in tangible book value per common share plus change in accumulated dividends are non-GAAP financial measures. A reconciliation of non-GAAP financial measures is included in "Appendix A."

Our People

We are proud of our talented and passionate team which made meaningful contributions to last year's accomplishments. Guided by our purpose - to protect communities and enable prosperity - and supported by our Integrated System – which is a cornerstone of our collaborative culture - our people drive toward shared goals, to great success.

RenaissanceRe's future success depends on maintaining the strength of our talented team and our Board and management work together to ensure that we recruit, develop and retain the people and skill sets necessary to accomplish this important goal. Specifically:

- Culture and Talent Development: We foster a highly collaborative culture that encourages the sharing of ideas and experiences across the Company and in-role learning and development. We supplement this with more formal training and manager development programs to equip our people with the technical skills and experience to do their jobs more effectively and achieve their career goals.
- Pay for Performance: We believe our longstanding pay for performance philosophy encourages superior results from our people and enables a high level of talent retention. In line with this, our strong financial results and strategic accomplishments in 2024 resulted in an above target annual incentive bonus.
- Succession Planning: We believe we have robust succession plans in place for leadership roles. The Board continues to actively
 oversee this process, working with management to ensure this plan is updated and reviewed to reflect the evolving strategy and
 increasing scale of the organization.

Our Board

We remain committed to preserving and enhancing the composition and talent of our Board. We continue to leverage the broad range of skills, viewpoints and expertise of our Board members to execute and advance our strategy. Consistent with our Integrated System, the Board and management have a productive and collaborative working relationship.

In November 2024, we were proud to welcome Loretta J. Mester to the Board. Loretta served as the former President of the Federal Reserve Bank of Cleveland. Her extensive expertise with macroeconomic policy, global financial systems and management of systemic risk will support the Board as we fulfill our oversight role and further RenaissanceRe's purpose, mission and vision.

We would also like to thank Brian G. J. Gray, who retired from the Board in November 2024 after more than 11 years of distinguished service. During his tenure, Brian chaired the Investment and Risk Management Committee and was a member of the Transaction and Offerings Committees. Brian employed his extensive industry expertise to guide RenaissanceRe over a period of significant expansion and we are grateful for his guidance.

In closing, thank you to our shareholders for your investment in, and commitment to, RenaissanceRe – we appreciate the trust you place in us. We are proud of the results the entire RenaissanceRe team delivered in 2024 and believe that the actions we took this year will support us in generating value for shareholders in the future.

March 20, 2025

Sincerely,



James L. Gibbons
Non-Executive Chair of the
Board of Directors



Kevin J. O'DonnellPresident and Chief
Executive Officer

19.4%

Change in Book Value per Common Share plus Change in Accumulated Dividends \$11.7 billion

Gross Premiums Written

Strong Performance

Across Three Drivers of Profit

Notice of Annual General Meeting of Shareholders



Date and Time

Tuesday, May 6, 2025 8:30 a.m. Atlantic Time



Location

Renaissance House 12 Crow Lane Pembroke HM 19 Bermuda



Who Can Vote

Owners of our common shares as of March 5, 2025 are entitled to vote on all matters

How to Vote



Telephone

In the United States or Canada you can vote your shares by calling 1-800-690-6903



Online

You can vote your shares online at www.proxyvote.com

You will need the 16-digit control number on the Notice of Internet Availability or proxy card



Mail

You can vote by mail by marking, dating and signing your proxy card or voting instruction form and returning it in the postagepaid envelope provided



QR Code

You can vote your shares online with your tablet or smartphone by scanning the QR code

Votir	ng Items	Board Vote Recommendation	For Further Details
1.	Election of one Class II and four Class III director nominees named in this proxy statement	"FOR" ead director nom	Page 12
2.	Advisory vote on the compensation of our named executive officers	⊘ "FOR"	Page 38
3.	Approval of the appointment of PricewaterhouseCoopers Ltd. as our independent registered public accounting firm for the 2025 fiscal year and the referral of the auditor's remuneration to the Board	⊘ "FOR"	Page 79

Shareholders will also act on other business that properly comes before the meeting.

Please Vote Your Shares

We encourage shareholders to vote promptly, as this will save the expense of additional proxy solicitation.

By Order of the Board of Directors,



Shannon Lowry Bender

Corporate Secretary

Important Notice of Internet Availability of Proxy Materials

This Notice of Annual General Meeting of Shareholders and related proxy materials are being distributed or made available to shareholders beginning on or about March 20, 2025. This proxy statement includes instructions on how to access these materials (including our proxy statement and 2024 annual report to shareholders) online.

Proxy Summary

The board of directors (the "Board") of RenaissanceRe Holdings Ltd. ("RenaissanceRe," the "Company," "we," "us," or "our") is making this proxy statement and proxy available to you in connection with the solicitation of proxies for our 2025 Annual General Meeting of Shareholders (the "Annual Meeting").

This proxy summary highlights information contained elsewhere in this proxy statement. It does not contain all of the information that you should consider, and you should read the entire proxy statement carefully before voting.

PROPOSAL 1

Election of One Class II and Four Class III Director Nominees Named in this Proxy Statement



The Board recommends a vote **FOR** each director nominee named in this proxy statement

▶ See page 12

PROPOSAL 2

Advisory Vote on the Compensation of Our Named **Executive Officers**



The Board recommends a vote FOR this proposal

▶ See page 38

PROPOSAL 3

Approval of the Appointment of PricewaterhouseCoopers Ltd. as Our Independent Registered Public Accounting Firm for the 2025 Fiscal Year and the Referral of the Auditor's Remuneration to the Board



The Audit Committee and the Board recommend a vote FOR this proposal

▶ See page 79

Strategic, Operational and Financial Highlights

RenaissanceRe is a global provider of reinsurance and insurance. We provide property, casualty and specialty reinsurance, and certain insurance solutions to customers, principally through intermediaries. Established in 1993, we have offices in Bermuda, Australia, Canada, Ireland, Singapore, Switzerland, the U.K., and the U.S.

In 2024, we delivered strong strategic, operational and financial returns, and we believe that we have positioned ourselves to produce superior returns for our shareholders over the long term. Our financial performance was outstanding, with strong performance across many metrics, and we achieved several strategic milestones, including the integration of Validus.

Some of our strategic, operational and financial highlights for 2024 included:

STRONG STRATEGIC AND OPERATIONAL PERFORMANCE

Strong Strategic Plan **Performance**

- · Consistent commitment to our strategy as a global reinsurer
- Strong performance across Three Drivers of Profit
- · Continued to deliver on our value proposition composed of leadership, expertise and partnership

Underwriting **Accomplishments**

- · Successful delivery of the combined RenaissanceRe and Validus portfolio
- · Combined ratio of 83.9%
- Proactive cycle management
- Introduced new underwriting leadership roles to support our increased scale

Capital Management Accomplishments

- Prudent capital management in volatile environment
- · Enhanced share repurchase program
- · Increased dividend for thirtieth consecutive year

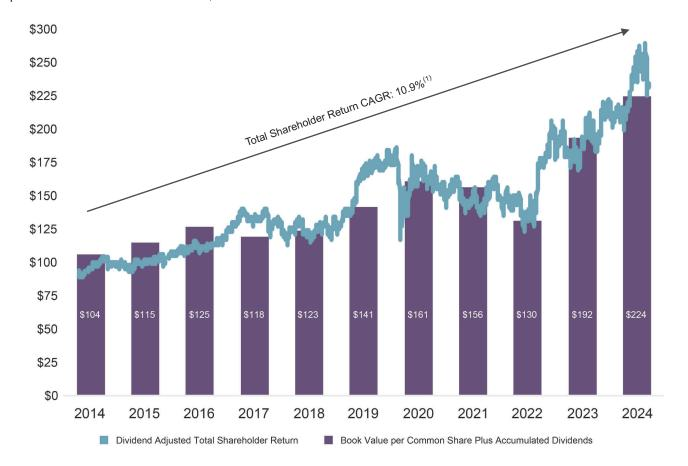
Strong Operational Performance

- Completed integration of Validus
- Continued to enhance operations to execute at scale
- Effective succession planning and talent management

2024 FINANCIAL PERFORMANCE

- · Net Income Available to Common Shareholders of \$1.8 billion
- · Operating Income available to Common Shareholders of \$2.2 billion⁽¹⁾
- · Return on Average Common Equity of 19.3%
- Operating Return on Average of Common Equity of **23.5**%⁽¹⁾
- Gross Premiums Written of \$11.7 billion
- · Underwriting Income of \$1.6 billion
- Fee Income of \$326.8 million
- · Net Investment Income of \$1.7 billion
- Change in Book Value per Common Share plus Change in Accumulated Dividends of 19.4%
- · Change in Tangible **Book Value Per** Common Share plus Change in Accumulated Dividends of 26.0%⁽¹⁾
- Operating income available to common shareholders, operating return on average common equity, and change in tangible book value per common share plus change in accumulated dividends are non-GAAP financial measures. A reconciliation of non-GAAP financial measures is included in "Appendix A."

Our 2024 results demonstrate our strong performance over a long period, through challenging market conditions. Since Mr. O'Donnell was named our Chief Executive Officer in 2013, we have performed well across our key financial metrics. He has led the Company to become a diversified reinsurer with an innovative and flexible operating platform. From 2014 to 2024, our total shareholder return grew at a compound annual growth rate ("CAGR") of 10.9%, and our book value per common share plus accumulated dividends reached \$223.85 in 2024.



Total shareholder return is dividend adjusted and measured from January 2, 2014 through December 31, 2024. Source: S&P Capital IQ database.

Director Nominees and Continuing Directors

					Committee Membership		nip	
	Name and	d Primary Occupation	Age	Director Since	AC	CG& HCMC	IRMC	SC
	Class II T	erm Will Expire in 2027						
	Loretta J. Mester IND Former President and Chief Executive Officer of the Federal Reserve Bank of Cleveland		66	2024			•	
	Class III	Ferm Will Expire in 2028			_			
saaiiii	S	Henry Klehm III IND Partner, Jones Day	66	2006		©		
Director Norminees		Valerie Rahmani IND Former Chief Executive Officer, Damballa, Inc.	67	2017	•			
		Carol P. Sanders IND Former Chief Financial Officer, Sentry Insurance a Mutual Company	58	2016	•			
	25	Cynthia Trudell IND Former Chief Human Resources Officer, PepsiCo, Inc.	71	2019		•		
	Class I Term Will Expire in 2026							
	- Co	David C. Bushnell IND Retired Chief Administrative Officer, Citigroup Inc.	70	2008		•		
		James L. Gibbons IND Chairman, Harbour International Trust Company Limited	61	2008				•
continuing Directors		Shyam Gidumal IND Former President and Chief Operating Officer, WeWork Inc.	65	2022	•			
continuing		Torsten Jeworrek IND Former Member of the Board of Management Munich Reinsurance AG	63	2023			•	•
	Class II Term Will Expire in 2027							
		Duncan P. Hennes IND Co-Founder and Managing Member, Atrevida Partners, LLC	68	2017			0	
	6	Kevin J. O'Donnell President and Chief Executive Officer, RenaissanceRe Holdings Ltd.	58	2013				0

IND Independent AC Audit Committee

Chair CG & HCMC Corporate Governance and Human Capital Management Committee

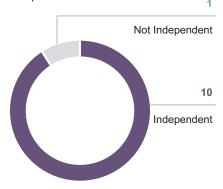
Member IRMC Investment and Risk Management Committee

SC Standing Committee

Board Snapshot



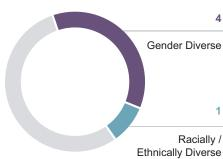
Independent

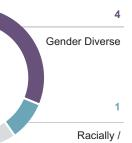


Diversity

45%

Diverse





Key Skills and Experience



Actuarial



Corporate Governance



Data Analytics / **Digital**



Executive Management



Financial & Audit



International



Investments /

Asset Management



Macroeconomic Policy



Public Company Executive



(Re)insurance **Operations**



Risk / Compliance / Regulation



Strategic Transactions



Sustainability



Talent /

Human Capital



Technology / Cybersecurity



Underwriting

Board Refreshment

9 Years

Average Tenure





4 6 to 10 Years



Age

Average



3 61 to 65





New Directors in the Last 3 Years

Corporate Governance Highlights

Our Board is comprised almost entirely of independent directors with a wide range of professional experience and has consistently implemented corporate governance best practices to ensure that we serve the long-term interests of our shareholders.

Board Independence and Composition

- · Independent Chair
- Fully independent principal committees
- · Executive sessions of solely independent directors
- · Rigorous director evaluation and selection criteria to enhance Board effectiveness and refreshment
- Refreshment of directors, committee membership and select chair rotations in 2023 and 2024
- · Consideration of Board candidates with diverse characteristics, backgrounds and perspectives, including skills, experience, race, gender and ethnicity
- In 2024, performed both internal and independent third-party board assessment processes

Active Oversight -

- · Board oversight of strategic planning and enterprise-wide risk management, including climate change and insurance risk as key financial risks
- · Active shareholder engagement program, including participation of independent directors
- · Robust Code of Ethics and Conduct ("Code of Ethics") for all directors and employees
- · Board and committee oversight of key sustainability, diversity, equity and inclusion ("DEI") and corporate social responsibility ("CSR") initiatives
- Audit Committee responsible for risks related to cybersecurity
- · Chief Executive Officer succession planning and management development pipeline

Shareholder Alignment

- Majority vote standard for uncontested director elections
- · Meaningful share ownership guidelines for all directors and named executive officers, with policy change in 2024 to not count unearned performance shares toward equity ownership value
- · Anti-hedging, anti-pledging, compensation clawback and insider trading policies
- · At-risk pay as a percentage of total annual target compensation is 87% for our Chief Executive Officer and ranges from 76% to 80% for our other named executive officers
- · Pay-for-performance philosophy guides executive compensation decisions
- · Regular assessment of composition of peer groups
- · Mix of financial performance metrics and strategic goals and objectives in our compensation plan measure financial success of our business while balancing risk and reward and driving achievement of strategic goals

Executive Compensation Highlights

Our executive compensation program is designed to support our long-term strategy and risk management practices, align the interests of our shareholders and executives, and encourage operational and financial consistency over the market cycles and earnings volatility that are inherent and unique to our industry.

2024 Compensation Snapshot

A significant portion of our annual target executive compensation is at-risk and/or performance-based, with a mix of quantitative and qualitative metrics that we believe aligns the interests of our executives with our shareholders and rewards our Chief Executive Officer and other named executive officers for delivering strong performance on our strategic plan without incentivizing excessive risk taking. The Corporate Governance and Human Capital Management Committee (the "Governance and Human Capital Committee") evaluates and sets performance goals under our executive compensation program which are designed to be rigorous, with the goals set at the time of grant for all performance-based compensation. The link between pay and performance and the components and outcomes of our executive compensation program for 2024 are discussed in detail in the "Compensation Discussion and Analysis" section of this proxy statement.

2024 Annual Target Pay Mix*

The annual target pay mix for our Chief Executive Officer and each of our other named executive officers for 2024 was:





Other Named Executive Officers

21-25% 30-35% Performance Annual Incentive **Bonus** Shares

^{*}Due to rounding, percentages may not total precisely.

Shareholder Engagement

We recognize the value of engaging in a dialogue with our shareholders to solicit their views and input. Our ongoing engagement program includes interactions led by our investor relations team with many of our largest shareholders, and regular participation by members of our executive leadership in investor conferences. Members of senior management also engage with investors in meetings that are primarily focused on corporate governance, executive compensation and sustainability topics, some of which are led by an independent director. Our Board appreciates the insights gained in these discussions and receives a summary of shareholder engagement, including shareholder feedback, at each guarterly Board meeting. The Governance and Human Capital Committee is also provided with a detailed summary of direct shareholder communications at each quarterly committee meeting.

Since our 2024 Annual Meeting, we reached out to a broad group of our shareholders

We engaged with shareholders representing approximately 68% of shares outstanding.

We engaged with shareholders in multiple ways







Quarterly financial results conference calls



Annual Letter to Shareholders







Press releases and our investor website

We discussed a number of topics with shareholders

- Purpose and long-term strategy
- Financial performance and Three Drivers of Profit
- Capital management framework
- Integration of Validus
- Executive compensation, including program design and shareholders' rationale for advisory say-on-pay votes
- Board composition and refreshment
- Sustainability strategy
- Human capital and culture

At our May 2024 Annual General Meeting of Shareholders (the "2024 Annual Meeting"), we were pleased by the high level of support for our directors but acknowledge the 72% support for our say-on-pay proposal was below our traditionally high level of support. As part of our ongoing shareholder engagement program, in the months following our 2024 Annual Meeting, we reached out to a broad group of shareholders and met with shareholders representing approximately 68% of shares outstanding, including shareholders who voted against our say-on-pay proposal.

In these meetings, we sought feedback on a range of topics, including our compensation program, with a focus where applicable, on understanding the rationale for voting against our say-on-pay proposal and what actions could be taken to address concerns. Overall, our discussions were open, wide-ranging and informative, encompassing our strong performance over the past year, progress on the successful integration of Validus, updates on market outlook, executive compensation, our approach to board structure and composition, and our approach to sustainability, including climate risk and human capital management.

Below are the most common topics discussed in engagements and the Board's response or actions taken:

Board Composition and Refreshment: -

- We discussed the composition of our Board and the Board's evolution over the past several years. The Board is committed to ongoing refreshment and to adding individuals with relevant experience and backgrounds.
- This past November, Loretta. J. Mester was appointed to the Board. Dr. Mester is a recognized thought leader and a seasoned executive with nearly four decades of experience setting economic policy and is the third new director that we have added to the Board in the past three years.

Rationale for Classified Board: -

- We discussed the Board's classified structure, and the Board continues to believe that the current classified structure provides considerable value to the Company and our shareholders due to the continuity and stability that it creates. This is especially true given the complexities, volatility and highly regulated nature of our business and the industry in which we operate.
- The Board has enhanced the disclosure around its rationale for maintaining its classified structure in the "Board Structure and Engagement" section.

Limited Use of One-Time Awards:

- Shareholders, including both those who voted for and against our say-on-pay proposal, generally expressed satisfaction with the Governance and Human Capital Committee's overall approach to executive compensation, and an understanding of the rationale for granting the performance recognition award in November 2023, particularly given our long history of responsible compensation practices and responsiveness to shareholder concerns. Those shareholders who voted against our say-on-pay proposal shared that the primary reason for doing so was the principle around the use of a one-time award.
- In response, the Governance and Human Capital Committee affirmed that it does not intend to make any additional one-time awards absent exceptional circumstances.

Enhancements to Disclosure on Management-Related Performance Goals: -

- Shareholders requested greater insight into the key objectives that comprise the management-related performance goals in the performance recognition award made to Mr. O'Donnell in November 2023.
- We have provided additional context and disclosure in this proxy statement around the progress made on those key objectives, including succession planning and talent development. See "Responding to Our Say-on-Pay Vote-Enhancements to Disclosure on Management-Related Performance Goals" for additional information.

Simplification of Annual Incentive Bonus Design: -

- Over the past several years, including in the 2024 off-season, shareholder discussions have covered the performance metrics used for our annual incentive bonus.
- In 2024, the Governance and Human Capital Committee modified the metrics and weightings for the annual incentive bonus to better reflect our strategy and performance, align with market practice and shareholder feedback, and address the decreased availability of comparable peers. These changes simplify the structure of the program by eliminating relative metrics, streamlining financial metrics and increasing the weighting of financial metrics compared to strategic metrics. See "Annual Incentive Bonus Design and Mechanics—2024 Design Change" for a fulsome discussion of the changes to the annual incentive bonus design.

For more information on compensation changes made in response to shareholder feedback, please see "Shareholder Engagement."

Sustainability Highlights

Our commitment to sustainability matters has always been a central part of, and integrated with, our corporate strategy at RenaissanceRe and remains a core area of focus. Our Board recognizes the importance of investing time and resources into business practices that emphasize environmental sustainability and good corporate citizenship, and oversees internal strategies and related activities through regularly scheduled reports by management to the Board and its committees throughout the year.

Our sustainability strategy focuses on three core areas where we apply our core business strengths to make a meaningful impact on society — promoting climate resilience, closing the protection gap, and inducing positive societal change:



Promoting Climate

Resilience

Developing and sharing

our skills and expertise

to help the world better

manage climate risk

Closing the **Protection Gap**

Partnering to provide sustainable risk mitigation solutions for those who are vulnerable in society



Inducing Positive Societal Change

Shaping a positive environment for our people and communities



For additional information on our sustainability and human capital management activities, see the "Sustainability" section of our website, as well as our Form 10-K.

For more than 30 years, we have been a leader in understanding and modeling the impact of climate-related events. We believe that the frequency and severity of natural catastrophes have increased due to human-driven climate change and are focused on preventing and mitigating its impact on society.

Promoting Climate Resilience

Climate Leadership

- · 25+ years of leadership by our dedicated team of scientists in researching and modeling climaterelated risks
- · Leveraging industry-leading climate data and expertise and integrating it holistically into our enterprise-wide risk management process and catastrophe models
- · Long-standing member of ClimateWise, an organization that promotes a systematic response to climate change across the financial system, with our Chief Executive Officer, Mr. O'Donnell serving as the Chair of the ClimateWise Insurance Advisory Council since 2022

Responsible Investing

- Elimination of direct investments in companies with (i) an MSCI CCC rating, (ii) more than 10% of revenues from thermal coal mining, or (iii) high carbon intensity (as measured by MSCI)
- Formal Responsible Investing Policy
- · Approximately 72% reduction in carbon intensity of our corporate credit and equity portfolios between December 2020 and December 2024

Environmental Footprint

- Dedicated internal Global Green Group responsible for consolidating environmental data and advancing our operational sustainability strategy
- Tracking and offsetting of our estimated operational carbon emissions

We have a long track record of leadership in applying our risk expertise and leveraging our partnerships to increase the economic resiliency of vulnerable communities. Reinsurance plays an important role in helping communities recover after a natural disaster, and we have made significant commitments to reduce the protection gap and mitigate the impact of natural disasters on populations and economies in the developing world. We have a dedicated global team focused on public sector partnership activities to support our continued work in this space.

Closing the Protection Gap

Resiliency and Risk Mitigation Leadership

- · Leveraging our partnerships to increase the economic resiliency of vulnerable communities
- · Formal strategy and dedicated global team for our public sector partnership activities
- Significant commitments to reduce the protection gap and mitigate the impact of natural disasters
- · Signatory of the UN Principles for Sustainable Insurance

Industry Expertise at Local and Global Levels

- Long-standing role in the Insurance Development Forum to increase global risk understanding
- Active member of the Sustainable Markets Initiative Insurance Task Force to drive progress towards a resilient and sustainable future
- · Founding member of Lloyd's Disaster Risk Facility to address underinsurance, including an active role in supporting parametric protection gap products

Our employees are our most valuable asset, and we are committed to maintaining a culture that supports every one of them in their personal and professional journey. We share a passion for solving our customers' biggest challenges through a collaborative and entrepreneurial culture that empowers employees and rewards creative thinking.

Inducing Positive Societal Change

Investing in Our People

- · Conducted employee engagement survey in 2023, and leveraged insights to improve employee satisfaction and engagement
- · Investment in our employees' professional development and personal growth through skillsbased training, technical development and stretch assignments
- · Encouragement of open dialogue with employees and regular "pulse" checks to measure satisfaction and engagement

Supporting Our Communities

- Signatory of the UN Global Compact
- · Long-standing dedication to community engagement and charitable giving through employee matching and corporate grants
- · Global CSR strategy with a locally led philosophy so that our employees can impact where they live

Corporate Governance

PROPOSAL 1

Election of One Class II and Four Class III Director Nominees Named in this Proxy Statement



The Board unanimously recommends that shareholders vote FOR the election of Dr. Mester, Mr. Klehm, Dr. Rahmani, Ms. Sanders and Ms. Trudell.

Election of Directors

Our Amended and Restated Bye-laws (our "Bye-laws") provide that the number of directors shall be determined by our Board and shall be between eight and eleven members. Currently, that number has been fixed by the Board at eleven. The Board consists of three classes, with directors of one class elected each year for terms extending to the annual general meeting of shareholders held in the third year following their election.

The terms of our Class III directors will expire at the Annual Meeting. The Board, upon the recommendation of the Governance and Human Capital Committee, has nominated Mr. Klehm, Dr. Rahmani, Ms. Sanders and Ms. Trudell for election as Class III directors. If elected at the Annual Meeting, these Class III director nominees will serve until the expiration of their terms in 2028, or until their earlier resignation or removal.

Mr. Klehm, Dr. Rahmani, Ms. Sanders and Ms. Trudell were each last elected to the Board at our 2022 Annual General Meeting of Shareholders.

The Board, upon the recommendation of the Governance and Human Capital Committee, has nominated Loretta J. Mester for election as a Class II director. Dr. Mester was appointed by the Board in November 2024 to fill the vacancy created by the retirement of Mr. Gray. If elected at the Annual Meeting, Dr. Mester will serve until the expiration of the term of the Class II directors in 2027, or until her earlier resignation or removal.

Dr. Mester was identified as a potential director candidate by a former independent director of the Company through their professional networks. The Governance and Human Capital Committee then undertook a comprehensive evaluation process described below in the section "Selection and Nomination of Directors" and determined that she possessed a combination of qualifications and experience that will contribute to the Board's oversight duties, and was qualified under the Board's criteria.

We have no reason to believe that any of the nominees will be unable or unwilling to serve if elected. However, if a nominee becomes unable or unwilling to accept a nomination or election, the Board may select a substitute nominee and the common shares represented by proxies may be voted for such nominee unless shareholders indicate otherwise.

Majority Vote Requirement

Each director nominee who receives a majority of the votes cast at the Annual Meeting will be elected as a director. However, if a nominee fails to receive a majority of the votes cast at the Annual Meeting, such nominee will tender an irrevocable resignation that will be effective upon the Board's acceptance of such resignation, as codified in our Corporate Governance Guidelines. Upon the submission of the resignation, the Governance and Human Capital Committee will promptly consider the resignation and make a recommendation to the Board, and the Board will consider any relevant factors in deciding whether to accept or reject the director's resignation.

Skills and Experience of Our Nominees and Continuing Directors

Each nominee has extensive business experience, education and personal skills that qualify him or her to serve as an effective Board member. The specific experience and qualifications of the nominees are set forth below. We encourage you to read the biographies of our nominees and continuing directors, as well as the discussion of our Board's composition.

Alignment of Director and Director Nominee Skills and Strategy

RenaissanceRe is a global provider of reinsurance and insurance. Our mission is to match desirable risk with efficient capital to achieve our vision of being the best underwriter. We believe that this will allow us to produce superior returns for our shareholders over the long term, and to enable our purpose of protecting communities and enabling prosperity. Our strategy focuses on operating as an integrated system of three competitive advantages: superior risk selection, superior customer relationships and superior capital management.

Our Governance and Human Capital Committee has determined that each of our directors and director nominees possess the appropriate skills and experiences individually to effectively oversee our business strategy on a collective basis. As detailed in each director and director nominees' biography below, our Board collectively leverages its strength in the following areas:

















Actuarial

Corporate Governance

Data Analytics / **Digital**







International

Investments / Asset Management

Macroeconomic **Policy**



















Public Company CEO

(Re)Insurance **Operations**

Risk / Compliance / Regulation

Strategic Transactions

Sustainability Talent/Human Capital

Technology / Cybersecurity

Underwriting

Director Nominees

Class II Director (whose term, if elected, expires in 2027)



Age: 66

Director Since: 2024

Committees: Investment and Risk Management

Other Public Company **Boards**

None

Investment Company Boards

· The Haverford Trust Company

Loretta J. Mester

INDEPENDENT

Background and Qualifications

Loretta J. Mester served as the President and Chief Executive Officer of the Federal Reserve Bank of Cleveland from 2014 until her retirement in 2024. Prior to joining the Federal Reserve Bank of Cleveland, she served at the Federal Reserve Bank of Philadelphia in a variety of roles, including executive vice president and director of research. Dr. Mester has been an adjunct professor of finance at the Wharton School of the University of Pennsylvania since 2001, and currently serves as a trustee of the Cleveland Clinic, a director of the Council for Economic Education, a trustee of the Musical Arts Association (Cleveland Orchestra), a founding director of the Financial Intermediation Research Society, a member of the senior council of the Central Bank Research Association, a member of the advisory board of the Financial Intermediation Network of European Studies, and as a member of the Visa Economic Institute Advisory Council. Dr. Mester is currently a member of the Board of Directors of The Haverford Trust Company, an SEC registered investment advisor. Over the course of her career, Dr. Mester participated in the formulation of U.S. monetary policy, engaged in the supervision and regulation of commercial banks, and oversaw an organization that conducted economic research, promoted community development and provided payment services to the U.S. Treasury.

Class III Directors (whose terms, if elected, expire in 2028)



Age: 66

Director Since: 2006

Committees: Governance and Human Capital

(Chair)

Other Public Company **Boards**

None

Henry Klehm III

INDEPENDENT

Background and Qualifications

Mr. Klehm has been a partner at the law firm Jones Day since 2008 and has been the Practice Leader of the firm's Securities Litigation and SEC Enforcement Practice since January 2017. From 2002 to 2007, Mr. Klehm served as Global Head of Compliance for Deutsche Bank, AG. Prior to joining Deutsche Bank, AG, Mr. Klehm served as Chief Regulatory Officer and Deputy General Counsel at Prudential Financial from 1999 to 2002. Prior to joining Prudential Financial, Mr. Klehm served in various positions with the U.S. Securities and Exchange Commission (the "Commission" or the "SEC"), including as Senior Associate Director of the Northeast Regional Office. Mr. Klehm has extensive experience counseling boards, corporations and financial institutions on a range of matters including related to risk, compliance, regulation and corporate governance.



Age: 67

Director Since: 2017

Committees: Audit

Other Public Company **Boards**

· London Stock Exchange Group, plc (2017 to present)

Valerie Rahmani

INDEPENDENT

Background and Qualifications

Dr. Rahmani has more than 30 years of experience in the technology industry, including more than 25 years at IBM, where she served in roles of increasing seniority across multiple global business segments from 1981 to 2009, most recently as General Manager of Internet Security Systems. Subsequent to her tenure at IBM, Dr. Rahmani was Chief Executive Officer at Damballa, Inc., a privately held Internet security software company, from 2009 to 2012. From 2017 to 2019, she served as the part-time head of the Innovation Panel at Standard Life Aberdeen plc, a UK-based FTSE 100 global investment company. She has served on the Board of the London Stock Exchange Group, plc since 2017, and currently serves as a member of the Nomination Committee, Remuneration Committee and Risk Committee. Previously, Dr. Rahmani served as a member of the boards of directors of Elliot Opportunity II Corp. from 2021 to 2023, Computer Task Group, Incorporated from 2015 to 2023, and Aberdeen Asset Management PLC from 2015 to 2017. Dr. Rahmani has significant experience as an executive and serving on public company boards of directors, as well as expertise and knowledge related to technology, technical risk management, and digital transformation.



Age: 58

Director Since: 2016

Committees: Audit (Chair)

Other Public Company **Boards**

- Alliant Energy Corporation (2005 to present)
- First Business Financial Services, Inc. (2016 to 2024)

Carol P. Sanders

INDEPENDENT

Background and Qualifications

Ms. Sanders has served as the President of Carol P. Sanders Consulting, LLC, providing consulting services to the insurance and technology industries, since June 2015. From June 2013 until June 2015, she served as Executive Vice President, Chief Financial Officer and Treasurer of Sentry Insurance Company. Previously she served as the Executive Vice President and Chief Operating Officer of Jewelers Mutual Insurance Company from November 2012 until June 2013, where she also served as Senior Vice President, Chief Financial Officer and Treasurer from May 2011 until November 2012 and as Chief Financial Officer and Treasurer from 2004 until May 2011, after holding a series of positions of increasing responsibility in finance, accounting, treasury and tax. Ms. Sanders is currently a member of the board of directors of Alliant Energy Corporation, a public utility holding company, where she serves as the Lead Independent Director, Chair of the Nominating and Governance Committee, and as a member of the Audit Committee and the Executive Committee, and a member of the board of directors and Chair of the Risk Committee of GuideOne Insurance Group, a mutual insurance company. Ms. Sanders previously served on the board of directors of First Business Financial Services, Inc., a registered bank holding company from 2016 until December 2024. She brings significant experience related to strategic leadership, finance and audit, human capital management and risk management to the Board.



Age: 71

Director Since: 2019

Committees: Governance and Human Capital

Other Public Company **Boards**

· Canadian Tire Corporation (2019 to present)

Cynthia Trudell

INDEPENDENT

Background and Qualifications

Ms. Trudell has served as the sole principal of Trudell Human Capital Consulting, LLC since 2017. From 2011 until her retirement in September 2017, Ms. Trudell served as Executive Vice President and Chief Human Resources Officer of PepsiCo, Inc. ("PepsiCo"). From 2007 through 2011, she served as Senior Vice President and Chief Personnel Officer of PepsiCo. Prior to her tenure at PepsiCo, Ms. Trudell held a number of executive operating and general management positions with General Motors Corporation from 1981 to 2001, and Brunswick Corporation from 2001 to 2006, including chairwoman and president of Saturn Corporation, president of IBC Vehicles and president of Sea Ray Group. Since 2019, Ms. Trudell has served on the board of Canadian Tire Corporation, a Canadian retail company publicly traded on the Toronto Stock Exchange, where she is Chair of the Compensation Committee and a member of the Governance Committee. From 2013 to 2019, she served as a member of the Defense Business Board, which provides business advice to the U.S. Department of Defense. Previously, Ms. Trudell served as a member of the boards of directors of ISS A/S from 2015 to 2023. The Pepsi Bottling Group, Inc. from 2008 to 2010, Canadian Imperial Bank of Commerce from 2005 to 2008, and PepsiCo, Inc. from 2000 to 2007. Ms. Trudell brings significant experience related to human capital management, executive leadership and strategy, and global operations to the Board.

Continuing Directors

The members of the Board whose terms do not expire at the Annual Meeting and who are not standing for election at this year's Annual Meeting are set forth below.

Class I Directors (whose terms expire in 2026)



Age: 70

Director Since: 2008

Committees: Governance and Human Capital

Other Public **Company Boards**

None

David C. Bushnell

INDEPENDENT

Background and Qualifications

Mr. Bushnell has served as the principal of Bushnell Consulting, a financial services consulting firm, since 2008. Mr. Bushnell retired from Citigroup Inc. in 2007, after 22 years of service. Mr. Bushnell served as the Senior Risk Officer of Citigroup from 2003 through 2007 and retired as Chief Administrative Officer in 2007. Following his retirement from Citigroup, Mr. Bushnell served as a consultant to Citigroup until December 31, 2008. Previously, Mr. Bushnell worked for Salomon Smith Barney Inc. (later acquired by Citigroup) and its predecessors in a variety of positions, including as a managing director and Chief Risk Officer. In addition to his board service on Cordia Bancorp Inc. ("Cordia"), a public bank holding company, from 2011 to 2016, Mr. Bushnell served as Chief Risk Officer of Cordia and its wholly owned subsidiary, Bank of Virginia, from 2011 until Cordia was acquired in September 2016. Mr. Bushnell brings significant experience related to risk management, operations, investments and asset management to the Board.



Age: 61

Director Since: 2008

Committees: Standing

Other Public Company **Boards**

None

James L. Gibbons

INDEPENDENT NON-EXECUTIVE CHAIR OF THE BOARD

Background and Qualifications

Mr. Gibbons, a Bermudian citizen, is Executive Chairman of Harbour International Trust Company Limited and the Treasurer, a Director and member of the Executive Committee of Edmund Gibbons Limited ("EGL"). Mr. Gibbons also serves as a Director and member of the Risk Committee of Clarien Bank Limited ("Clarien"), an international financial company. He was also Non-Executive President of Bermuda Air Conditioning Limited ("BACL") through March 2019 and currently serves as a Director of BACL. Mr. Gibbons served as Chair of Capital G Bank Limited from 1999 to 2013 and as President and Chief Executive Officer of Capital G Limited from 1999 to 2010, prior to the change of name to Clarien from Capital G in 2014. He also serves as an Honorary Trustee of the Bermuda Underwater Exploration Institute, Mr. Gibbons has substantial expertise related to executive management, and financial and audit skills, as well as the Bermuda business and regulatory environment.



Age: 65

Director Since: 2022

Committees: Audit

Other Public Company **Boards**

None

Shyam Gidumal

INDEPENDENT

Background and Qualifications

From February 2020 to November 2021, Mr. Gidumal served as the President and Chief Operating Officer of WeWork Inc. From March 2011 to June 2019, Mr. Gidumal served as a Principal at Ernst & Young Global Limited, where he led the Consumer Products and Retail segment. Over his career he has held several executive roles, including at Worldcom (Asia), Acterna, Armstrong Furniture, and The Boston Consulting Group. Mr. Gidumal has been a Member of the Board of Directors of the National Multiple Sclerosis Society since 2014. Mr. Gidumal has over 35 years of experience in operational leadership, digital transformation, and strategy development as a senior executive, board member, private equity investor and advisor.



Age: 63

Director Since: 2023

Committees: Investment and Risk Management,

Standing

Other Public Company **Boards**

None

Torsten Jeworrek

INDEPENDENT

Background and Qualifications

From 2003 until his retirement in 2022, Dr. Jeworrek served as a Member of the Board of Management and the CEO Reinsurance of Munich Reinsurance AG ("Munich Re"). As CEO Reinsurance, Dr. Jeworrek was directly responsible for Reinsurance Strategy, Data and Analytics, IT, Group Innovation, Internet of Things, Corporate Underwriting and Geo & Climate Risks Research. Dr. Jeworrek joined Munich Re in 1990 as an underwriter, and served in a variety of roles, including Head of Department for Financial Reinsurance from 1999 to 2001 and Head of P&C for Netherlands, Nordic countries, UK and Ireland from 2001 to 2003. Dr. Jeworrek has been a member of the Executive Board of the National Academy of Science and Technology since 2023. Dr. Jeworrek brings significant experience related to underwriting and risk management, data analytics and actuarial knowledge to the Board.

Class II Directors (whose terms expire in 2027)



Age: 68

Director Since: 2017

Committees: Investment and Risk Management (Chair)

Other Public Company Boards

· Citigroup Inc. (2013 to present)

Duncan P. Hennes

INDEPENDENT

Background and Qualifications

Mr. Hennes has served as the Co-Founder and Managing Member of Atrevida Partners, LLC ("Atrevida") since 2007. Prior to co-founding Atrevida, he served as Co-Founder and Partner of Promontory Financial Group from 1999 to 2006. Prior to that, Mr. Hennes served in a number of senior executive positions at Bankers Trust Corporation, including Executive Vice President in charge of Trading, Sales and Derivatives, and as the Chairman of the Board of Oversight Partners I, the consortium that took control of Long Term Capital Management, from 1987 to 1998. From 1998 to 1999 he was the Chief Executive Officer at Soros Fund Management, LLC. Mr. Hennes is currently a member of the Board of Directors of Citigroup Inc. ("Citigroup"), where he serves as the Chair of the Risk Management Committee and the Compensation, Performance Management and Culture Committee, and as a member of the Audit Committee and the Executive Committee, and is also a member of the Board of Directors of Citibank, N.A., Citigroup's primary subsidiary. Mr. Hennes is an experienced financial services professional who has significant expertise in the areas of financial services, risk management and regulatory and compliance.



Age: 58

Director Since: 2013

Committees: Standing

(Chair)

Other Public Company **Boards**

None

Kevin J. O'Donnell

CHIEF EXECUTIVE OFFICER

Background and Qualifications

Mr. O'Donnell has served as our Chief Executive Officer since July 2013 and as our President since November 2012. Mr. O'Donnell has served in a number of roles since joining the Company in 1996, including Global Chief Underwriting Officer, Executive Vice President, Senior Vice President, Vice President and Assistant Vice President. Mr. O'Donnell has also served as the Chair of ClimateWise since 2022, and as a member of the U.S. Department of the Treasury Federal Advisory Committee on Insurance since 2023. He served as the Chair of the Global Reinsurance Forum from 2018 to 2020 and as the Chair of the Association of Bermuda Insurers and Reinsurers in 2017 and 2018. Through his roles at RenaissanceRe, Mr. O'Donnell has significant experience as a public company chief executive officer and has extensive knowledge of the Company's operations, regulatory interaction, human capital management, strategy, and values and culture.

Board Composition and Effectiveness

We believe the Board benefits from taking a holistic approach to its composition and refreshment. Our Board values a mix of new directors, who bring fresh perspectives, and longer-serving directors, who bring continuity and breadth of experience with our business, strategies and risk management processes. Our Board has developed comprehensive and ongoing assessment and succession planning processes and regularly reviews the biographical backgrounds and skills of its current members and potential nominees in connection with its ongoing evaluation of Board composition and refreshment.

Achieving Board Effectiveness

- · Rigorous director nominee evaluation and selection criteria
- · Commitment to source diverse Board candidates
- · Annual Board self-evaluation and assessment of individual directors
- · Comprehensive director orientation and ongoing education programs

- · Added three new directors
- Enhanced Board skill sets relating to sustainability, human resources and cybersecurity
- Continued alignment with long-term strategy

Selection and Nomination of Directors

Director Nomination Process

The Governance and Human Capital Committee is responsible for identifying and recommending qualified candidates for nomination to the Board.

Assess Board Composition

- · Governance and Human Capital Committee regularly assesses appropriate Board size and composition
- · Needs are determined based on current and evolving strategies, potential vacancies and competencies, skills and experiences of the Board as a whole

Identify and Source Candidates

- The Board is committed to expanding the pool from which it selects qualified director candidates, and is focused on seeking candidates based on a comprehensive analysis of the skills, qualifications, experience and attributes that are determined to best serve the Board and the interests of stockholders.
- · Candidate recommendations may come from current or former Board members, management, search firms, shareholders or other sources
- · Utilization of non-traditional methods to identify a diverse pool of candidates from which new director nominees may be selected

Select Director Nominees

- The Governance and Human Capital Committee reviews candidates to ensure fit with the needs and collegiality of the Board
- · Aim to find a diverse combination of qualities and experience that will complement and contribute to the competencies of the Board as a whole
- · Interviews by the Governance and Human Capital Committee members, Non-Executive Chair and other members of the Board are conducted before the full Board votes to nominate

Assessment of Board Composition

The Board conducts a comprehensive analysis of the skills, qualifications, experience and attributes that are determined to best serve the Board and the interests of stockholders. When identifying and considering potential director nominees and evaluating the current composition of our Board, the Governance and Human Capital Committee focuses on:

- the composition and competencies of our Board as a whole,
- · how the traits possessed by individual directors and director nominees complement one another,
- the ability of the current and proposed members to operate collegially and effectively, and
- the intersection of these factors with our current strategy, operational plans and oversight requirements.

The Board also considers outside commitments of directors, including service on other boards and board committees, in assessing their ability to serve on the Board and committees of the Board.

Director Qualifications

As discussed in our Corporate Governance Guidelines, we do not set specific criteria for directors, but believe that candidates should show evidence of leadership in their particular field and have broad experience and the ability to exercise sound business judgment. In selecting directors, the Board generally seeks a combination of qualities and experience that will contribute to the exercise of the duties of the Board, including active or former chief executive or senior officers of major complex businesses, leading academics and entrepreneurs. The factors considered by the Governance and Human Capital Committee when evaluating individual director nominees include:



The Governance and Human Capital Committee has the discretion to weigh these, and other, factors as it deems appropriate. The relative importance of these factors may vary from candidate to candidate, depending on our evolving circumstances, and no particular criterion is necessarily applicable to all prospective nominees.

Our Board believes that the backgrounds and qualifications of the directors and director nominees, both individually and considered as a group, should provide a diverse range of viewpoints, backgrounds, skills, experiences, expertise, and abilities that will allow the Board to fulfill its responsibilities, taking into account our evolving strategic direction and needs. The Governance and Human Capital Committee evaluates and discusses these factors at both the Board and committee levels when carrying out its director selection, recruitment and nomination obligations and also when assessing the performance of current directors. This assessment is undertaken at least annually.

The Governance and Human Capital Committee may use search firms to identify potential candidates to stand for election to the Board. Our Corporate Governance Guidelines formalize our commitment to source Board candidates that have a range of viewpoints, backgrounds, skills, experiences and expertise, and other diverse characteristics.

Annual Board Assessment and Evaluation

The Board recognizes that a robust and constructive evaluation process is an essential part of good corporate governance and Board effectiveness. Pursuant to its charter, the Governance and Human Capital Committee has responsibility for oversight of the Board's annual overall effectiveness reviews, review of individual director performance and similar matters. In 2024, we performed both internal and independent third-party board assessment processes.

Multi-Faceted Evaluation Process

Individual Interviews
by Board Chair

At the direction of the Governance and Human Capital Committee, our Non-Executive Chair of the Board facilitates the annual assessment of the effectiveness of the Board and each principal committee of the Board. The Non-Executive Chair of the Board conducts individual interviews with Board members and management, facilitating reviews of individual director effectiveness, as well as of the Board as a whole.

Periodic Use of **Independent Third Parties**

From time to time, the Board engages independent third parties to review the Board's practices and procedures and assess its effectiveness.

Committee Self-**Evaluations**

Each principal committee of the Board performs a comprehensive annual self-assessment as part of the Board's overall governance effectiveness review and assessment.

Board Chair Assessment

The Chair of the Governance and Human Capital Committee, along with the Board members, reviews the performance of the Non-Executive Chair of the Board.

Incorporation of Feedback

Results are compiled and discussed by the Board and each committee, and changes in practices, Board composition and procedures are recommended by the Governance and Human Capital Committee as necessary.

Director Orientation and Continuing Education

Our Governance and Human Capital Committee oversees the orientation process for new directors. Each new director and new member of a Board committee participates in a comprehensive orientation program run by management. The orientation includes presentations by senior management to familiarize the new director with our strategic plan, significant accounting and risk management factors unique to our business, compliance programs, Code of Ethics and other relevant topics.

We encourage our directors to participate in continuing education programs and reimburse them for reasonable expenses associated with third-party training programs relating to our business, industry or the discharge of Board duties. We also provide ongoing education programs on topics relevant to RenaissanceRe and our industry as part of regular Board and committee meetings, and directors are invited and encouraged to visit our offices to meet with management.

Director and Director Nominee Independence

The Governance and Human Capital Committee has reviewed the independence of each of our current directors and director nominees and affirmatively determined that each of Drs. Rahmani, Jeworrek and Mester, Mses. Sanders and Trudell and Messrs. Bushnell, Gibbons, Gidumal, Hennes and Klehm are independent. Mr. O'Donnell is not independent because of his employment as our President and Chief Executive Officer.

The New York Stock Exchange (the "NYSE") listing standards require that a majority of our directors be independent. For a director to be considered independent, the Board must determine that the director does not have any direct or indirect material relationship with us either directly or as a partner, shareholder or officer of an organization that has a relationship with us. Our Corporate Governance Guidelines provide that a majority of our directors will meet the NYSE's listing standards regarding independence criteria and set forth additional parameters that the Board uses to determine director independence, which we believe are more stringent than the independence requirements in the NYSE listing standards. In addition, the Board considers all relevant facts and circumstances known or reported to it in making independence determinations.

In particular, when making its independence determinations, the Governance and Human Capital Committee considered the following relationships and determined that none of the directors or director nominees involved had a material relationship with us as a result of these relationships. Mr. Hennes serves as a director of Citigroup. We have current and historical financial relationships with Citigroup and its subsidiaries and affiliates, including Citigroup acting in manager roles in several of our securities offerings over the last few years and being a party to letter of credit facilities with us. Ms. Sanders serves as a director of GuideOne Insurance. From time to time, we have entered into reinsurance contracts with GuideOne, all in the ordinary course of business on terms available to similarly situated parties. Mr. Gibbons is the Treasurer and a director of EGL, the parent company of a number of varied businesses in Bermuda, including Coralisle Group Ltd. ("Coralisle"), and a director of BACL. We have entered into reinsurance contracts with Coralisle which are described under "Certain Relationships and Related Transactions" below. In addition, we have other immaterial business relationships with a variety of the other businesses owned by EGL and BACL, relating primarily to local services and procurement in Bermuda, for which we paid these entities a total of approximately \$171,461 in 2024. Mr. Gibbons is not directly involved in the management of Coralisle or any of the other businesses owned by EGL or BACL with which we do business, and all of the transactions were entered into in the ordinary course of business on terms available to similarly situated parties. Furthermore, the EGL and BACL entities did not make payments to, or receive payments from, us in an amount which, in any of the last three fiscal years, exceeded the greater of \$1 million or 2% of EGL's or BACL's consolidated gross revenues.

Shareholder Nomination Process

Candidates recommended by shareholders for nomination to the Board will be considered and evaluated by the Governance and Human Capital Committee using the same process and criteria that we use to evaluate other candidates, assuming the proper procedures for shareholder nominations are followed. The Governance and Human Capital Committee will consider nominees to the Board recommended by no fewer than 20 shareholders holding in the aggregate not less than 10% of the outstanding paid-up share capital of RenaissanceRe. Any shareholder recommendation must be sent to our Corporate Secretary not less than 60 days prior to the scheduled date of the annual general meeting of shareholders and must set forth for each nominee: (i) the name, age, business address and residence address of the nominee; (ii) the principal occupation or employment of the nominee; (iii) the class or series and number of shares of capital stock of RenaissanceRe that are owned beneficially or of record by the nominee; and (iv) any other information relating to the nominee that would be required to be disclosed in a proxy statement or other filing required to be made in connection with solicitations of proxies for election of directors pursuant to Section 14 of the U.S. Securities Exchange Act of 1934, as amended (the "Exchange Act") and the rules and regulations promulgated thereunder. The written notice must also include the following information with regard to the shareholders giving the notice:

- · the name and record address of such shareholders;
- · the class or series and number of shares of capital stock of RenaissanceRe that are owned beneficially or of record by such shareholders;
- a description of all arrangements or understandings between such shareholders and each proposed nominee and any other person (including his or her name and address) pursuant to which the nomination(s) are to be made by such shareholders;
- · a representation that such shareholder intends to appear in person or by proxy at the annual general meeting of shareholders to nominate the persons named in its notice; and
- any other information relating to such shareholder that would be required to be disclosed in a proxy statement or other filing.

Such notice must be accompanied by a written consent of each proposed nominee to be named as a nominee and to serve as a director if elected. The Governance and Human Capital Committee may refuse to acknowledge the nomination of any person not made in compliance with the foregoing procedure.

The Board's Role and Key Responsibilities

Strategic Oversight

Our Board believes that long-range strategic issues should be discussed and reviewed at regular Board meetings. Our Corporate Governance Guidelines provide that the Board review and critique our strategic plan at least annually, with guarterly reviews of performance in comparison to the financial plan. Senior management and the full Board engage in long-term strategy discussions at least annually, and the Board and committees regularly receive updates from business function leaders on our performance against our tactical plans.

Our strategic plan drives the Board's goal setting in many areas. For example, the goals of each Board committee are tied to the achievement of the strategic plan and the Governance and Human Capital Committee determines and measures executive compensation against the achievement of strategic goals and objectives.

Risk Oversight

We consider enterprise-wide risk management to be a key strategic objective and believe that our enterprise-wide risk management processes and practices help to identify potential events that may affect us; quantify, evaluate and manage the risks to which we are exposed; and provide reasonable assurance regarding the achievement of corporate objectives. For each identified and measured risk, we have identified (i) a day-to-day owner and management response, (ii) a process for monitoring and reporting on the risk, (iii) a senior management committee, and (iv) Board and/or committee oversight. We believe that this risk management process, along with our culture and focus on enterprise-wide risk management, ensures effective risk oversight by our Board.

Risk Management Process

BOARD

- The Board is responsible for overseeing enterprise-wide risk management and is actively involved in the monitoring of risks that could affect us.
- · The members of the Board have direct access to, and receive regular reports from, the senior executives and other officers responsible for identifying and monitoring our risks, and coordinating enterprise-wide risk management, including our Group Chief Risk Officer, Chief Portfolio Officer, Group Chief Underwriting Officer, Chief Financial Officer and Group General Counsel, each of whom reports directly to our Chief Executive Officer, as well as other senior personnel such as our Chief Investment Officer, Chief Compliance Officer, Chief Accounting Officer, Global Corporate Controller and Head of Internal Audit. The Board also receives regular reports from the Operational Risk and Resilience Committee, which includes members of senior management, compliance professionals and others and oversees policies and procedures relating to accounting, financial reporting, internal controls, legal and regulatory matters, and complex transactions, among other matters.
- The Board delegates certain of its risk management responsibilities to its committees as set forth in the committee charters and described under "Committees of the Board" below, with key risks set forth below.
- The Non-Executive Chair of the Board participates in meetings of each committee from time to time on an ex officio basis and monitors the identification of risks or other matters that might require cross-committee coordination and collaboration or the attention of the full Board.

COMMITTEES

- · Each committee regularly receives and discusses materials from the other committees, and we believe this allows the directors to be aware of the various risks across the Company.
- · Each committee performs a comprehensive annual self-assessment as part of the Board's overall governance effectiveness review and assessment, which reflects the committees' evaluation of our corporate risk management practices and, if applicable, the identification of potential new oversight needs in light of changes in our strategy, operations or business environment.
- Each committee considers the self-assessment and identified new oversight needs when conducting their annual charter reviews and recommending changes to the charters.

Key Risks Overseen

Audit Committee

- · Financial statements integrity and reporting
- · Cybersecurity and business continuity
- Legal, regulatory and compliance
- Tax compliance
- · Financial risk management

Governance and **Human Capital**

- · Executive and employee compensation
- · Succession planning (executive and director)
- DEI, talent development, CSR and similar ESG matters
- Governance structure and processes
- Shareholder concerns

Investment and Risk Management Committee

- Enterprise-wide risk management framework
- Investment strategies and risk limits
- Key financial risk or exposures (including climate risk)
- Insurance risk
- Capital and liquidity requirements

MANAGEMENT

- · At least annually, our Group Chief Risk Officer presents a comprehensive risk management overview to the Board to demonstrate management coverage and Board oversight of significant identified risks. This overview outlines our procedures for the identification and measurement of, response to, and monitoring and reporting of risk.
- · Management representatives from our risk, legal, regulatory, compliance, human resources, treasury, finance, investments, reserving, information security, accounting and internal audit functions:
 - · Regularly report to the Board and each committee at quarterly scheduled sessions, including at least annually to the Governance and Human Capital Committee regarding any potential risks of our compensation policies and practices; and
 - Separately meet with, and are interviewed by, our committees in executive sessions.

Board Oversight of Sustainability

We have an integrated approach to sustainability governance, with cross-collaboration among our Board committees and management. Our Board and its committees are actively engaged in the oversight of sustainability initiatives and our management provides regular reports on progress and developments.

The Governance and Human Capital Committee, pursuant to its charter, is charged with overseeing, monitoring and reviewing our sustainability policies, programs and practices. This oversight includes health and safety, DEI and related matters. Our dedicated sustainability team reports to the Governance and Human Capital Committee regularly, and to the full Board at least annually, on our sustainability initiatives and progress on implementation of our sustainability strategy. In addition, the Governance and Human Capital Committee is actively engaged in the oversight of our employees, work environment, DEI initiatives and compensation practices, and receives regular updates from management on progress and developments, and our executive management team and Governance and Human Capital Committee receive regular reports on progress against our annual human resources tactical plans.

The consideration of the impacts of climate change is integral to our enterprise-wide risk management process. Certain aspects of sustainability are monitored by the full Board or other committees. For example, the Investment and Risk Management Committee is charged with overseeing key financial risks, such as the financial risk of climate change. We have been progressively integrating the consideration of the financial risk of climate change into our governance frameworks, risk management processes and business strategies over the past several years.

Cross-Committee Risk and Strategy Oversight Collaboration

At their quarterly meetings, each committee reviews and discusses its current and future agendas in the context of our strategic plan and any new Company, industry or market information and identifies matters that should be discussed with other committees or the full Board. In addition, each principal committee reports to the full Board at each quarterly Board meeting. Our Audit, Governance and Human Capital, and Investment and Risk Management Committees coordinate their oversight of our financial and operating risks and routinely collaborate to address specific matters requiring coordination and crosscommittee oversight. We believe that these collaborative efforts sustain high levels of enterprise-wide risk management and facilitate sound corporate governance.

Executive Succession Planning

We believe that executive succession planning and leadership development are critical to our long-term success and are key to ensuring effective risk oversight and execution of our strategy. Our succession planning programs are designed to ensure that the Board has appropriate oversight. On behalf of the Board, our Governance and Human Capital Committee collaborates with our Chief Executive Officer in the development and monitoring of our programs for long-term executive succession, generally on a quarterly basis. Our Board, in coordination with the Governance and Human Capital Committee, also maintains an emergency succession plan, which is intended to enable us to respond quickly to unexpected vacancies to maintain the continuity of our business operations and minimize disruptions.

The Governance and Human Capital Committee dedicates at least one meeting each calendar year to an in-depth review of talent development plans, including development plans for internal succession candidates and identification of potential external succession candidates. Updates to the executive succession plan are made as necessary.

To further support the succession planning process, the Governance and Human Capital Committee is regularly presented with information on the Company's employee population, ranging from the results of engagement surveys to detailed succession plans for senior or critical roles. Together, the Chief Executive Officer, the Chief Human Resources Officer and the management governance committee identify individuals who they believe have demonstrated potential to grow into senior executive positions and review these individuals with the Governance and Human Capital Committee. The careers of these individuals are monitored to ensure that over time they have appropriate exposure both to the Board and to our business. These individuals interact with our Board in various ways, including through participation in Board meetings and other Boardrelated activities and meetings with individual directors. The Governance and Human Capital Committee regularly briefs the full Board on these matters and has overseen recent changes to our leadership structure in accordance with our succession planning processes.

Board Structure and Processes

Our Commitment to Effective Corporate Governance

Our Board and management have a strong commitment to effective corporate governance. We believe we have a comprehensive corporate governance framework which takes into account applicable regulatory requirements and best practices. The key components of this framework are set forth in the following documents:

- · our Bye-laws;
- · our Corporate Governance Guidelines;
- · our Code of Ethics;
- · our Audit Committee Charter;
- · our Governance and Human Capital Committee Charter; and
- · our Investment and Risk Management Committee Charter.

The Board regularly reviews corporate governance developments and modifies our Corporate Governance Guidelines, Code of Ethics, committee charters and key Board practices when it believes modifications are warranted. A copy of each of these documents is published on our website at www.renre.com under "Investors—Corporate Governance," except our Bye-laws, which are filed with the SEC and can be found on the SEC website at www.sec.gov. Each of these documents is available in print to any shareholder upon request.

Governance Highlights

- In November 2024, we streamlined our Board committee structure by combining multiple special purpose committees into one Standing Committee with authority to approve certain strategic transactions, securities offerings and transition matters.
- In November 2024, we appointed Loretta J. Mester to the Board, our third new director in the last three years, illustrating our commitment to board refreshment and thoughtful Board composition as the Company evolves.
- In November 2023, we updated our Audit Committee Charter to formalize the Audit Committee's responsibility for oversight of risks related to cybersecurity.

Code of Ethics

Our Code of Ethics applies to all of our directors and employees, including our principal executive officer, principal financial officer and principal accounting officer, and all of our employees performing financial or accounting functions. Our Code of Ethics is available without charge on our website, www.renre.com, under "Investors—Corporate Governance." We will also provide a printed copy of our Code of Ethics to any shareholder upon request. We intend to disclose any amendments to our Code of Ethics by posting them on our website. Any waivers of our Code of Ethics applicable to our directors, principal executive officer, principal financial officer, principal accounting officer, controller and other executive officers who perform similar functions will be disclosed by filing a Current Report on Form 8-K with the SEC.

Insider Trading Policy

We have adopted an insider trading policy that outlines the procedures which employees, officers, directors, independent contractors and consultants of the Company must follow to ensure compliance with U.S. rules related to disclosure and insider trading. In addition, our insider trading policy provides that the Company will not trade in RenaissanceRe securities in violation of applicable securities laws or stock exchange listing standards. A copy of the Company's insider trading policy has been filed as Exhibit 19.1 to our Annual Report on Form 10-K for the year ended December 31, 2024.

Board Structure and Engagement

Our Board regularly evaluates its structure to ensure that it is best serving the interests of the Company and our shareholders. The Governance and Human Capital Committee is responsible for overseeing overall Board effectiveness, and regularly discusses the suitability of the Board's structure for the Company at its meetings. The Board currently maintains a classified board structure led by an independent, Non-Executive Chair, similar to certain of our peers in the industry. The Board has determined that its current classified structure remains appropriate and provides considerable value due to the continuity and stability that it creates by staggering Board member terms and preventing significant board turnover in a single year. The Board believes that a classified board structure is beneficial to retaining a focus on value creation for shareholders over the long-term, rather than the short-term. This is particularly important given the complexities of the business and unique market cycles and earnings volatility in the industry in which we operate. Our Board believes that its structure does not hinder our ability to recruit highly-qualified directors, diminish director accountability or limit investor dialogue. We regularly engage with shareholders on this matter, share relevant feedback with the entire Board, and have continued to evolve our governance, compensation and sustainability practices in response to this feedback over the past several years.

Pursuant to our Corporate Governance Guidelines, the Chair of the Board may be an officer/director or an outside director and may or may not be the Chief Executive Officer, at the option of the Board. The Board believes it should be free to make these determinations depending on what it believes is best for the Company and our shareholders in light of all the circumstances. At this time, the Board has determined that it is appropriate to separate the roles of Chair and Chief Executive Officer and to have a Non-Executive Chair of the Board. The Board believes that having an independent director serve as Non-Executive Chair of the Board is in the best interests of the Company and our shareholders at this time and that this structure currently assists the independent directors in the oversight of the Company and facilitates participation of the independent directors in setting agendas and establishing priorities and procedures for the work of the Board.

Role of the Non-Executive Chair of the Board

Currently, Mr. Gibbons serves as the Non-Executive Chair of the Board. In addition to chairing each meeting of the Board, the Non-Executive Chair of the Board has significant responsibilities, including: (i) having the authority to call meetings of the Board; (ii) setting the agendas for Board meetings and executive sessions to ensure that Board members receive the information necessary to fulfill the Board's primary responsibilities; (iii) chairing executive sessions of the independent directors; (iv) briefing the Chief Executive Officer on issues that arise in the executive sessions, as appropriate; (v) facilitating discussion among the independent directors on key issues and concerns that arise outside of Board meetings and serving as a non-exclusive conduit to communicate views, concerns and issues of the independent directors to the Chief Executive Officer; (vi) interviewing candidates for directorship; (vii) facilitating the assessment of the Board's effectiveness, at the direction of the Governance and Human Capital Committee; and (viii) together or in coordination with the Chief Executive Officer, representing the organization in external interactions with shareholders, employees and other stakeholders.

The Non-Executive Chair of the Board typically does not serve as a member of the Board's three principal committees (the Audit Committee, the Governance and Human Capital Committee, and the Investment and Risk Management Committee), but rather attends such meetings and other functions of the committees on an ex officio basis as warranted by the facts and circumstances. The Non-Executive Chair of the Board serves as a member of the Standing Committee, which meets on an asneeded basis.

Meetings and Attendance

Our Board held the following meetings of the Board and committees during 2024:

	Board	Audit Committee	Corporate Governance and Human Capital Management Committee	Investment and Risk	Offerings
Meetings	4	4	4	4	1

Each of our directors attended 75% or more of the meetings of the Board and committees of the Board on which they served during 2024 (during the periods that they served). For more information on our committees, please see below.

While we do not have a formal policy with regard to our directors' attendance at annual general meetings of shareholders, generally it is the practice of our Board to attend such meetings. All of our directors attended our 2024 Annual Meeting, which was held on May 13, 2024 in Bermuda.

Executive Sessions

Separate executive sessions of our non-management directors are held in conjunction with each regular guarterly Board meeting. The Non-Executive Chair of the Board presides at these executive sessions of the Board. The principal committees of the Board also conduct regular executive sessions, which are chaired by the respective chairs of the committees.

Communicating with the Board

Any shareholder or other party may communicate directly with the Board, any committee of the Board, any member of the board or our non-management directors as a group by writing to the intended recipient in the care of the Corporate Secretary. Shareholders can send communications through our website at www.renre.com by clicking on "email" under "About Us— Offices & Contacts—General Contacts—Legal or Corporate Information" or by mail to: RenaissanceRe Holdings Ltd., P.O. Box HM 2527, Hamilton HMGX, Bermuda, Attn: Corporate Secretary. If properly addressed, communications will be forwarded to the intended recipient unopened.

The Audit Committee, on behalf of itself and our other non-management directors, has established procedures to enable employees or other parties who may have a concern about our conduct or policies to communicate that concern. Our employees are encouraged and expected to report any conduct which they believe in good faith to be an actual or apparent violation of our Code of Ethics. In addition, as required by the Sarbanes-Oxley Act of 2002, the Audit Committee has established procedures for receiving, retaining and treating complaints regarding accounting, internal accounting controls or auditing matters, as well as for confidential submission by Company employees of concerns regarding questionable accounting or auditing matters, among other things. These communications may be anonymous, and may be submitted in writing, e-mailed or reported by phone through various internal and external mechanisms as provided on the Company's internal website. Additional procedures by which internal communications may be made are provided to each employee. Our Code of Ethics prohibits any employee or director from retaliating or taking any adverse action against anyone for raising or helping to resolve an integrity concern.

Committees of the Board

The Board maintains three principal standing committees: the Audit Committee, the Governance and Human Capital Committee, and the Investment and Risk Management Committee. The primary responsibilities of these committees are summarized below and more fully described in their charters. These committees may delegate any of their responsibilities to a subcommittee composed of one or more members of the committee. In addition, the Board maintains one standing, special purpose committee, the Standing Committee. The responsibilities of these committees are summarized below.

The Board has determined that each member of the Audit Committee and the Governance and Human Capital Committee meets the applicable independence standards of the Commission and the NYSE. The Board has also determined that each member of the Audit Committee is financially literate and has accounting or related financial management expertise as required by NYSE rules and is an "audit committee financial expert" under the Commission's rules, in each case, given his or her experience as set forth in his or her biography above.

Audit Committee

Members:

Carol P. Sanders (Chair) Shyam Gidumal Valerie Rahmani

The Audit Committee's key responsibilities include oversight of:

- · Our accounting and financial reporting process, as well as the integrity, quality and accuracy of our financial statements, including internal controls;
- · Our operational risk assessment and risk management process, in coordination with the Investment and Risk Management Committee, which has primary responsibility for oversight of financial risk management;
- · Our compliance with legal and regulatory requirements, including review of our Code of Ethics and internal compliance program;
- · Our information security and cybersecurity programs and risks;
- · Our use of non-GAAP measures and metrics, including environmental, social and governance metrics;
- · Our independent auditor's appointment, compensation, qualifications, independence and performance; and
- · The performance of our internal audit function.

Corporate Governance and Human Capital Management Committee

Members:

Henry Klehm III (Chair)

David Bushnell Cynthia Trudell

The Corporate Governance and Human Capital Management Committee's key responsibilities include:

Compensation-Related

- · Determining compensation of our Chief Executive Officer and directors, and reviewing and approving other executive officers' compensation after considering the Chief Executive Officer's recommendations;
- · Overseeing incentive and equity-based compensation plans, including granting and setting the terms of awards;
- Evaluating the performance of our executive officers;
- · Reviewing and recommending policies, practices and procedures concerning compensation strategy and other human resources-related matters, including DEI and talent development;
- · Reviewing and advising on executive succession planning; and
- · Reviewing, analyzing and overseeing the mitigation of risks associated with our compensation programs.

Corporate Governance-Related

- · Overseeing and supervising the director nomination process, including identifying and evaluating prospective Board candidates;
- · Reviewing and monitoring the performance and composition of the Board and its committees;
- · Overseeing the new director orientation process and director continuing education policies;
- Developing and evaluating our corporate governance practices and procedures, including compliance with legal and regulatory requirements;
- Overseeing and reviewing related-party transactions (as defined in SEC Regulation S-K, Item 404) for potential conflicts of interest;
- · Overseeing, monitoring and reviewing our policies, programs and practices related to ESG matters, including sustainability, health and safety and DEI matters; and
- · Reviewing any properly submitted shareholder proposals.

Governance and Human Capital Committee Advisors

The Governance and Human Capital Committee has the authority to select, retain and dismiss compensation consultants, financial and other advisors and independent legal counsel as it deems necessary in accordance with the procedures set forth in the charter and considering independence and potential conflicts of interest. For a discussion regarding the Governance and Human Capital Committee's independent compensation consultant, please see "Compensation Discussion and Analysis— Independent Compensation Consultant."

In addition, our Governance and Human Capital Committee reviews our compensation programs for consistency with our risk management practices and to assist us in structuring our programs in a manner that aligns our executives and employees with the long-term interests of shareholders in light of the market cycles and earnings volatility that characterize our industry. For a discussion regarding our compensation policies and practices as they relate to our risk management see "Compensation and Risk Management" below.

Compensation Committee Interlocks and Insider Participation

Mr. Bushnell, Mr. Klehm and Ms. Trudell served on the Governance and Human Capital Committee during the 2024 fiscal year. No member of the Governance and Human Capital Committee during the 2024 fiscal year was an officer or employee of the Company during the 2024 fiscal year or was formerly an officer of the Company, or had any relationship requiring disclosure by the Company as a transaction with a related person under Item 404 of Regulation S-K ("Regulation S-K") of the U.S. Securities Act of 1933, as amended (the "Securities Act"). No executive officer of the Company served on any board of directors or compensation committee of any other company for which any of our directors served as an executive officer at any time during the 2024 fiscal year.

Investment and Risk Management Committee

Members:

Duncan P. Hennes (Chair)

Torsten Jeworrek Loretta J. Mester

The Investment and Risk Management Committee's key responsibilities include:

- · Overseeing our investment strategies, performance and risk management;
- Reviewing management procedures to develop investment strategies and risk limits and monitoring adherence to those guidelines;
- Reviewing and monitoring investment manager and investment portfolio performance;
- · Assisting the Board with assessing our financial risk management, in coordination with the Audit Committee, which has primary responsibility for oversight of operational risk management; and
- Overseeing the processes used to manage key financial risks, including risks related to liquidity, solvency margins, capital management and leverage, third-party credit risk, foreign exchange exposure, financial risk of climate change and insurance risks.

Special Purpose Committee

Standing Committee

In 2024, we streamlined our Board committee structure by combining multiple special purpose committees into one Standing Committee, which currently consists of Dr. Jeworrek, Mr. Gibbons and Mr. O'Donnell (Chair). Previously, the Transaction Committee had the authority to consider and approve, on behalf of the full Board, certain strategic investments and other transactions and the Offerings Committee had the authority to consider and approve, on behalf of the full Board, offerings pursuant to our shelf registration program. In May 2024, in conjunction with revising aspects of succession planning, the Board created the Standing Committee, and authorized it to act with the full authority of the Board in connection with certain events. In November 2024, the Board combined the Transaction, Offerings and Standing Committees into one committee and designated it the Standing Committee, with all of the authority previously granted to each of the three committees in addition to any additional authorizations that may be granted to the Standing Committee by the Board in the future.

Certain Relationships and Related Transactions

We have adopted a written policy with respect to the review, approval and ratification of transactions with related persons. The policy covers, among other things, transactions between us and any of our executive officers, directors, nominees for director, any of their immediate family members or any other related persons as defined in Item 404 of Regulation S-K. Each transaction covered by this policy is reviewed by the Governance and Human Capital Committee to determine whether the transaction is in the best interests of the Company and our shareholders. Pursuant to the policy, our Governance and Human Capital Committee also conducts a reasonable prior review and oversight of all related-party transactions required to be disclosed pursuant to Item 404 of Regulation S-K for potential conflicts of interest, including to determine whether any such transaction is inconsistent with the interests of the Company and our shareholders. The transactions described below include certain transactions we have entered into with parties that are, or could be deemed to be, related to us.

Relationship with BlackRock, Inc.

BlackRock, Inc. ("BlackRock") reported a beneficial ownership interest of more than 5% of our common shares as of December 31, 2023 and we believe continues to beneficially own more than 5% of our common shares outstanding. Affiliates of BlackRock provide investment management, risk analytics, investment accounting, fund accounting and administrative services to us. During 2024, we incurred \$9.8 million in fees relating to these services and we expect to incur slightly higher fees in 2025 due to additional assets under management. These fees were at then-prevailing market rates determined pursuant to arm's-length negotiations between us and such affiliates.

Relationship with Coralisle Group Ltd.

Mr. Gibbons is the Treasurer of EGL, the parent company of Coralisle. We entered into reinsurance contracts with Coralisle pursuant to which we received premiums of approximately \$121,856 from Coralisle in 2024, and paid \$Nil in claims to Coralisle in 2024. In his position at EGL, Mr. Gibbons is not directly involved in the management of Coralisle, and all of these transactions with Coralisle were entered into in the ordinary course of business on terms available to similarly situated parties.

Use of Company Aircraft

Pursuant to their employment agreements, members of our management governance committee, which consists of Messrs. O'Donnell, Qutub, Curtis and Marra, and Ms. Bender, are permitted business use and a limited amount of Company-funded personal use (with a value up to the aggregate incremental cost to us of \$85,000 each) of our fractional interest program with NetJets Aviation Inc. ("NetJets"). Since 2020, in light of concerns for safety and continuing commercial travel limitations in Bermuda, the Governance and Human Capital Committee adopted a policy allowing our management governance committee members additional Company-funded personal use of our NetJets program. The aggregate incremental cost to us of any personal use for named executive officers is included in the 2024 Summary Compensation Table below. Our executive officers pay imputed income tax on the value of these benefits and are not entitled to tax gross-ups on any perquisites. In addition, Messrs. O'Donnell, Curtis and Qutub have each entered into an aircraft use agreement with us which allows them to use our fractional interest program with NetJets for additional travel beyond that which is provided for in their employment arrangements, provided that they pay for such use in advance of any trip at the fully loaded variable rate (which rate represents our aggregate incremental cost of such use within the meaning of Regulation S-K and the rules and other guidance of the Commission). They must maintain a deposit with us from which we are authorized to withdraw funds in order to satisfy any amounts owed under the agreement. The form of aircraft use agreement was approved by the Governance and Human Capital Committee. None of our executive officers had any additional personal use of the aircraft interest for travel during 2024 for which they were required to reimburse us. For additional information regarding our executive officers' use of our corporate aircraft, see "Other Benefits and Perquisites" below.

Housing Arrangements with Executive Officers

As discussed under "Other Benefits and Perquisites" below, we provide housing allowances to certain of our named executive officers, as well as to other executive officers and employees. The amount of the housing allowance is included in the 2024 Summary Compensation Table for each named executive officer (see "All Other Compensation Table" below). Our executive officers pay imputed income tax on the value of these benefits and are not entitled to tax gross-ups on any perquisites. In 2021, one of our subsidiaries acquired a property in Bermuda previously subject to a long-term lease and subsequently leased this property to Mr. O'Donnell for his Bermuda residence at market rates, consistent with his historical housing benefits.

Charitable Donations

RenaissanceRe provides support to various charitable organizations in Bermuda and other communities in which we operate, including organizations that support insurance industry education and training, crime prevention, substance abuse prevention, affordable housing and educational assistance. As part of our efforts, we match donations made by our employees to appropriately registered charities up to certain maximum amounts and make direct charitable contributions. Certain of our executive officers and directors, director nominees, and spouses of certain of these persons, serve and have served as directors, officers or trustees of some of these organizations. We did not contribute more than \$120,000 to any one charity in 2024 for which any of our executive officers and directors, director nominees and spouses of certain of these persons served as a director, officer or trustee.

Director Compensation

2024 Director Compensation Table

The following table sets forth information concerning compensation paid to each director who served on the Board during 2024, other than Mr. O'Donnell, who is not separately compensated for his service on our Board and whose compensation as our President and Chief Executive Officer is set forth under "2024 Summary Compensation Table" below:

Name	Fees Earned or Paid in Cash ⁽¹⁾ (\$)	Stock Awards ⁽²⁾ (\$)	Total (\$)
David C. Bushnell	125,000	164,832	289,832
James L. Gibbons	190,000	314,924	504,924
Shyam Gidumal	125,000	164,832	289,832
Brian G. J. Gray	160,000	164,832	324,832
Duncan P. Hennes	125,000	164,832	289,832
Torsten Jeworrek	125,000	164,832	289,832
Henry Klehm III	160,000	164,832	324,832
Loretta J. Mester	62,500	164,795	227,295
Valerie Rahmani	125,000	164,832	289,832
Carol P. Sanders	160,000	164,832	324,832
Cynthia Trudell	125,000	164,832	289,832

- (1) Amounts shown reflect the annual retainer and annual committee chair retainers, described below, with the retainer paid to Dr. Mester pro-rated for her service on the Board during 2024.
- The amounts in this column represent the aggregate grant date fair value of time-vested restricted shares granted to our non-employee directors in 2024, computed in accordance with Financial Accounting Standards Board ("FASB") Accounting Standards Codification ("ASC") Topic 718, excluding the effect of estimated forfeitures. The assumptions made in the valuation of stock awards are discussed in Note 17. (Stock Incentive Compensation and Employee Benefit Plans) of our 2024 Form 10-K. These values do not represent the actual value the recipient will or has received from the award. On March 1, 2024, each of Messrs. Bushnell, Gidumal, Gray, Hennes and Klehm, Drs. Jeworrek and Rahmani, and Mses. Sanders and Trudell, were awarded 738 restricted shares, and Mr. Gibbons was awarded 1,410 restricted shares. On November 6, 2024, Dr. Mester was awarded 593 restricted shares. All of the restricted shares awarded to our nonemployee directors in 2024 are scheduled to vest in three substantially equal annual installments beginning on March 1, 2025, subject to the director's continued service through the applicable vesting date. The aggregate number of restricted shares outstanding as of December 31, 2024 for each non-employee director who served on the Board during 2024 was as follows: Mr. Gibbons: 3,076 restricted shares; Messrs. Bushnell, Hennes and Klehm and Mses. Sanders and Trudell, and Dr. Rahmani: 1,599 restricted shares each; Mr. Gidumal: 1,591 restricted shares; Dr. Jeworrek: 1,260 restricted shares; Dr. Mester: 593 restricted shares and Mr. Gray: 0 restricted shares. In connection with Mr. Gray's retirement from the Board on November 6, 2024, the vesting of all of his outstanding restricted shares accelerated in accordance with the terms of his award agreements.

Director Compensation Program

The Governance and Human Capital Committee reviews director compensation annually. While the Governance and Human Capital Committee does not target specific director pay levels against market data, with the assistance of Mercer (U.S.) Inc. ("Mercer"), its independent compensation consultant, the Governance and Human Capital Committee analyzes the competitiveness of our director compensation using market data for non-employee directors of the same group of peer companies used to evaluate executive compensation (see "The Market for Talent" below). The Governance and Human Capital Committee reviews both the structure and amount of non-employee director compensation paid at these peer companies. In addition, since the talent market for directors is broader than the market for executives, the Governance and Human Capital Committee also reviews director compensation among companies in the S&P 500 indices. The Governance and Human Capital Committee did not make any changes to non-executive director compensation in connection with its annual 2024 review.

Annual Cash Retainers. During 2024, each of our non-employee directors other than the Non-Executive Chair of the Board received an annual cash retainer of \$125,000. Our Non-Executive Chair of the Board received an annual cash retainer of \$190,000. In addition, the Chairs of our Audit Committee, Governance and Human Capital Committee, and Investment and Risk Management Committee each received a committee chair cash retainer of \$35,000. These amounts were consistent with the amounts paid in 2023. If a non-employee director joins the Board after the start of the fiscal year, the director will be paid a prorated retainer based on the number of regularly scheduled Board meetings anticipated to be attended as director, subject to a minimum of 50% of the annual retainer fee.

We reimburse all directors for expenses incurred in connection with service on the Board, including reimbursement of expenses incurred in connection with attending educational seminars. The Non-Executive Chair of the Board is reimbursed for expenses incurred in connection with attending certain industry events and functions. Generally, spousal travel on our corporate aircraft in connection with a business-related trip of a director is permitted, with spousal travel added to the director's reported U.S. federal income, as applicable, based on the standard industry fare level valuation method. There is no incremental cost to us of providing this benefit and we do not reimburse the directors for the additional tax associated with this benefit.

Equity Awards. Our Governance and Human Capital Committee weighs directors' compensation heavily in equity-based incentive awards to further align their interests with the long-term interests of our shareholders. During 2024, each nonemployee director other than the Non-Executive Chair of the Board received a grant of restricted shares valued at approximately \$165,000, and the Non-Executive Chair of the Board received a grant of restricted shares valued at approximately \$315,000. The values of these grants were consistent with the 2023 grants. Restricted shares granted to our non-employee directors generally vest in equal annual installments over three years. These restricted shares generally accelerate and vest on a director's separation from service on the Board unless a director is requested to depart the Board for cause, in which case such restricted shares are forfeited. Dividends are paid currently on time-vested restricted shares. Nonemployee directors who start mid-year receive a full-value annual restricted stock grant. The date of grant for such awards will be the director's start date, and the awards will vest on the same dates as the regular director grants.

Limitation on Non-Employee Director Compensation. Pursuant to the RenaissanceRe Holdings Ltd. 2016 Long-Term Incentive Plan, as amended (the "2016 LTI Plan"), the maximum value of any awards granted to any non-employee director in any one calendar year, taken together with any cash fees paid to such non-employee director during such calendar year, may not exceed \$1,500,000.

Director Equity Ownership Policy; No Hedging or Pledging

Pursuant to our equity ownership policy for independent directors, which is designed to further our goal of aligning the interests of our directors and shareholders, each of our independent directors is required to hold common shares (including vested and unvested restricted shares) having a value equal to five times their then-current annual cash retainer or such lesser amount as the director has been granted to date. Our independent directors generally are not permitted to sell any of the equity granted to them unless they have met their ownership requirements. As of December 31, 2024, all of our independent directors had satisfied their ownership requirements other than Dr. Jeworrek, who did not join the Company until May 9, 2023, and Dr. Mester, who did not join the Company until November 6, 2024. However, Drs. Jeworrek and Mester are in compliance with our guidelines because they are not required to purchase shares in the open market in order to satisfy their ownership requirements.

Our directors are subject to our anti-hedging, anti-pledging and other trading policies, which prohibit transactions in our securities outside of designated "window" periods (except pursuant to previously adopted and approved Rule 10b5-1 plans), hedging the market value of any of our securities, and short sales of, or margin loans on, our securities.

Executive Officers

Our executive officers provide functional oversight of our business units and have primary responsibility for setting Company policy and decision-making authority. Our executive officers, as defined in the Exchange Act, include our Chief Executive Officer, Chief Financial Officer, Chief Portfolio Officer, Group Chief Underwriting Officer, Group General Counsel, Chief Investment Officer, and Chief Accounting Officer.



President and Chief Executive Officer

Age: 58

Kevin J. O'Donnell

Mr. O'Donnell has served as our Chief Executive Officer since July 2013 and as our President since November 2012. Mr. O'Donnell has served in a number of roles since joining the Company in 1996, including Global Chief Underwriting Officer, Executive Vice President, Senior Vice President, Vice President and Assistant Vice President. Mr. O'Donnell has also served as the Chair of ClimateWise Insurance Advisory Council since 2022, and as a member of the U.S. Department of the Treasury Federal Advisory Committee on Insurance since 2023. He served as the Chair of the Global Reinsurance Forum from 2018 to 2020 and as the Chair of the Association of Bermuda Insurers and Reinsurers in 2017 and 2018.



Executive Vice President and Chief Financial Officer

Age: 63

Robert Qutub

Mr. Qutub has served as our Executive Vice President and Chief Financial Officer since August 2016. Prior to joining RenaissanceRe, Mr. Qutub served as Chief Financial Officer and Treasurer for MSCI Inc., a leading provider of portfolio construction and risk management tools and services for global investors, from July 2012 to May 2016. Prior to MSCI Inc., Mr. Qutub was with Bank of America from November 1994 to June 2012, where he held several segment Chief Financial Officer roles. He has served on the Board of Directors of USAA Federal Savings Bank since June 2014 and also served in the United States Marine Corps.



Executive Vice President and Chief Portfolio Officer

Age: 52

Ross A. Curtis

Mr. Curtis has served as our Chief Portfolio Officer since January 2023 and Executive Vice President since May 2020. Mr. Curtis has served in a number of roles since joining the Company in 1999 as a Catastrophe Reinsurance Analyst, including Group Chief Underwriting Officer from 2014 to 2022, Chief Underwriting Officer of European Operations based in London from 2010 to 2014 and Senior Vice President of Renaissance Reinsurance Ltd. in Bermuda, primarily responsible for underwriting the international and retrocessional property catastrophe portfolios and assisting in the development of our specialty reinsurance lines, from 2006 to 2010.



Executive Vice President and Group Chief **Underwriting Officer**

Age: 50

David Marra

Mr. Marra has served as our Executive Vice President and Group Chief Underwriting Officer since January 2023. Mr. Marra has served in a number of roles since joining the Company in 2008 as a Vice President, including Senior Vice President and Chief Underwriting Officer - Casualty & Specialty from 2014 to 2022, and President of Renaissance Reinsurance U.S. Inc. from 2016 to January 2023. Mr. Marra has over 25 years of insurance and reinsurance experience, including more than 15 years in the Bermuda reinsurance market in various underwriting and actuarial positions.



Executive Vice President. Group General Counsel and Corporate Secretary

Age: **58**

Shannon L. Bender

Ms. Bender has served as our Group General Counsel and Corporate Secretary since joining the Company in January 2021 and as Executive Vice President since June 2022, when she was promoted from Senior Vice President. Prior to joining RenaissanceRe, Ms. Bender served as Senior Vice President and Chief Corporate Counsel of CIT Group Inc. ("CIT"), a publicly listed financial and bank holding company. Prior to working at CIT, Ms. Bender was a Partner at Fried, Frank, Harris, Shriver & Jacobson LLP in New York.



Senior Vice President and **Chief Investment Officer**

Age: 49

Sean Brosnan

Mr. Brosnan has served as our Senior Vice President and Chief Investment Officer since April 2017. Mr. Brosnan has served in a number of roles since joining the Company in 2004, including Vice President, Managing Director of Investments from 2012 to 2017 and Chief Executive Officer of Renaissance Reinsurance of Europe Unlimited Company from 2014 to 2017. Prior to joining the Company, Mr. Brosnan worked in investment and finance positions at Irish Life Investment Managers and Bank of Ireland. Mr. Brosnan is a Chartered Certified Accountant and a CFA Charterholder.



Senior Vice President and Chief Accounting Officer

Age: 49

James C. Fraser

Mr. Fraser has served as our Senior Vice President and Chief Accounting Officer since December 2016. He joined RenaissanceRe in 2009 and served as our Vice President and Head of Internal Audit from 2011 through 2016. Prior to joining the Company, Mr. Fraser worked in finance and risk management positions at XL Capital and Deloitte. Mr. Fraser is a Chartered Professional Accountant and a Certified Internal Auditor.

Executive Compensation

PROPOSAL 2

Advisory Vote on the Compensation of Our Named **Executive Officers**



The Board unanimously recommends that shareholders vote FOR the approval of the compensation of the Company's named executive officers, as disclosed in the Compensation Discussion and Analysis, compensation tables and narrative discussion contained in this proxy statement.

Overview of Proposal

We are submitting to our shareholders an advisory vote, commonly known as a "say-on-pay" proposal, to approve the compensation of our named executive officers as disclosed in this proxy statement pursuant to Item 402 of Regulation S-K. This advisory vote gives shareholders a mechanism to convey their views about our executive compensation program and policies. This vote is not intended to address any specific item of compensation, but rather the overall compensation of our named executive officers and the philosophy, policies and practices described in this proxy statement. The following resolution will be submitted for a shareholder vote at our Annual Meeting:

"RESOLVED, that the shareholders of the Company approve, on an advisory basis, the compensation of the Company's named executive officers, as disclosed in the proxy statement for the Company's Annual General Meeting pursuant to Item 402 of Regulation S-K, including the Compensation Discussion and Analysis, compensation tables and narrative discussion."

We currently hold say-on-pay votes annually, and we expect to hold the next such vote at our 2026 Annual Meeting.

The Board urges you to review carefully the information under the heading "Executive Compensation" in this proxy statement and to vote, on an advisory basis, to approve the compensation of our named executive officers. Although your vote on executive compensation is not binding on the Board or the Company, the Board values the views of the Company's shareholders. The Board and the Governance and Human Capital Committee will review the results of the vote and take them into consideration in addressing future compensation policies and decisions.

Approval of this proposal requires the affirmative vote of a majority of the votes cast at the Annual Meeting and entitled to vote thereon.

Compensation Discussion and Analysis

Our named executive officers are:

Kevin J. O'Donnell

President and Chief **Executive Officer**

Robert Qutub

Executive Vice President and Chief Financial Officer

Ross A. Curtis

Executive Vice President and Chief Portfolio Officer

David Marra

Executive Vice President and Group Chief Underwriting Officer

Shannon L. Bender

Executive Vice President, Group General Counsel and Corporate Secretary

Executive Summary

Our Strategy and Compensation Philosophy

RenaissanceRe is a global provider of reinsurance and insurance. Our mission is to match desirable risk with efficient capital, and our vision is to be the best underwriter. We believe that this will allow us to produce superior returns for our shareholders over the long term, and enable our purpose to protect communities and enable prosperity. We seek to accomplish these goals by delivering a value proposition composed of leadership, expertise and partnership, through our operation as an integrated system of three competitive advantages: superior risk selection, superior customer relationships and superior capital management.

We have a team-based approach to leading, managing and operating the Company. Our executives develop and implement our strategy on a Company-wide basis, in addition to being responsible for their specific business units and functions. Our executive compensation program is designed to reflect this approach, rewarding executives based on overall Company performance.

Our executive compensation program is designed to:

- · support our strategy and risk management practices;
- · align the interests of our executives with the long-term interests of our shareholders;
- · encourage operational and financial consistency over the market cycles and earnings volatility that are inherent and unique to our industry; and
- · promote our team-based approach.

- · making a meaningful portion of named executive officer compensation at-risk pay through annual incentive bonuses and long-term incentive awards;
- rewarding our named executive officers based primarily on our overall performance rather than the performance of individual business units or functions; and
- · requiring our named executive officers to own a significant number of our shares and prohibiting pledging, hedging and similar transactions of our shares.

Over the last several years, we have executed on our multi-year strategy to transform our business and position RenaissanceRe to succeed in the rapidly evolving reinsurance market. On November 1, 2023, we completed the Validus acquisition, and in 2024, our Chief Executive Officer and other named executive officers were instrumental in driving the successful integration of Validus and delivering the combined Validus and RenaissanceRe portfolio, achieving the increased scale which we believe positions us among the five largest global property and casualty reinsurers.

Over the last 10 years, we have made key strategic decisions to build the capabilities and scale that we believe will allow us to generate superior returns in an evolving marketplace. We have differentiated and selectively grown our underwriting portfolio in response to market conditions and the ongoing impacts of climate change. Over time, we have successfully grown our three principal drivers of profit: underwriting income; fee income; and investment income. We believe the successful implementation of our strategy is a reflection of the experience and skill of our leadership, including our named executive officers, along with our superior underwriting expertise. With these changes and our general increase in scale, we have become a more complex organization, requiring enhanced management and Board oversight to appropriately align our enterprise risk management to maximize shareholder returns and support the long-term sustainability of the Company.

2024 Executive Compensation Highlights

To achieve the goals of our executive compensation program, the Governance and Human Capital Committee ties a significant portion of the compensation of our Chief Executive Officer and other named executive officers to the Company's short- and long-term performance. We measure success against a mix of key performance metrics, the majority of which are objectively measurable. We believe this mix of metrics aligns the interests of our executives and shareholders and rewards our Chief Executive Officer and other named executive officers for delivering strong performance on our strategic plan without incentivizing excessive risk taking.

2024 Annual Target Pay Mix

			Description	Performance Period/Metrics
		Salary	Fixed component of compensation	 Reflects expertise and scope of responsibilities in a competitive market for executive talent
Short-Term		Annual Incentive Bonus	Annual, at-risk cash incentive program designed to promote achievement of financial metrics and strategic goals and objectives against pre-defined targets that support long-term growth and operational efficiencies. See "Annual Incentive Bonus Design and Mechanics—2024 Design Changes" for updates to this component of	 One-year performance period Metrics (weighting): Adjusted Operating ROE⁽¹⁾ vs. target (50%) Ratio of actual gross premiums written to budget (20%) Board-approved strategic goals and objectives (30%)
Long-Term	At-Risk Pay	Long-Term Incentive Awards (At-risk, long-term, equity-based compensation to encourage multi- year performance and retention)	compensation. Time-Vested Restricted Shares Subject to service-based vesting Comprise 50% of annual long-term incentive awards for all named executive officers Performance Shares	Four-year vesting period (equal annual installments) Three-year performance/vesting period
Lo			 Subject to both performance-and service-based vesting Comprise 50% of annual long-term incentive awards for all named executive officers 	 Metrics (weighting): Average change in book value per common share plus change in accumulated dividends (75%) Average underwriting expense ratio rank compared to peers (25%)

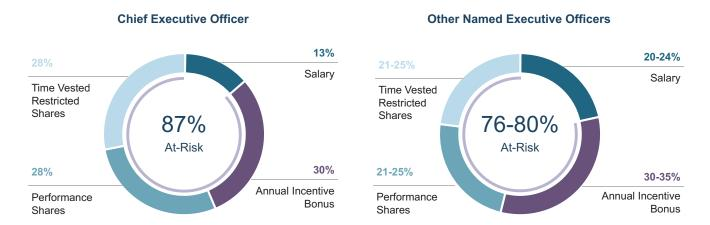
For additional information on our calculation of Adjusted Operating ROE and how the Governance and Human Capital Committee determines the target, see "Annual Incentive Bonus Design and Mechanics-Performance Metrics."

The Governance and Human Capital Committee does not mandate a specific allocation among the compensation components, but believes that a majority of total direct compensation should be at-risk and subject to the achievement of performance objectives and/or our stock price performance as well as service-based vesting criteria. Mr. O'Donnell has the highest overall percentage of performance-based and at-risk pay, followed by the other named executive officers, who report to Mr. O'Donnell and are members of our management governance committee, along with Mr. O'Donnell.

The Governance and Human Capital Committee conducted an in-depth assessment of the competitive pay environment in 2024 with input from its independent compensation consultant, Mercer, and determined that the compensation program continued to reflect the needs of the Company, with the majority of executive pay being at-risk and subject to successful execution against pre-set performance metrics. The annual target pay mixes for the named executive officers were generally consistent with the prior year, except for Mr. Marra, our Group Chief Underwriting Officer, who received a salary increase in November of 2024 to reflect the increased scale and complexity of his role after the integration of Validus, and better align him with our peers. The details of the pay mix are discussed below under "Principal Components of Our Executive Compensation Program."

In 2024, the Governance and Human Capital Committee modified the metrics and weightings for the annual incentive bonus to better reflect our strategy and performance, align with market practice and shareholder feedback, and address the decreased availability of comparable peers. These changes simplify the structure of the program by eliminating relative metrics, streamlining financial metrics and increasing the weighting of financial metrics compared to strategic metrics. See "Annual Incentive Bonus Design and Mechanics—2024 Design."

The annual target pay mix for our Chief Executive Officer and each of our other named executive officers for 2024 was:



^{*}Due to rounding, percentages may not total precisely.

Link Between Pay and Performance for 2024

When reviewing the performance and considering the compensation of our named executive officers, the Governance and Human Capital Committee considers our strategic, operational and financial performance over both the short and long term. The Governance and Human Capital Committee evaluates and sets performance goals that are designed to be rigorous, with the goals set at the time of grant for all performance-based compensation.

In 2024, we benefited from strong execution of our consistent long-term strategy. We believe that completing the Validus integration further accelerated our strategy at a critical juncture in the reinsurance cycle. As discussed in more detail below under "Annual Incentive Bonus Design and Mechanics—2024 Design Changes," for 2024, the Governance and Human Capital Management Committee streamlined and adjusted the weighting of the performance metrics applicable to our annual incentive bonus to better reflect our strategy and performance, align with market practice and shareholder feedback, and address the decreased availability of comparable peers. We saw strong performance against our strategic plan, exceeded our target Adjusted Operating ROE and met our gross premiums written target for the year. As a result, our 2024 annual incentive bonuses paid out at 176% of target.

For metrics applicable to our 2022 performance share awards, we achieved above-target performance on both metrics – average change in book value per common share plus change in accumulated dividends over the three-year performance cycle and three-year average underwriting expense ratio rank compared to peers. As a result, our performance shares for the 2022 to 2024 performance period paid out at 180% of target.

The graphic below provides supplemental disclosure regarding the performance metrics under our incentive programs and the achievement levels against those metrics and should not be viewed as a substitute for the disclosure included in "Pay Versus Performance."

nus	Financial Performance Metrics	Adjusted Operating ROE ⁽¹⁾ Gross Premiums Written	28.8% (Target of 10.44%) \$11.7B (100.6% of Budget)	
Annual Incentive Bonus	Strong Strategic Plan Performance	 Consistent commitment to our strategy as a Strong performance across Three Drivers of Continued to deliver on our value proposition expertise and partnership Completed integration of Validus Successful delivery of the combined Renais: Introduced new underwriting leadership role scale Prudent capital management in volatile envir Enhanced share repurchase program Continued to enhance operations to execute Effective succession planning and talent ma 	Profit n composed of leadership, sanceRe and Validus portfolio s to support our increased ronment	Annual Incentive Bonus 176% of Target
Performance Shares	Three-Yea Share plus	ar Average Change in Book Value per Common s Change in Accumulated Dividends ⁽²⁾	27.4% (Target of 7.0%)	Performance Shares
Perform		ar Average Underwriting Expense Ratio Rank If to Peers ⁽²⁾	31.0% (5th Best in Peer Group)	of Target

- (1) For additional information on our calculation of Adjusted Operating ROE and how the Governance and Human Capital Committee determines the target, see "Annual Incentive Bonus Design and Mechanics—Performance Metrics."
- The calculation of these metrics is described in more detail in "2024 Performance Share Metrics" below.

Executive Compensation Best Practices

We remain committed to continually reviewing and improving our executive compensation program to reflect the views of our shareholders and implement commonly-viewed best practices. Some highlights of the best practices we have implemented in our executive compensation program include the following:



- ✓ Tie Pay to Performance, with a Goal-Setting Process Aligned to Shareholder Returns
- ✓ Robust Share Ownership Guidelines
- ✓ Clawback Policy for Incentive Compensation
- ✓ Minimum Vesting Periods for Equity Awards
- ✓ Independent Compensation Consultant
- ✓ Active Shareholder Engagement
- ✓ Maximum Payout Cap for Long-Term Incentives and Annual Incentive Bonus
- ✓ Double-Trigger Severance and Vesting in the Event of a Change in Control
- ✓ Fixed Share Reserve for Equity Awards



- **✗ No Tax Gross-ups** for Excise Taxes or Perquisites
- **✗ No** Special Retirement Arrangements for Executive Officers
- ✗ No Option or Stock Appreciation Rights Repricing
- X No Hedging, Pledging or Unapproved Trading Plans
- X No Dividends or Dividend Equivalents Paid on **Unvested Performance Shares**
- ✗ No Vesting of Performance Shares if Threshold **Performance Not Met**

Shareholder Engagement

We recognize the value of engaging in a dialogue with our shareholders to solicit their views and input. Our ongoing engagement includes interactions led by our investor relations team with many of our largest shareholders, and regular participation by members of our executive leadership in investor conferences. Members of senior management also engage with investors in meetings that are primarily focused on corporate governance, executive compensation, and sustainability topics, some of which are led by an independent director. Our Board appreciates the insights gained in these discussions and receives a summary of shareholder engagement, including shareholder feedback, at each quarterly Board meeting. The Governance and Human Capital Committee is also provided with a detailed summary of direct shareholder communications at each quarterly committee meeting.

Since our 2024 Annual Meeting, we reached out to a broad group of our shareholders

We engaged with shareholders representing approximately 68% of shares outstanding.

We engaged with shareholders in multiple ways



One-on-one meetings



Quarterly financial results conference calls



Annual Letter to Shareholders



Regular participation in industry conferences



Press releases and our investor website

We discussed a number of topics with shareholders

- Purpose and long-term strategy
- Financial performance and Three Drivers of Profit
- Capital management framework
- Integration of Validus
- Executive compensation, including program design and shareholders' rationale for advisory say-on-pay votes
- Board composition and refreshment
- Sustainability strategy
- Human capital and culture

Responding to Our Say-on-Pay Vote

We acknowledge the 72% support on say-on-pay at our 2024 Annual Meeting was below our traditionally high level of support, which averaged 95% over the previous four years. At the direction of our Board, we undertook a comprehensive effort to ensure that we understood the rationale of those shareholders who voted for and against say-on-pay and proactively addressed feedback in advance of our 2025 Annual Meeting.



In the months following our 2024 Annual Meeting, we reached out to a broad group of our shareholders, inclusive of those who voted both for, and against, our say-on-pay proposal and engaged with shareholders representing 68% of our outstanding shares. As part of this process, we offered a meeting or spoke with all of our top-10 shareholders, and spoke with all of those that voted against our say-on-pay proposal. Overall, our discussions were open, wide-ranging and informative, encompassing our strong performance over the past year, progress on the successful integration of Validus, updates on market outlook, executive compensation, our approach to board structure and composition, and our approach to sustainability, including climate risk and human capital management.

Below is a summary of the actions taken by the Governance and Human Capital Committee to align our compensation practices with our strategy and respond to shareholder feedback on the three most common compensation-related topics raised in those discussions.

Performance Recognition Awards and Use of One-Time Awards

Shareholders, including those who voted both for and against our say-on-pay proposal, generally expressed satisfaction with the Governance and Human Capital Committee's approach to executive compensation. In recent engagement discussions, as well as in meetings which occurred in the weeks leading up to our 2024 Annual Meeting, those shareholders who voted against our say-on-pay proposal shared that the primary reason for not supporting the proposal was due to the one-time nature of the performance recognition awards made in November 2023 in connection with our acquisition of Validus, rather than a reflection of other concerns regarding the overall compensation program. Some shareholders asked whether the Governance and Human Capital Committee intended to grant additional awards outside of the compensation program to our senior leaders.

As originally disclosed in our 2024 proxy statement, we conveyed that the performance recognition awards were granted to appropriately recognize the efforts of our Chief Executive Officer in closing the Validus acquisition and incentivize and retain our senior leadership team to maximize the value of the transaction over the following years. Shareholders generally understood the Governance and Human Capital Committee's rationale and expressed support for the strong progress we had made to integrate Validus and the Company's exceptional performance since the acquisition. We reiterated that the Governance and Human Capital Committee considers the transformational acquisition of Validus to be an extraordinary circumstance, and as noted above, the Governance and Human Capital Committee does not intend to make any additional one-time awards absent exceptional circumstances.

Enhancements to Disclosure on Management-Related Performance Goals

While shareholders generally expressed an understanding for the Governance and Human Capital Committee's rationale for granting the performance recognition awards, a number of investors sought clarity on the structure of the Chief Executive Officer's award, including its differentiation from the performance-based incentives used in the annual performance share awards, as well as the specific metrics tied to the management-related performance objectives for Mr. O'Donnell. We addressed certain of these topics in our 2024 proxy statement, including the rationale for the award structure, the intentional choice of metrics, time horizon, rigor and how the performance recognition award metrics differed from those in our annual performance share awards.

As previously disclosed, vesting of a portion of the Chief Executive Officer's performance recognition award is tied to the Board's evaluation of Mr. O'Donnell's successful execution of key management-related performance objectives. These include: maximizing the potential value that the Validus acquisition brings to shareholders through successful integration; leading the Company as we bring together two businesses and accelerate our long-term strategy; and developing talent, including new Validus employees and long-term succession planning. Over the course of 2024, substantial progress was made related to certain of these key management-related performance objectives. This included: the full integration of Validus' people, processes and systems into RenaissanceRe which enabled us to successfully deliver the combined RenaissanceRe and Validus portfolio; enhancing our organizational succession planning and talent development; introducing new underwriting leadership roles to support our increased scale; and progressing projects related to data insights and to enable us to continue to enhance our operations to execute at scale. Following the conclusion of the performance period, we will provide additional disclosure in our annual proxy statement regarding the performance objectives and the achievement levels.

Simplification of Annual Incentive Bonus Design

We also regularly discuss the structure and performance metrics used for our annual incentive bonus plan in shareholder meetings. Most shareholders expressed that they were pleased with how the annual incentive bonus aligns executives' interests with their long-term interests and the strong link between pay and performance. Shareholders expressed interest in better understanding the rationale for the choice of metrics and target setting in the annual incentive bonus plan.

The Governance and Human Capital Committee continuously evaluates our annual incentive bonus design, taking into account market practices, shareholder feedback and alignment with our corporate strategy. In February 2024, the Governance and Human Capital Committee modified the metrics and weightings for the annual incentive bonus to better reflect our strategy and performance, align with market practice and shareholder feedback, and address the decreased availability of comparable peers. These changes simplify the structure of the program by eliminating relative metrics, streamlining financial metrics and increasing the weighting of financial metrics compared to strategic metrics. See "Annual Incentive Bonus" below for additional disclosure.

The Governance and Human Capital Committee greatly appreciates the feedback received during these meetings and believes that the affirmation regarding the use of one-time awards, enhancements to disclosure and programmatic changes discussed above continue to align executive compensation with long-term shareholder value creation and are responsive to feedback from our shareholders. The Governance and Human Capital Committee remains confident that the current executive compensation design reflects the best interests of the Company and its shareholders and looks forward to continued dialogue on these topics in the years ahead.

Executive Compensation Determination Process

In order to design an executive compensation program that aligns the interests of our executives with the long-term interests of our shareholders, our Governance and Human Capital Committee leads a rigorous and continuous process evaluating our executive compensation program throughout the year.

Assess	 Feedback on compensation program from shareholder outreach, as well as through annual say-on-pay vote Market data with Mercer to determine competitiveness Alignment of performance measures with our overall strategy Ability of our incentive plan to attract, motivate and retain highly talented executive officers Annual risk review of our compensation structure, elements and incentives, including perquisites and personal benefits Makeup of peer group
Establish	 Performance metrics for short- and long-term awards Specific targets, thresholds and maximums for each performance metric Relevant compensation and performance share peer groups Performance goals for our Chief Executive Officer Salary and target annual incentive bonus levels for our named executive officers
Monitor	 Regular discussions with management and Mercer Executive sessions during regular quarterly Board meetings to review progress against financial and strategic goals
Approve	 Performance metric results for short- and long-term awards Achievement of strategic objectives for annual incentive bonuses Perquisites and personal benefits Final total compensation for our Chief Executive Officer and each named executive officer

Roles and Responsibilities

Governance and Human Capital Committee

Our Governance and Human Capital Committee establishes and oversees our executive compensation philosophy and has primary responsibility for overseeing executive compensation policies and programs.

- Determines all aspects of our Chief Executive Officer's compensation
- Approves compensation for all other named executive officers, after considering the Chief Executive Officer's recommendations
- · Meets at least quarterly, and meetings may include other members of the Board, members of management and thirdparty advisors
- · Conducts an executive session at each meeting with no members of management present
- · Only committee members may vote on committee matters
- · The Governance and Human Capital Committee's responsibilities with respect to compensation are set forth in its charter, and are described in more detail above under "Corporate Governance and Human Capital Management Committee"

Independent Compensation Consultant

The Governance and Human Capital Committee has retained Mercer as its independent compensation consultant to provide market intelligence on compensation trends, views and recommendations with respect to our compensation programs, and analyses and recommendations with respect to the amount and form of senior executive and director compensation.

Assessment of Independence

- · During 2024, the Governance and Human Capital Committee renewed its engagement of Mercer, a wholly owned subsidiary of Marsh & McLennan Companies, Inc. ("Marsh McLennan") as its independent compensation consultant
- No member of management or the Governance and Human Capital Committee has any contractual or pecuniary arrangement with Mercer
- · During 2024, Mercer performed compensation advisory services on behalf of the Governance and Human Capital Committee. We incurred fees in 2024 in respect of these engagements totaling approximately \$523,000. The Governance and Human Capital Committee approved fees for all compensation advisory services
- Other subsidiaries of Marsh McLennan acted as a broker or agent with respect to 37% of our gross premiums written and 29% of ceded written premiums in 2024, and provided \$15,000 of investment consulting services. The Governance and Human Capital Committee was not involved in the decision to engage, or the approval of, the engagement of the other subsidiaries of Marsh McLennan for these other services
- After considering the independence factors under the NYSE listing standards, the Governance and Human Capital Committee has assessed the independence of Mercer pursuant to the SEC rules and the NYSE listing standards and has concluded that the engagement did not raise any conflicts of interest

Management

Our executive officers and key members of our human resources function help support the Governance and Human Capital Committee's executive compensation process, and collaborate on the development of our strategic plan, which the Governance and Human Capital Committee uses as the basis for setting the goals and targets for our performancebased compensation.

Chief Executive Officer

- Regularly attends and participates in portions of the Governance and Human Capital Committee's meetings
- Provides the Governance and Human Capital Committee with strategic context regarding our products, underwriting and operational risks, strategy and performance, and shareholder value-creation over time
- · Collaborates with the Governance and Human Capital Committee on matters such as the alignment of our incentive plan performance measures with our overall strategy and the impact of the design of our equity incentive awards on our ability to attract, motivate and retain highly talented executive officers
- · Makes recommendations regarding the compensation of executive officers who report to him, including our named executive officers, and provides feedback on their performance

Peer Group

The Market for Talent

Our ability to attract and retain talented executive officers is critical to achieving our strategic goals. We believe that the pool of candidates that meet our criteria is small and that competition for talent continues to increase.

While the Governance and Human Capital Committee does not target specific market positioning for compensation component levels or total compensation of the named executive officers, it periodically assesses the competitiveness of the compensation levels of our named executive officers and considers the overall competitive market in which we operate. With the assistance of management and its independent compensation consultant, Mercer, the Governance and Human Capital Committee uses market data of a group of peer companies to conduct this assessment.

Peer Selection

The Governance and Human Capital Committee dedicates significant time and effort to developing a relevant compensation peer group for the Company and works with Mercer and management to regularly review and assess the peer group to evaluate its continued applicability. Our compensation peer group is used to analyze and make decisions regarding our executive compensation program and levels. It is composed of companies with significant reinsurance and insurance operations and risk portfolios that are comparable to ours, taking into account the criteria described below.

In selecting peers, the Governance and Human Capital Committee considers the following key criteria:

Key Criteria When Identifying Peer Group Companies

	1 col Group Companies
Companies that have a similar business and whose results are driven by a similar risk portfolio	 The companies in our compensation peer group are companies with which we compete for business. The companies are in risk-bearing businesses with significant reinsurance operations and risk portfolios, with similar financial characteristics. To achieve an adequate sample size, the 2024 compensation peer group was broadened to include talent competitors that primarily focus on property and casualty insurance.
Company size, by revenue and market capitalization	 We consider both the revenue and market capitalization of prospective peer companies. Our market presence and financial position are broadly comparable with our compensation peer group as a whole and with the individual companies that comprise it. We review the competitive pay information for all companies individually, rather than relying on average or other summary statistics that may be distorted by outliers, to better understand the full distribution of market compensation data.
Companies we compete with for qualified executive talent	 The companies in our compensation peer group are companies with which we compete for executive talent and from which we seek to attract qualified executives. The companies have similar professional skill and talent needs. We consider companies who select us for inclusion in their peer group.
Companies located in similar jurisdictions	 Companies in similar jurisdictions to us are in competitive pay markets with similar pay practices. While our Bermuda location means that we compete in a unique geographic talent market, we also compete for executive talent with U.Sbased companies.
Consistency from year-to-year	We seek to maintain consistency in the peer group from year-to-year, to the extent possible and appropriate to support long-term alignment of goal measurement.

Executive compensation determinations made for 2024 were based on the 2023 peer group identified below. In February 2024, in consultation with Mercer, the Governance and Human Capital Committee conducted its regular review and assessment of our existing peer group, including consideration of new peers that align with our peer selection criteria, particularly the Company's larger size after the acquisition of Validus. Following this review, the Governance and Human Capital Committee determined the composition of our compensation peer group for 2024, to be used to monitor and evaluate compensation trends and formulate plans for our executive compensation program for 2025. Based on this review, Argo Group International Corporation was removed following its acquisition by Brookfield Reinsurance Ltd. at the end of 2023 and Greenlight Capital Re was removed due to its smaller size relative to the Company. The Hartford Financial Services Group, Inc., Reinsurance Group of America, Incorporated, CNA Financial Corporation, and Cincinnati Financial Corporation were added given their alignment with the Company's selection criteria, in particular their size, position in the industry, and general peer alignment and overlap. The following companies comprised our 2023 and 2024 compensation peer groups:

2023 Compensation Peer Grou	р	2024 Compensation Peer Grou	р
 American Financial Group, Inc. Arch Capital Group Ltd. Argo Group International Holdings, Ltd. Axis Capital Holdings Limited Enstar Group Limited Everest Group, Ltd. 	 Greenlight Capital Re, Ltd. Markel Group Inc. Selective Insurance Group, Inc. SiriusPoint Ltd. The Hanover Insurance Group, Inc. W. R. Berkley Corporation 	 American Financial Group, Inc. Arch Capital Group Ltd. Axis Capital Holdings Limited Cincinnati Financial Corporation CNA Financial Corporation Enstar Group Limited Everest Group, Ltd. Markel Group Inc. 	 Reinsurance Group of America, Incorporated Selective Insurance Group Inc. SiriusPoint Ltd. The Hanover Insurance Group, Inc. The Hartford Financial Services Group, Inc. W. R. Berkley Corporation

Due to industry consolidation, the number of standalone publicly traded reinsurance companies comparable to the Company has decreased over the past several years. Nevertheless, we believe this is a carefully considered peer group comprised of companies that we compete with for business, executive talent or both. We also monitor the compensation practices of large insurance companies and non-traditional entrants into our industry with which we compete for talent to inform our compensation program design and determinations.

As discussed below under "Principal Components of our Executive Compensation Program," in addition to our compensation peer group, we also have peer groups against which we measure certain performance metrics for performance shares.

Managing Dilution

Management and the Governance and Human Capital Committee balance the goal of aligning the interests of our executives and employees with the long-term interests of shareholders with active monitoring of our equity-based grant practices and potential for shareholder dilution. In determining 2024 equity-based grants, the Governance and Human Capital Committee and the Board considered our prior equity grant practices, outstanding equity awards, and the impact on shareholder dilution of these instruments and of contemplated grants. We periodically analyze the impact of our equity-based grants on dilution and share plan utilization models used by our institutional shareholders and by third parties who issue proxy voting recommendations.

Principal Components of Our Executive Compensation Program

Salary

Base salaries provide a fixed component of compensation at a competitive level to attract and retain executives. Salaries for our named executive officers are based on several factors, including the scope of job responsibilities, experience, expertise, performance and competitive market compensation. From time to time, salaries may be adjusted to reflect promotions, increases in responsibilities and competitive considerations. In 2024, David Marra, our Group Chief Underwriting Officer, received a salary increase to reflect the increased complexity and scale of his role after the integration of Validus, and to align him further with the competitive market as supported by competitive practices data provided by Mercer.

Name	2023 Salary (\$)	2024 Salary (\$)	% Increase
Kevin J. O'Donnell	1,180,000	1,180,000	—%
Robert Qutub	675,000	675,000	—%
Ross A. Curtis	725,000	725,000	—%
David Marra	700,000	900,000	29%
Shannon L. Bender	600,000	600,000	—%

Annual Incentive Bonus

Our annual incentive bonus contributes to the alignment of compensation and corporate performance for our named executive officers and other employees. Amounts are earned based on our attainment of both financial measures and quantitative and qualitative strategic and operating accomplishments, representing a form of variable pay. The Governance and Human Capital Committee and management believe that quantitative results should be the primary, but not the sole, measure of executive performance. This is because our business is subject to significant volatility over the short- and intermediate-term due to our exposure to catastrophic events, which makes it difficult to evaluate performance purely on a quantitative basis. This mix of quantitative and qualitative objectives is chosen to encourage underwriting discipline and to discourage excessive or inappropriate risk taking. The objectives also emphasize the investment of time and resources in projects to increase scalability and efficiency that will benefit shareholders over the long term. When considered together with the other components of our program that utilize different performance metrics and time frames, we believe this mix aligns with our corporate strategy and helps ensure that short-term corporate performance is not pursued at the expense of long-term shareholder value creation.

We believe that our performance-based annual incentive bonus process fosters relative internal pay equity and aligns employees with overall corporate results in a manner consistent with our team-based compensation philosophy and organizational culture.

Annual Incentive Bonus Design and Mechanics

Each year, in connection with its annual compensation review, the Governance and Human Capital Committee reviews our annual incentive bonus design to assess the design's alignment with our pay-for-performance philosophy and current strategy and operating environment. At the beginning of each year, as part of this review, the Governance and Human Capital Committee determines a target level for each named executive officer's annual incentive bonus and selects and approves the financial performance metrics and strategic goals and objectives that will be used to determine the ultimate amount of the annual incentive bonus. This includes establishing specific targets, thresholds and maximums for each of the performance metrics. As discussed in more detail below, the Governance and Human Capital Management Committee implemented changes to the performance metrics for 2024.

Following year end, the Governance and Human Capital Committee measures our performance against the approved financial metrics and strategic goals and objectives to determine a "business performance factor." The business performance factor is equal to the sum of the outcomes for each performance metric, calculated as the percentage achievement multiplied by its relative weight, and subject to a maximum. Bonus allocations for employees, including our named executive officers, are then made from a pool funded by multiplying the aggregate target bonuses by the business performance factor after adjusting for individual performance and contributions.

2024 Annual Incentive Bonus Determinations

2024 Design Changes

To better reflect our strategy and performance, align with market practice and shareholder feedback, and address the decreased availability of comparable peers, the Governance and Human Capital Committee implemented the following changes to our annual incentive bonus design for 2024:

- Streamlined financial metrics to focus on key business imperatives, simplify the design and further align with market practice:
 - Selected a new absolute financial metric, Adjusted Operating ROE versus target, to replace two relative financial metrics, relative operating return on average common equity versus peers and combined ratio rank versus peers, enhancing focus on this key financial measure. We believe that Adjusted Operating ROE is an appropriate metric because it provides an accurate measure of our results of operations while reducing variability and improving year-over-year comparability with prior results
 - Eliminated the relative metrics because identifying a sufficient sample of comparable and relevant business competitors with similar risk profiles and consistent reporting standards became increasingly challenging due to our growth and industry consolidation and accounting changes related to the timing of recognition of contracts under International Financial Reporting Standard 17, Insurance Contracts ("IFRS 17")
- Increased the weighting of financial metrics to 70% and reduced the weighting of strategic accomplishments to 30% (previously 66.7% and 33.3% respectively), to increase emphasis on financial results:
 - 50% weighting for the new financial metric, Adjusted Operating ROE versus target
 - Increased weighting of ratio of gross premiums written to budget to 20% to reward profitable growth in line with our risk appetite
 - · Decreased weighting of strategic accomplishments to 30%, reducing the amount of the annual incentive bonus based on qualitative measures
- Enhanced disclosure of our pre-established strategic objectives.

Annual Incentive Bonus Target Levels

The target levels, as a percentage of base salary, for each named executive officer's 2024 annual incentive bonuses were the same as the 2023 levels.

Name	(% of Salary)	(% of Salary)
Kevin J. O'Donnell	225%	225%
Robert Qutub	150%	150%
Ross A. Curtis	150%	150%
David Marra	150%	150%
Shannon L. Bender	150%	150%

These amounts were determined by the Governance and Human Capital Committee based on its annual analysis of the competitiveness of our executive compensation program, which is conducted with the assistance of Mercer. The Governance and Human Capital Committee believes these amounts reflect our competitive position in the industry and support our goal of having a significant portion of our named executive officer pay be at-risk.

Performance Metrics

As discussed above, for 2024, the Governance and Human Capital Committee approved a new mix of financial performance metrics and strategic goals and objectives in its annual incentive bonus determinations, as set forth below. The Governance and Human Capital Committee believes that each financial performance metric represents an important measure of the financial success of our business, and, together with the strategic goals and objectives, serve to balance risk and reward and drive achievement of our strategic goals.

The performance metrics approved by the Governance and Human Capital Committee for 2024 are set forth below.



Adjusted Operating ROE represents our reported operating income (loss) available for (attributable to) RenaissanceRe common shareholders, adjusted by a portion of the impact of catastrophe events, and divided by beginning of year common equity. Our intention is to reflect the impact of catastrophe losses, but mitigate the impact in extreme years that have either high or low catastrophe activity. The adjustment limits the impact of catastrophe activity to 40% of anticipated catastrophe losses in the annual operating plan while retaining 60% of the net negative impact of catastrophe losses for the current fiscal year above the set limit percentage. The anticipated catastrophe losses in the annual operating plan reflects an average catastrophe loss ratio for each of the property catastrophe and critical catastrophe components of our other property book of business. The Average Operating ROE target approved by the Governance and Human Capital Committee was established by calculating RenaissanceRe's cost of equity under a capital asset pricing model ("CAPM") and adding a margin that approximates the market implied cost of equity over the preceding 10 years based on long-term observable inputs.

The gross premiums written target aligns to our annual operating plan, which considers our growth targets and our strict underwriting discipline. For 2024, our gross premiums written target reflected 39% growth over 2023. This was in addition to the 7% increase in the target in 2023 and the 13% increase in the target in 2022. While the gross premiums written target has increased since 2022, due to the nature of our industry and our strategy of proactive cycle management, our budgeted gross premiums written target may be variable from year-to-year depending on anticipated market conditions.

The Board reviews our strategic plan annually, and at the beginning of each year, the Governance and Human Capital Committee uses the strategic plan as the basis for setting the strategic goals and objectives for the annual incentive bonus. Upon completion of the year, the Governance and Human Capital Committee reviews and evaluates a detailed analysis of the Company's performance against those pre-established strategic plan goals and objectives in order to determine the strategic accomplishments score, as discussed in more detail under "2024 Payout Determination" below.

Our accomplishments against the strategic goals and objectives approved for 2024 included:

Summary Strategic goals and objectives:	Strategic accomplishments:
Successfully integrate Validus	 Completed the integration of Validus entities, systems and personnel by November 2024
Deliver the combined Validus and RenaissanceRe underwriting portfolio	 Successful January 1 renewals in 2024 and 2025, and delivery of the combined RenaissanceRe and Validus portfolio Achieved \$11.7 billion gross premiums written at December 31, 2024, in line with expectations communicated to the market
Generate strong performance across Three Drivers of Profit	 Underwriting income of \$1.6 billion Net investment income of \$1.7 billion Fee income of \$326.8 million
Actively manage capital to optimize returns	 Optimized capital management by integrating Validus portfolio into our flexible capital model Enhanced share repurchase program Increased dividend for thirtieth consecutive year
Deliver enhancements to our operating model to increase the scalability of our global platform	 Introduced new underwriting leadership roles to support our increased scale Enhanced talent development programs and framework for progression Invested in infrastructure and data insight projects to better serve clients Achieved organizational efficiencies through entity optimization and delegations of authority

Full details of the specific targets, thresholds and maximums for each metric, as well as the actual results for 2024, are set forth in the graphic below. For each performance metric, an actual result below the set threshold would result in no payout related to that metric.

Adjı	usted Operating ROE = 28.8 2.76x Target	3%		PW = \$11.7B .6% of budget			: Projects = 2.65
	Performance Metrics ———		Goals ⁽¹⁾		Payout as a % of	Weight	
			Threshold	Target	Maximum	Target	g.n
ģ					2.76x		
letric	Adjusted Operating ROE		Target x 0.5	10.44%	≥Target x 1.5	200%	50.0%
ice N	versus Target ⁽²⁾		50%	100%	200%		
rman							
Financial Performance Metrics				100.6%			
ncia	Ratio of Actual Gross Premiums		70%	100%	≥120%	103%	20.0%
Fina	Written to Budget	Payout %:	50%	100%	200%		
ts							
Strategic Accomplishments					2.65		
Strategic omplishm	Strategic Projects Score ⁽³⁾		0.9	1.8	≥2.8	185%	30.0%
Stı	90010	Payout %:	10%	100%	200%		
Ac							
							ool Funding 76%

- (1) Actual payout between threshold and target and maximum is determined by straight-line interpolation. Performance below threshold results in no payout for the applicable metric.
- For additional information on our calculation of Adjusted Operating ROE and how the Governance and Human Capital Committee determines the target, see "Annual Incentive Bonus Design and Mechanics-Performance Metrics."
- With input from management and in conjunction with the Board's annual review of our strategic plan, the Governance and Human Capital Committee evaluates performance on the pre-established strategic goals and objectives, resulting in a strategic projects score between 0 and 3.0, which translates to a specific payout on the pre-established payout schedule.

2024 Payout Determination

In February 2025, the Governance and Human Capital Committee reviewed the Company's performance for the 2024 fiscal year and the payout formula for determining the business performance factor. Performance against financial metrics is calculated formulaically based on actual results and the Governance and Human Capital Committee determined that it would not exercise discretion to reduce the payout determination. To determine performance against our strategic plan, the Governance and Human Capital Committee reviews detailed information provided by management regarding progress on each of the various pre-established goals and objectives and consults with the Audit Committee, the Investment and Risk Management Committee, and the Non-Executive Chair of the Board, then gives a score to each area and averages the results to determine a final "strategic projects score" that corresponds to a pre-established payout percentage. The Governance and Human Capital Committee believes that, as discussed above under "Link Between Pay and Performance for 2024," the Company performed very well against the pre-established strategic goals and objectives for the annual incentive bonuses for 2024.

Based on our actual performance achievements, the Governance and Human Capital Committee established an overall business performance factor of 176% of target for 2024 (in accordance with the formula described above) and determined that the actual annual incentive bonus for 2024 for each named executive officer would be equal to our business performance factor of 176%, multiplied by their target bonus amount.

The target and actual annual incentive bonuses for 2024 for each of our named executive officers, as determined by the Governance and Human Capital Committee, are set forth in the table below:

	Base Salary	Bonus as a Percent of Base Salary	Target 2024 Bonus	Actual 2024 Bonus
Name	(\$)	(%)	(\$)	(\$)
Kevin J. O'Donnell	1,180,000	225%	2,655,000	4,672,800
Robert Qutub	675,000	150%	1,012,500	1,782,000
Ross A. Curtis	725,000	150%	1,087,500	1,914,000
David Marra	900,000	150%	1,350,000	2,376,000
Shannon L. Bender	600,000	150%	900,000	1,584,000

Long-Term Incentives

Performance shares made up 50% of the 2024 annual longterm incentive awards for named executive officers

Our long-term incentive awards link the compensation of our named executive officers directly to corporate performance over the long term. These awards make up a significant component of total direct compensation. For all of our named executive officers, the long-term incentive award consisted of a combination of performance shares and time-vested restricted shares. The combination of awards with performance-based and service-based vesting supports our pay-for-performance philosophy by encouraging long-term performance, retention and shareholder valuecreation and fostering an ownership culture.

Long-Term Incentive Award Mechanics

The Governance and Human Capital Committee and senior management monitor the Company's equity grant practices to evaluate whether such policies comply with governing regulations and are consistent with good corporate practices. Generally, the Governance and Human Capital Committee makes annual long-term incentive awards to the named executive officers in connection with its annual review of compensation in the first quarter of the year, after results for the preceding fiscal year become available and after review and evaluation of each executive officer's performance, enabling the Governance and Human Capital Committee to consider both the prior year's performance and expectations for the succeeding year in making grant decisions. Generally, the Governance and Human Capital Committee makes decisions regarding annual equity awards shortly following the public release of results for the preceding year, which is a time when the Company is less likely to have material non-public information that could impact our stock price. The annual grants have historically had a pre-established effective date of March 1 of each year, therefore, any release of material non-public information following the grants would be coincidental. The Governance and Human Capital Committee may also grant equity awards from time to time to reflect promotions, special achievements, new hires or retention needs. As noted above, the Governance and Human Capital Committee does not intend to make any additional one-time awards absent exceptional circumstances.

Time-vested restricted shares generally vest in four equal annual installments subject to continued service with the Company. Performance share awards generally have a three-year performance period, and cliff vest at the end of a three-year service period.

The Governance and Human Capital Committee reviews the terms and conditions of our performance shares at least annually to assess alignment with our strategic plan. It selects the performance metric or metrics that will be used, and sets specific targets, thresholds and maximums.

Dividends are generally payable currently with respect to time-vested restricted shares. Dividends are accrued on unvested performance shares and are paid without interest at the same time as the underlying shares vest. No dividends are paid on forfeited performance shares.

2024 Long-Term Incentive Award Determinations

2024 Grants of Annual Equity Awards

In 2024, the Governance and Human Capital Committee granted each named executive officer an annual long-term incentive award. The award was split evenly between performance shares and restricted shares for all named executive officers.

The total target values and composition of the annual long-term incentive awards made in 2024 were based on the named executive officers' responsibilities, performance and contributions during the previous year. The total target value of the awards for Mr. O'Donnell and Ms. Bender were generally aligned with the prior year, while Mr. Curtis' and Mr. Qutub's total target value decreased somewhat. The total target values of the award for Mr. Marra increased from the prior year to reflect his strong execution of our strategy and the increasing responsibilities of his role commensurate with our increased scale and to bring his target level in line with the competitive market. The annual long-term incentive awards granted to our named executive officers in 2024 are set forth in the following table:

		(\$)	(\$)
Robert Qutub	,507,327	2,507,327	5,014,654
	843,593	843,593	1,687,186
Ross A. Curtis	906,131	906,131	1,812,262
David Marra	874,862	874,862	1,749,724
Shannon L. Bender	524,873	524,873	1,049,746

⁽¹⁾ The values of the performance shares are shown at target based on the closing price of our common shares on the date of grant.

2024 Performance Share Metrics

In 2024, the Governance and Human Capital Committee granted annual performance share awards with the same terms and metrics as the awards it granted in 2023, which include a three-year performance period and two performance metrics. The Governance and Human Capital Committee believes these terms and metrics continue to align with the Company's current business, risk and investment portfolios.

Metrics	Weighting
Average change in book value per common share plus change in accumulated dividends during the three-year performance period	75%
Three-year average underwriting expense ratio rank compared to peers	25%

Key Features

- · Assuming performance conditions are met, cliff vest after three years, subject to continued service.
- In the event that industry-wide losses during a performance year are greater than a pre-set magnitude determined at the time of grant and change in book value per common share plus change in accumulated dividends for that performance year is below the set threshold, the book value per common share plus change in accumulated dividends for the performance year will be set at the threshold achievement level, unless the Governance and Human Capital Committee determines to apply below threshold achievement due to performance against modelled outcomes for such an event being outside of the acceptable modelled range.

In addition, consistent with the 2023 performance share awards, the maximum payout for the 2024 performance share awards is 200.0% for all named executive officers. The performance metrics and corresponding vesting levels for the 2024 performance share awards are set forth in the following table:

Hurdle	Average Change in Book Value per Common Share plus Change in Accumulated Dividends	Vesting Level (as Percent of Target)	Average Underwriting Expense Ratio Rank	Vesting Level (as Percent of Target)
Below Threshold	< 3.5%	0%	< 7	0%
Threshold	3.5%	35%	7	35%
Target	7.0%	100%	10	100%
Maximum	14.0%	200%	18	200%

If performance falls between threshold and target or between target and maximum, vesting level (as a percent of target) is determined using linear interpolation. The Governance and Human Capital Committee has the authority to consider downward adjustments in conjunction with any vesting of performance shares but may not make any upward adjustments.

To determine average underwriting expense ratio rank relative to our peers for the purposes of payout of our performance shares granted in 2024, the Governance and Human Capital Committee, in consultation with Mercer and management, selected an expanded group of peers that included 11 of the companies in our compensation peer group, plus six additional companies. These additional companies are relevant for performance comparisons based on their business and risk profile and U.S. or Bermuda headquarters, but are generally too small to be considered as compensation peers. The following 17 companies comprised our performance share peer group for 2024 awards:

2024 Performance Share Peer Group

- · Arch Capital Group Ltd.
- · Axis Capital Holdings Limited
- · Cincinnati Financial Corporation
- CNA Financial Corporation
- Everest Group, Ltd.
- Fidelis Insurance Holdings James River Group Limited
- · Global Indemnity Group LLC
- Greenlight Capital Re, Ltd.
- · Hamilton Insurance Group, Ltd.
- Holdings, Ltd.
- Markel Group Inc.
- · RLI Corp.
- · Selective Insurance Group, Inc.
- · SiriusPoint Ltd.
- · The Hanover Insurance Group, Inc.
- The Hartford Financial Services Group, Inc.
- · W. R. Berkley Corporation

Performance Share Measurement For 2024

In February 2025, the Governance and Human Capital Committee reviewed and confirmed the results of the pre-approved formula for the average change in book value per common share and three-year average underwriting expense ratio rank compared to peers for the 2022 to 2024 performance cycle, for purposes of determining the vesting amount for the performance shares granted to the named executive officers in 2022.

The following table illustrates actual performance achieved and shares earned for performance shares granted in 2022 across the three-year performance cycle, which resulted in an overall payout of 180% of target.

	2022	2023	2024		
Performance Metric	Performance Achieved	Performance Achieved	Performance Achieved	Three-Year Average	% of Target Achieved
Average Change in Book Value per Common Share plus Change in Accumulated Dividends ⁽¹⁾	3.5%	59.3%	19.4%	27.4%	200%
				31.0%	
Average Underwriting Expense Ratio Rank ⁽²⁾	29.9%	30.8%	32.4%	Rank 9 of 13	120%
Payout					180%

- In accordance with the terms of the award agreements, because industry-wide losses during the 2022 performance year was greater than \$10 billion and change in book value per common share plus change in accumulated dividends for that performance year was below the set threshold, the book value per common share plus change in accumulated dividends achievement level for 2022 was set at the threshold achievement level of 3.5%. Actual book value per common share plus change in accumulated dividends was (19.7)%, 59.3% and 19.4% for the fiscal years ended December 31, 2022, 2023 and 2024, respectively.
- Underwriting expense ratio for the Company's performance peer group was compiled from S&P Capital IQ. In accordance with the terms of the award agreement, three of the original members of the performance share peer group for this award were removed from the peer group because of mergers or acquisitions during the performance period and three European peers were removed because data was not available due to IFRS 17 accounting changes. Because not all of the companies in the performance peer group report underwriting expense ratio or report financial results on a GAAP basis, the three-year average underwriting expense ratio for the Company was calculated on an adjusted basis to allow for comparability with the performance peer group. Based on the S&P Capital IQ data, expense ratios for members of the performance peer group include amortization, stock-based compensation and certain other corporate and operating expenses as defined by S&P Capital IQ that are not included in expense ratios presented on a GAAP basis. To align with the methodology used by S&P Capital IQ, corporate expenses included in the expense ratio calculation were: certain executive, director, legal and consulting expenses; costs for research and development; impairment charges related to goodwill and other intangible assets; and other miscellaneous costs, including those associated with operating as a public company. Our reported underwriting expense ratios were 29.2%, 30.1% and 31.1% for the fiscal years ended December 31, 2022, 2023 and 2024, respectively.

Additional Compensation Practices

Other Benefits and Perquisites

Mr. O'Donnell, Mr. Qutub and Ms. Bender, our Bermuda-based, expatriate named executive officers, participate in a perquisite and benefit program that we believe furthers our goal of attracting and retaining key talent to our strategic Bermuda headquarters. Given the unique challenges of the Bermuda market, including travel to and from the island and the cost of living and maintaining a residence, we provide benefits and perguisites, such as personal travel and housing allowances and travel expenses to executive physicals, that are consistent with our competitors operating in this market and which we believe are necessary for recruitment and retention purposes. See "Housing Arrangements with Executive Officers" above for additional information.

Our named executive officers are also permitted Company-funded personal use of the corporate aircraft with a value up to the aggregate incremental cost to the Company of \$85,000 per year. The aggregate incremental cost of the use of the corporate aircraft is calculated as the fully loaded variable rate of such aircraft. The named executive officers may also invite family members or other quests to fly on already scheduled corporate aircraft business trips, for which there is no incremental cost to us. Since 2020, in light of concerns for safety and continuing commercial travel limitations in Bermuda, the Governance and Human Capital Committee adopted a policy allowing our management governance committee members additional Companyfunded personal use of our NetJets program. See "Use of Company Aircraft" above for additional information. In addition, Mr. O'Donnell and Ms. Bender are entitled to the value of four and two commercial airline trips per year, respectively, for themselves and each member of their immediate families.

We do not pay tax gross-ups on perquisites for our named executive officers. Our named executive officers pay imputed income tax on the value of these benefits.

Change in Control and Post-Termination Payments

Our named executive officers may be entitled to vesting of equity-based incentive awards and other severance payments and benefits pursuant to the terms of our equity compensation plans and their employment agreements, and upon a qualifying termination of employment or a change in control. The Governance and Human Capital Committee views post-termination payments primarily as consideration for restrictive covenants applicable to our executives following termination of employment, which we believe are essential to the protection of our business given the specialized markets in which we compete. In addition, the Governance and Human Capital Committee believes that both the change in control and post-termination payments and benefits are necessary components of a competitive compensation program. The benefits payable upon a qualifying termination of employment or a change in control are described in detail under "Potential Payments Upon Termination or Change in Control" below.

Compensation Governance

Clawback of Incentive Compensation

We have adopted a recoupment policy ("Clawback Policy") to comply with the NYSE listing standards implementing the compensation recovery requirements under the Dodd-Frank Wall Street Reform and Consumer Protection Act. The Clawback Policy requires the Governance and Human Capital Committee to recoup certain cash and equity incentive compensation paid or granted to certain current and former executive officers in the event the Company is required to prepare an accounting restatement due to material noncompliance with any financial reporting requirement under the federal securities laws. Under the policy, the Governance and Human Capital Committee will require recoupment if it determines that incentive-based compensation received by an executive exceeded the amount of incentive-based compensation that otherwise would have been received, had it been calculated based on the restated financial results.

If our Board were to determine that an executive officer engaged in fraudulent or intentional misconduct, the Board would impose appropriate discipline, including possibly terminating the executive officer's employment and/or initiating an action for breach of fiduciary duty. These remedies as well as recoupment under the Clawback Policy would be in addition to any actions that might be imposed by law enforcement agencies, regulators or other authorities. We also have a right to set off against certain amounts owing to the executive officers should they engage in certain activities that are detrimental to the Company.

In addition to the Clawback Policy, Mr. O'Donnell's employment agreement provides that incentive compensation (including both cash bonuses and equity awards) that is determined to have been earned based upon financial statements that were subsequently restated may be clawed back, or forfeited if unpaid, to the extent that such compensation would not have been earned based upon the restated financials. If the restatement is determined to have been due to Mr. O'Donnell's misconduct, the clawback would apply to compensation paid within 60 months following our first filing with the SEC containing the financial statement that was restated. Except as otherwise required pursuant to the Clawback Policy, for restatements not determined to have been due to Mr. O'Donnell's misconduct, our clawback rights under Mr. O'Donnell's employment agreement apply only to compensation paid within 24 months following the first SEC filing containing the financial statement that was restated. In addition, our clawback rights under Mr. O'Donnell's employment agreement apply to gains realized on sales of our securities in the 12 months following the first SEC filing containing a financial statement that is ultimately restated due to Mr. O'Donnell's misconduct.

Compensation and Risk Management

The Governance and Human Capital Committee evaluates the relationship between our executive and firm-wide compensation programs and policies and risk management on an annual basis. As discussed in this Compensation Discussion and Analysis, we design our compensation programs to incorporate a range of components that we believe help mitigate potential risks while rewarding employees for pursuing our strategic and financial objectives through appropriate risk taking, risk management and prudent tactical and strategic decision making. The Governance and Human Capital Committee reviews the programs and policies on a regular basis in an effort to eliminate or mitigate potential risks arising from such programs and policies. In light of the market cycles and earnings volatility that characterize our industry, our efforts to align the interests of our executives and employees with the long-term interests of our shareholders and to assess whether our compensation structure, elements and incentives are reasonably likely to have a material adverse effect on the Company are ongoing. Senior executives representing our risk, legal and compliance, human resources, finance and internal audit functions, as well as the Governance and Human Capital Committee's independent compensation consultant, are involved in this review process,

which is conducted under the oversight of the Governance and Human Capital Committee. This process includes annual, individual executive sessions with the Group Chief Risk Officer, Chief Accounting Officer, Group General Counsel, Head of Internal Audit and Chief Human Resources Officer in advance of the establishment of compensation metrics for the coming year. Based on this review, we do not believe that there are any risks arising from our compensation policies and practices for our employees that are reasonably likely to have a material adverse effect on us.

For additional information regarding our risk management practices, see "Risk Oversight" above.

Equity Ownership Requirements

Our named executive officers are subject to equity ownership guidelines. In keeping with our overall compensation philosophy, we believe that the equity ownership levels that they are required to maintain are high enough to assure our shareholders of our executives' commitment to long-term value creation. Under our guidelines, our named executive officers are required to maintain ownership of our equity with a value equal to a multiple of salary as follows:

- · 7.5 times actual salary for our Chief Executive Officer; and
- 4.5 times target salary for our other named executive officers.

In 2025, we modified our guidelines to provide that only the value of common shares owned outright and time vested restricted shares are counted toward the equity ownership value. Equity ownership value does not include unearned performance shares or vested or unvested stock options, if any, would also be excluded from determining the equity ownership value. A named executive officer is not required to purchase shares in the open market in order to satisfy their ownership requirements but is prohibited from selling any of the equity granted to them, other than automatic dispositions for tax withholding, until ownership requirements are satisfied.

As of December 31, 2024, all of our named executive officers had satisfied their ownership requirements, other than Ms. Bender who did not join the Company until January 2021. However, Ms. Bender is in compliance with our guidelines because she is not required to purchase shares in the open market in order to satisfy her ownership requirements.

Anti-Hedging, Anti-Pledging and Insider Trading Policy

Our employees, including our named executive officers, are subject to our insider trading policy, which prohibits:

- · transactions in our securities outside of Company-designated "window" periods, except pursuant to previously adopted and approved Rule 10b5-1 plans;
- employees and their designees from hedging the market value of RenaissanceRe securities; and
- · employees and their designees from engaging in short sales of, margin loans on, or pledging of RenaissanceRe securities.

It is the Board's view that such activities are generally against the interest of our shareholders and could cause significant repercussions to us and our shareholders if allowed.

We believe that each of our named executive officers is in compliance with our insider trading policy, including the prohibitions on pledging and hedging. In addition, our insider trading policy provides that the Company will not trade in RenaissanceRe securities in violation of applicable securities laws or stock exchange listing standards. A copy of the Company's insider trading policy has been filed as Exhibit 19.1 to our Annual Report on Form 10-K for the year ended December 31, 2024.

Compensation Committee Report

The information contained in this report shall not be deemed to be "soliciting material" or to be "filed" with the Commission, nor shall such information or report be incorporated by reference into any future filing by us under the Securities Act, or the Exchange Act, except to the extent that we specifically incorporate it by reference in such filing.

We have reviewed and discussed with management the disclosure set forth under the heading "Compensation Discussion and Analysis" in this proxy statement. Based on these reviews and discussions, we recommended to the Board that the Compensation Discussion and Analysis be included in this proxy statement and the Company's Annual Report on Form 10-K for the fiscal year ended December 31, 2024. This report is provided by the following independent directors, who constitute the Governance and Human Capital Committee:

Henry Klehm III, Chair David C. Bushnell **Cynthia Trudell**

Executive Compensation Tables

2024 Summary Compensation Table

The table below sets forth compensation for our named executive officers in fiscal years 2024 and 2023 and, to the extent required by SEC disclosure rules, fiscal year 2022.

Name and Principal Position	Year	Salary (\$)	Bonus (\$)	Stock Awards ⁽¹⁾ (\$)	Non-Equity Incentive Plan Compensation ⁽²⁾ (\$)	All Other Compensation ⁽³⁾ (\$)	Total (\$)
Kevin J. O'Donnell	2024	1,180,000	_	5,014,654	4,672,800	670,501	11,537,955
President and Chief	2023	1,180,000	_	17,014,841	4,832,100	620,312	23,647,253
Executive Officer	2022	1,180,000	_	5,014,750	3,212,550	723,322	10,130,622
Robert Qutub	2024	675,000	_	1,687,186	1,782,000	590,804	4,734,990
Executive Vice President and	2023	668,750	_	2,774,459	1,842,750	610,196	5,896,155
Chief Financial Officer	2022	650,000	_	1,624,832	1,179,750	530,932	3,985,514
Ross A. Curtis	2024	725,000	_	1,812,262	1,914,000	177,536	4,628,798
Executive Vice President and	2023	725,000	_	2,962,111	1,979,250	360,086	6,026,447
Chief Portfolio Officer	2022	725,000	_	1,812,224	1,315,875	111,316	3,964,415
David Marra ⁽⁴⁾	2024	733,333	_	1,749,724	2,376,000	257,893	5,116,950
Executive Vice President and Group Chief Underwriting Officer	2023	693,750	_	2,099,432	1,911,000	87,267	4,791,449
Shannon L. Bender ⁽⁴⁾ Executive Vice President, Group	2024	600,000	_	1,049,746	1,584,000	396,687	3,630,433
General Counsel and Corporate Secretary	2023	545,833	_	1,749,755	1,638,000	404,039	4,337,627

⁽¹⁾ The amounts shown in this column represent the aggregate grant date fair value of time-vested restricted shares and performance shares granted to our named executive officers in the applicable fiscal year, computed in accordance with FASB ASC Topic 718, excluding the effect of estimated forfeitures. The assumptions made in the valuation of stock awards are discussed in Note 17. (Stock Incentive Compensation and Employee Benefit Plans) of our 2024 Form 10-K. These values do not represent the actual value the recipient will or has received from the award. The terms of our 2024 stock awards are discussed above under "Long-Term Incentives." For performance shares granted in 2024, the grant date fair value is based on the probable outcome of the related performance share conditions at the time of grant, which reflects the target level of performance. The grant date fair value of performance share awards made in 2024 based on the maximum level of performance is as follows: Mr. O'Donnell: \$5,014,654; Mr. Qutub: \$1,687,186; Mr. Curtis: \$1,812,262; Mr. Marra: \$1,749,724; and Ms. Bender: \$1,049,746.

The amounts shown in this column represent the actual amounts of the annual incentive bonuses paid to each named executive officer for the applicable fiscal year.

See the "2024 All Other Compensation Table" below for information on the amounts included in the "All Other Compensation" column for

Beginning with the year ended December 31, 2023, Mr. Marra and Ms. Bender were each named executive officers. Mr. Marra and Ms. Bender were not named executive officers for the fiscal year ended December 31, 2022. Therefore, their compensation for such year has been excluded from the 2024 Summary Compensation Table in accordance with SEC disclosure rules.

2024 All Other Compensation Table

The following table sets forth information regarding the amounts included in the "All Other Compensation" column of the 2024 Summary Compensation Table for 2024:

	Company 401(k)/	Value of			Pre-Paid Non-		
	Pension	Life			Compete		
	Matching			Housing	Consider	Other	Total Other
	Contribution ⁽¹⁾	Premiums ⁽²⁾	Travel ⁽³⁾	Benefits ⁽⁴⁾	ation ⁽⁵⁾	Benefits ⁽⁶⁾	Compensation
Name	(\$)	(\$)	(\$)	(\$)	(\$)	(\$)	(\$)
Kevin J. O'Donnell	20,700	5,962	236,999	356,004	_	50,836	670,501
Robert Qutub	20,700	2,370	209,730	338,004	_	20,000	590,804
Ross A. Curtis	20,700	5,962	142,474	_	_	8,400	177,536
David Marra	20,700	1,932	145,661	_	75,000	14,600	257,893
Shannon L. Bender	20,700	2,370	136,017	216,000	_	21,600	396,687

- (1) This column reports Company matching contributions to our named executive officers under our 401(k) plan for Messrs. O'Donnell, Qutub and Marra and Ms. Bender, and the National Pension Scheme and International Savings Plan for Mr. Curtis.
- This column reports the value of premiums paid on behalf of our named executive officers with respect to life insurance coverage. The death benefit under the life insurance coverage is up to a maximum of \$2.0 million for Bermuda-based employees and up to a maximum of \$750,000 for U.S.-based employees.
- Personal travel includes: (a) costs for personal commercial travel for Mr. O'Donnell and Ms. Bender and their immediate family members during 2024, (b) personal use of the corporate aircraft by each named executive officer and associated ground transportation, (c) costs of flights, ground transportation and hotel stays for executive physicals for Mr. O'Donnell, Mr. Qutub and Ms. Bender, and (d) certain spousal travel expenses for business related purposes for Mr. O'Donnell and Mr. Marra. The cost of personal commercial travel is an allowance paid in accordance with Company policy. The cost of hotels and certain transportation is reimbursed directly to the named executive officer, as applicable. The aggregate incremental cost of the use of the corporate aircraft is calculated as the fully loaded variable rate of such aircraft. The cost of ground transportation associated with personal use of the corporate aircraft represents the amount billed to the Company. The named executive officers may also invite family members or other guests from time to time to fly on already scheduled corporate aircraft business trips. There is no incremental cost to us and, therefore, there is no value included in this column for such use of the corporate aircraft by family or other guests. For more information on travel benefits provided to our named executive officers, please see "Other Benefits and Perquisites" above.
- This column reports the value of housing benefits for Mr. O'Donnell, Mr. Qutub and Ms. Bender. The value for Mr. O'Donnell represents the value of the market rate lease payments on his residence, which are imputed to him as income. The value of Mr. Qutub's and Ms. Bender's housing allowances are reimbursed to them directly. For more information on housing allowances, please see "Housing Arrangements with Executive Officers" and "Other Benefits and Perquisites" above.
- The amounts in this column represent pre-payment of the severance benefit to which Mr. Marra is entitled pursuant to his employment agreement to comply with Section 457A of the Internal Revenue Code. The amount does not represent extra-contractual or additional payments not otherwise due. The amount is equal to a portion of the lump sum salary to which the executive would become entitled upon a future termination of employment and the amount of any future non-compete consideration would be reduced by the prepaid amount. In addition, the amount is subject to clawback in the event of a future termination for cause or a violation of the restrictive covenants contained in the executive's employment agreement.
- Other benefits include a driver for local commuting by taxi in Bermuda for Mr. O'Donnell, tax planning expenses for each named executive officer, club dues for Mr. O'Donnell and Ms. Bender, and Company matching on charitable donations for Messrs. O'Donnell, Qutub and Curtis and Ms. Bender.

2024 Grants of Plan-Based Awards Table

The following table sets forth information concerning grants of plan-based awards to the named executive officers during the calendar year ended December 31, 2024.

					d Possible -Equity Inco Awards ⁽²⁾		Estimate Under Equ		ntive Plan	All Other Stock Awards: Number of Shares of Stock or Units ⁽⁴⁾⁽⁵⁾	Grant Date Fair Value of Stock and Option Awards ⁽⁶⁾
Name	Grant Date ⁽¹⁾	Approval Date ⁽¹⁾	Award Type	Threshold (\$)	Target (\$)	Maximum (\$)	Threshold (#)	Target (#)	Maximum (#)	(#)	(\$)
	3/1/2024	2/6/2024	Performance Shares				3,929	11,226	22,452		2,507,327
Kevin J. O'Donnell	3/1/2024	2/6/2024	Time-Vested Restricted Shares							11,226	2,507,327
			Annual Incentive Bonus	1,008,900	2,655,000	5,310,000					
	3/1/2024	2/6/2024	Performance Shares				1,321	3,777	7,554		843,593
Robert Qutub	3/1/2024	2/6/2024	Time-Vested Restricted Shares							3,777	843,593
			Annual Incentive Bonus	384,750	1,012,500	2,025,000					
	3/1/2024	2/6/2024	Performance Shares				1,419	4,057	8,114		906,131
Ross A. Curtis	3/1/2024	2/6/2024	Time-Vested Restricted Shares							4,057	906,131
			Annual Incentive Bonus	413,250	1,087,500	2,175,000					
	3/1/2024	2/6/2024	Performance Shares				1,370	3,917	7,834		874,862
David Marra	3/1/2024	2/6/2024	Time-Vested Restricted Shares							3,917	874,862
			Annual Incentive Bonus	513,000	1,350,000	2,700,000					
	3/1/2024	2/6/2024	Performance Shares				822	2,350	4,700		524,873
Shannon L. Bender	3/1/2024	2/6/2024	Time-Vested Restricted Shares							2,350	524,873
			Annual Incentive Bonus	342,000	900,000	1,800,000					

- (1) On February 6, 2024, the Governance and Human Capital Committee approved annual long-term incentive awards for our named executive officers pursuant to the 2016 LTI Plan. In accordance with our practice, these equity-based awards were granted on March 1, 2024.
- The amounts reported in these columns represent estimated possible payouts of annual incentive bonuses in respect of 2024, assuming threshold achievement, target achievement and maximum achievement of the applicable performance metrics. These annual incentive bonuses were paid in March 2025 and the actual amounts paid to our named executive officers are included in the 2024 Summary Compensation Table in the "Non-Equity Incentive Plan Compensation" column. See "Annual Incentive Bonus" above for a detailed description of our annual incentive bonus program.
- The amounts reported in these columns represent awards of performance shares made pursuant to the 2016 LTI Plan. These awards are scheduled to vest following the expiration of the service period on December 31, 2026. Vesting of the awards is also subject to the Governance and Human Capital Committee's determination of change in book value per common share plus change in accumulated dividends and underwriting expense ratio rank compared to peers. These columns represent the number of performance shares that vest at threshold achievement, target achievement and maximum achievement of the performance metrics. At or below the threshold performance level, no shares will vest. See "Long-Term Incentives" above for a detailed description of the performance share program.

- (4) The number of time-vested restricted shares and target number of performance shares awarded were computed by dividing the approved grant value by the closing price of our common shares on the date of grant of \$223.35 per common share on March 1, 2024, rounded down to the nearest whole number of shares. See "Long-Term Incentives" above for a detailed description of our equity grant practices.
- The amounts reported in this column represent awards of restricted shares made pursuant to the 2016 LTI Plan that are scheduled to vest in four substantially equal annual installments beginning on March 1, 2025. Dividends are paid currently on time-vested restricted
- The amounts shown in this column represent the grant date fair value of time-vested restricted shares and performance shares granted to our named executive officers in the applicable fiscal year, computed in accordance with FASB ASC Topic 718, excluding the effect of estimated forfeitures. For performance shares, the grant date fair value is based on the probable outcome of the related performance conditions at the time of grant, which reflects the target level of performance. The assumptions made in the valuation of stock awards are discussed in Note 17. (Stock Incentive Compensation and Employee Benefit Plans) of our 2024 Form 10-K. These values do not represent the actual value the recipient will or has received from the award. The terms of the awards are discussed above under "Long-Term Incentives" and the maximum value as of the grant date of performance share awards made in 2024 is included in the footnotes to the 2024 Summary Compensation Table.

2024 Outstanding Equity Awards at Fiscal Year-End Table

The following table sets forth the outstanding equity awards held by our named executive officers as of December 31, 2024.

None of our named executive officers held options during the 2024 fiscal year.

Stock Awards

Name	Grant Date	Number of Shares or Units of Stock That Have Not Vested (#)	Market Value of Shares or Units of Stock That Have Not Vested ⁽¹⁾ (\$)	Equity Incentive Plan Awards: Number of Unearned Shares That Have Not Vested (#)	Equity Incentive Plan Awards: Market Value of Unearned Shares That Have Not Vested ⁽¹⁾ (\$)
	3/1/2021(2)	3,594	894,223	_	_
	3/1/2022(3)	8,617	2,143,996	_	_
	3/1/2023 ⁽⁴⁾	8,659	2,154,446	_	_
	3/1/2024 ⁽⁵⁾	11,226	2,793,141	_	_
Kevin J. O'Donnell	3/1/2022(6)	31,021	7,718,335	_	_
	3/1/2023 ⁽⁷⁾	_	_	23,090	5,745,023
	11/7/2023 ⁽⁸⁾	_	_	69,444	17,278,362
	11/7/2023 ⁽⁹⁾	_	_	23,148	5,759,454
	3/1/2024 ⁽¹⁰⁾	_	_	22,452	5,586,282
	3/1/2021 ⁽²⁾	1,099	273,442	_	_
	3/1/2022 ⁽³⁾	2,792	694,678	_	_
	3/1/2023 ⁽⁴⁾	3,496	869,840	_	_
Daham Outub	3/1/2024 ⁽⁵⁾	3,777	939,755	_	_
Robert Qutub	3/1/2022 ⁽⁶⁾	10,051	2,500,789	_	_
	3/1/2023 ⁽⁷⁾	_	_	9,322	2,319,407
	11/7/2023 ⁽¹⁰⁾	_	_	7,232	1,799,394
	3/1/2024 ⁽¹⁰⁾	_	_	7,554	1,879,511
	3/1/2021 ⁽²⁾	1,168	290,610	_	_
	3/1/2022(3)	3,114	774,794	_	_
	3/1/2023 ⁽⁴⁾	3,820	950,454	_	_
	3/1/2024 ⁽⁵⁾	4,057	1,009,422	_	_
Ross A. Curtis	3/1/2022 ⁽⁶⁾	11,210	2,789,160	_	_
	3/1/2023 ⁽⁷⁾	_	_	10,186	2,534,379
	11/7/2023 ⁽¹⁰⁾	_	_	7,232	1,799,394
	3/1/2024 ⁽¹⁰⁾	_	_	8,114	2,018,844

Stock Awards

Name	Grant Date	Number of Shares or Units of Stock That Have Not Vested (#)	Market Value of Shares or Units of Stock That Have Not Vested ⁽¹⁾ (\$)	Equity Incentive Plan Awards: Number of Unearned Shares That Have Not Vested (#)	Equity Incentive Plan Awards: Market Value of Unearned Shares That Have Not Vested ⁽¹⁾ (\$)
	3/15/2021 ⁽¹¹⁾	1,625	404,316	_	_
	3/14/2022 ⁽¹²⁾	5,325	1,324,913	_	_
	11/8/2022 ⁽¹²⁾	2,758	686,218	_	_
David Marra	3/1/2023 ⁽⁴⁾	2,331	579,976	_	_
David Warra	3/1/2024 ⁽⁵⁾	3,917	974,589	_	_
	3/1/2023 ⁽⁷⁾	_	_	6,214	1,546,105
	11/7/2023 ⁽¹⁰⁾	_	_	7,232	1,799,394
	3/1/2024 ⁽¹⁰⁾	_	_	7,834	1,949,178
	3/1/2021 ⁽²⁾	492	122,415	_	_
	3/1/2022(3)	1,100	273,691	_	_
	3/1/2023(4)	1,727	429,695	_	_
Shannon L. Bender	3/1/2024 ⁽⁵⁾	2,350	584,704	_	_
	3/1/2023 ⁽⁷⁾		_	4,604	1,145,521
	11/7/2023 ⁽¹⁰⁾	_	_	7,232	1,799,394
	3/1/2024 ⁽¹⁰⁾	_	_	4,700	1,169,407

- (1) These amounts were determined based on the closing price of our common shares of \$248.81 on December 31, 2024.
- Unvested portion remaining from an award of time-vested restricted shares granted under the 2016 LTI Plan that vested in four substantially equal installments on March 1, 2022, 2023, 2024 and 2025.
- Unvested portion remaining from an award of time-vested restricted shares granted under the 2016 LTI Plan that vested or will vest in four substantially equal installments on March 1, 2023, 2024, 2025 and 2026.
- Unvested portion remaining from an award of time-vested restricted shares granted under the 2016 LTI Plan that vested or will vest in four substantially equal installments on March 1, 2024, 2025, 2026 and 2027.
- Unvested portion remaining from restricted shares granted under the 2016 LTI Plan that vested or will vest in four substantially equal installments on March 1, 2025, 2026, 2027 and 2028.
- Performance shares granted under the 2016 LTI Plan which vested at the end of the service period on December 31, 2024 and following the Governance and Human Capital Committee's determination of average change in book value per common share plus change in accumulated dividends over the three-year performance period and three-year average underwriting expense ratio rank versus peers. Because all performance periods are complete, the number of shares earned are reported in the "Equity Incentive Plan Awards: Number of Unearned Shares That Have Not Vested" column based on achieving the actual performance of 180.0% of the target number of performance shares.
- (7) Performance shares granted under the 2016 LTI Plan which vest at the end of the service period on December 31, 2025 and following the Governance and Human Capital Committee's determination of average change in book value per common share plus change in accumulated dividends over the three-year performance period and three-year average underwriting expense ratio rank versus peers. As a result of our performance for the service period to date being between target and maximum, in accordance with SEC rules, the number of unearned performance shares is reported in the "Equity Incentive Plan Awards: Number of Unearned Shares That Have Not Vested" column based on achieving the maximum number of performance shares that may be earned for the three-year performance period.
- Performance shares granted under the 2016 LTI Plan which vest at the end of the service period on December 31, 2026 and following the Governance and Human Capital Committee's determination of average growth in tangible book value per share plus accumulated dividends over a four-year performance period (January 1, 2023 to December 31, 2026). As a result of our performance for the service period to date being between target and maximum, in accordance with SEC rules, the number of unearned performance shares is reported in the "Equity Incentive Plan Awards: Number of Unearned Shares That Have Not Vested" column based on achieving the maximum number of performance shares that may be earned for the three-year performance period.
- Restricted shares granted under the 2016 LTI with vesting tied to Mr. O'Donnell's execution of certain management-related performance objectives over a five-year performance period, with 50% eligible for vesting on November 15, 2027 and the remaining 50% eligible for vesting on November 15, 2028.
- (10) Performance shares granted under the 2016 LTI Plan which vest at the end of the service period on December 31, 2026 and following the Governance and Human Capital Committee's determination of average change in book value per common share plus change in accumulated dividends over the three-year performance period and three-year average underwriting expense ratio rank versus peers. As

- a result of our performance for the service period to date being between target and maximum, in accordance with SEC rules, the number of unearned performance shares is reported in the "Equity Incentive Plan Awards: Number of Unearned Shares That Have Not Vested" column based on achieving the maximum number of performance shares that may be earned for the three-year performance period.
- (11) Unvested portion remaining from an award of time-vested restricted shares granted under the 2016 LTI Plan that vested in four substantially equal installments on February 15, 2022, 2023, 2024 and 2025.
- Unvested portion remaining from an award of time-vested restricted shares granted under the 2016 LTI Plan that vested or will vest in four substantially equal installments on February 15, 2023, 2024, 2025 and 2026.

2024 Option Exercises and Stock Vested Table

The following table sets forth information concerning the vesting of restricted shares and performance shares held by our named executive officers during 2024. There were no options outstanding or exercised by any named executive officers during the 2024 fiscal year.

Name	Number of Shares Acquired on Vesting (#)	Value Realized on Vesting ⁽¹⁾ (\$)
Kevin J. O'Donnell	41,529	9,604,600
Robert Qutub	13,238	3,057,289
Ross A. Curtis	14,166	3,270,872
David Marra	10,134	2,361,551
Shannon L. Bender	1,617	361,157

The value realized on vesting is calculated by multiplying the number of common shares acquired on vesting by the closing price of our common shares on the vesting date.

Potential Payments Upon Termination or Change in Control

Severance Payments and Benefits for Named Executive Officers

We have entered into employment agreements with each of our named executive officers, with the agreements for Messrs. Qutub, Curtis, and Marra, and Ms. Bender having a one-year term that extends automatically absent 30 days' notice (for Messrs. Qutub and Curtis) or 90 days' notice (for Mr. Marra and Ms. Bender,) by either party of such party's intent not to renew the term. Mr. O'Donnell's employment agreement provides that his term of employment currently runs for a one-year term from July 1 each year and extends automatically for an additional year on an annual basis absent 180 days' notice by either party of such party's intent not to renew the term.

Pursuant to their employment agreements, our named executive officers would have been entitled to certain payments and benefits upon certain qualifying terminations of their employment relationships with us occurring on December 31, 2024. A named executive officer's employment relationship may be terminated for any of the following reasons: (i) the executive's death or disability; (ii) by us with or without cause (as defined in the applicable executive's agreement); (iii) by the executive with or without good reason (as defined in the applicable executive's agreement); and (iv) after expiration of the term of employment following notice of non-extension by us or by the executive. No benefits are payable upon a termination by us for cause.

Upon the termination of a named executive officer's employment by the Company occurring on December 31, 2024 (other than a termination by us for cause), and subject to the execution of a mutual general release of claims (if requested by us), the executive would have become entitled to a combination of the following benefits:

- (i) an amount equal to a percent (the "Installment Percent") of the executive's annual salary and the greater of (x) their target bonus and (y) their actual bonus for the year of termination (the "Bonus Amount"), to be paid in installments over the 12-month period following the termination of employment, provided that in the case of termination due to disability the executive is only eligible for the Installment Percent with respect to base salary;
- (ii) subject to the executive's compliance with non-competition and other post-termination obligations, a lump sum payment equal to a percent (the "Lump Sum Percent") of their annual salary and the Bonus Amount to be paid at the end of the 12-month period following the termination of employment, provided that in the case of termination due to disability the executive is only eligible for the Lump Sum Percent with respect to base salary;
- (iii) a pro rata annual bonus (at target) based on the number of days elapsed in the year of termination through the date of termination;
- (iv) continuation of health benefits for the executive and their covered dependents for up to 12 months following termination of employment; and
- (v) vesting of certain equity awards granted under our stock incentive plans, as described further below.

The Installment Percent and Lump Sum Percent for Mr. O'Donnell are 150% and 50%, respectively, while the Installment Percent and Lump Sum Percent for each of the other named executive officers are 75% and 25%, respectively. In the event that a qualifying termination (e.g., a termination by us without cause or a termination by the executive for good reason) occurs within 12 months following a change in control, the Installment Percent and Lump Sum Percent are 150% and 50%, respectively, for each of the named executive officers. In addition, in the case Messrs. Qutub, Curtis or Marra and Ms. Bender elect not to extend their agreement or they resign without good reason, they will be entitled to the Installment Percent and Lump Sum Percent with respect to their base salary only as well as continuation of health benefits in the event we elect to extend the non-competition covenant for up to 12 months beyond their termination date.

For Mr. O'Donnell, a portion of the contractually provided severance benefits described above in clauses (i) (Installment Percent of salary) and (ii) (Lump Sum Percent of salary), which we view as consideration for the restrictive covenants contained in the employment agreements (referred to as "non-compete consideration"), was paid to him in the form of yearly pre-payments and a lump sum payment made on December 31, 2017, pursuant to the terms of his employment agreement. Mr. O'Donnell's employment agreement provides that all pre-payments received and the lump sum payment made on December 31, 2017 are subject to clawback and forfeiture in the event Mr. O'Donnell ceases to comply with the terms and conditions of his employment agreement, including the non-competition and non-interference covenants described below, and also provides us with a right to set off against other amounts owing to him should he engage in certain activities that are detrimental to us after the payment of any pre-payments or the lump sum payment made on December 31, 2017.

For Mr. Marra, a portion of the contractually provided severance benefits described above in clauses (i) (Installment Percent of salary) and (ii) (Lump Sum Percent of salary) was also pre-paid to him in the form of yearly pre-payments and a lump sum payment under his prior employment agreement, and continues to be prepaid to him each calendar year pursuant to his current employment agreement, in an amount equal to the excess (if any) of Mr. Marra's base salary in effect at the end of the immediately preceding calendar year over Mr. Marra's base salary in effect at the end of the second immediately preceding calendar year. All prepaid severance made to Mr. Marra (including pursuant to his prior employment agreement) is subject to repayment if Mr. Marra is terminated for cause or fails to comply with his employment agreement.

Components of Severance Benefits

	By Us Without Cause	By Executive for Good Reason	Retirement	Death ⁽¹⁾	Disability	By Executive Without Good Reason ⁽²⁾	Our Non- Extension of Agreement	Executive's Non-Extension of Agreement ⁽²⁾
Installment Percent of Salary	•	•			•	•	•	•
Installment Percent of Bonus	•	•					•	
Lump Sum Percent of Salary	•	•			•	•	•	•
Lump Sum Percent of Bonus	•	•					•	
Pro Rata Bonus	•	•		•	•		•	
Continuation of Benefits	•	•			•	•	•	•
Vesting of Awards	(3)	(3)	•	•	•		(3)	

- (1) In addition to the benefits above and as noted in the "2024 Summary Compensation Table," we pay premiums on behalf of our named executive officers with respect to life insurance coverage under our health and benefits plans. The death benefit is up to a maximum of \$2.0 million for Bermuda-based employees and up to a maximum of \$750,000 for U.S.-based employees.
- (2) With respect to Messrs. Qutub, Curtis and Marra and Ms. Bender, these benefits will be provided only to the extent we elect to extend the non-competition covenant for up to 12 months beyond the termination date.
- Each named executive officer's employment agreement provides for this accelerated vesting, which applies to all time-vested awards (i.e., restricted shares). For each named executive officer, a termination by the executive without "good reason" will qualify as a "retirement" if the executive's employment is terminated by the executive following the later of the date on which (i) the sum of the executive's age and years of service with the Company equals 65 and (ii) the executive has first completed five years of service with the Company.

Death Benefits

We pay premiums on behalf of our named executive officers with respect to life insurance coverage under our health and benefits plans. The death benefit equals four times the named executive officer's annual salary up to a maximum of \$2.0 million for Bermuda-based employees and two times the named executive officer's annual salary up to a maximum of \$750,000 for U.S.-based employees. In addition, in the event of the executive officer's death, the executive officer's estate would receive a pro rata annual bonus (at target) based on the number of days elapsed in the year of termination through the date of termination. Our named executive officers are also eligible to receive the vesting of certain of their equity awards in the event of death, as described below.

Treatment of Equity Awards Upon a Termination of Employment or Change in Control

Pursuant to each named executive officer's employment agreement, all unvested time-vested equity awards (which currently consists of all of their unvested restricted shares, including the portion of Mr. O'Donnell's performance recognition award tied to management-related objectives) would vest in full upon such executive's death, a termination due to such executive's disability, a voluntary termination by such executive for good reason, an involuntary termination of such executive without cause or a non-renewal of the agreement by us.

Awards granted under the 2016 LTI Plan are subject to "double-trigger" vesting and, therefore, awards that are assumed or substituted in connection with a change in control will accelerate only if a participant experiences a qualifying termination within two years following the change in control, provided that awards are subject to accelerated vesting in the event of a change in control in which the awards are not assumed by the acquiror.

The following table sets forth the treatment of our outstanding performance shares, including performance recognition awards other than the portion of Mr. O'Donnell's tied to management-related objectives, upon certain termination events and a change in control. Other than as set forth in the table, performance shares that remain unvested as of any termination of employment will be forfeited.

Death; Disability; By Us Without Cause; By Executive for Good Reason; Retirement(1)

Change in Control

Shares as to which the Performance Period Has Ended

Full vesting and waiver of remaining service condition.

Remain outstanding until the completion of the remaining service period, subject to acceleration upon a qualifying termination within two years following a change in control.

Shares Remaining Subject to Performance Vesting

Remain outstanding until the completion of the performance period, and vest based on the actual level of attainment of the applicable performance goals.

Performance shares that are assumed or substituted in connection with a change in control remain outstanding until the completion of the performance and service periods, subject to acceleration upon a qualifying termination within two years following a change in control, and vest based on the actual level of attainment of the applicable performance goals. Performance shares that are not assumed or substituted in connection with a change in control are subject to acceleration based on the total shareholder return achieved as of the date of a change in control.

(1) A termination by the executive without "good reason" will qualify as a "retirement" if the executive's employment is terminated by the executive following the later of the date on which (i) the sum of the executive's age and years of service with the Company equals 65 and (ii) the executive has first completed five years of service with the Company.

Restrictive Covenants

Under the named executive officers' employment agreements, during the term of employment and for 12 months following any termination of employment, each executive is subject to non-interference covenants and each executive is also subject to noncompetition covenants; provided that, for Messrs. Qutub, Curtis and Marra and Ms. Bender only, the non-competition covenant will extend beyond a termination without good reason or due to an employee non-renewal only to the extent that we elect to pay such executive the Installment Percent and Lump Sum Percent of salary (or prorated portion thereof for an extension for a period of less than 12 months). Generally, the non-competition covenant prevents the executive from engaging in activities competitive with our business or the business of our affiliates, and the non-interference covenant prevents the executive from soliciting or hiring our employees or those of our affiliates or service providers and from inducing any of our customers, suppliers, licensees or other business relations or those of our affiliates, to cease doing business with, or reduce the amount of business conducted with, us or our affiliates, or in any other manner interfering with our relationship with such parties. The named executive officers' employment agreements also contain standard confidentiality and invention assignment provisions as well as indemnification protection generally to the fullest extent permitted by Bermuda law, except in certain limited

Estimated Payments and Benefits Upon Termination or Change in Control

The estimated payments and benefits that would be provided to our named executive officers in the circumstances described above in the event that such circumstances occurred on December 31, 2024, are set forth in the table below, using the closing price of our common shares of \$248.81 on December 31, 2024. In addition, because the estimated payments are calculated by assuming a termination on December 31, 2024, the pro rata bonus amounts in the table reflect an accrual for a full calendar year. Actual amounts payable following a termination or change in control could differ significantly from the amounts shown and depending on the particular facts and circumstances. In addition, because the information in the table is as of December 31, 2024, it includes the accelerated vesting of certain awards that vested following year-end and prior to the date of this proxy statement.

Name	Benefit	Before Change in Control Termination without Cause or for Good Reason or Non-Extension by the Company (\$)	After Change in Control Termination without Cause or for Good Reason or Non-Extension by the Company (\$)	Non-Extension by Executive (\$)	Executive Resignation without Good Reason (\$)	Death (\$)	Disability (\$)
	Salary ⁽¹⁾	1,360,000	1,360,000	_	_	_	1,360,000
	Bonus	12,000,600	12,000,600	2,655,000	_	2,655,000	2,655,000
Kevin J.	Accelerated Vesting of Awards ⁽²⁾	35,768,428	35,768,428	_	_	35,768,428	35,768,428
Kevin J. O'Donnell	Life Insurance	_	_	_	_	2,000,000	_
	Continuation of Health Benefits	82,370	82,370	54,913	54,913	_	54,913
	Total:	49,211,398	49,211,398	2,709,913	54,913	40,423,428	39,838,341
	Salary ⁽¹⁾	675,000	1,350,000	675,000	675,000	_	675,000
	Bonus	2,794,500	4,576,500	1,012,500	_	1,012,500	1,012,500
Robert	Accelerated Vesting of Awards ⁽²⁾	8,277,660	8,277,660	_	_	8,277,660	8,277,660
Qutub	Life Insurance	_	_	_	_	795,000	_
	Continuation of Health Benefits	54,913	54,913	54,913	54,913	_	54,913
	Total:	11,802,073	14,259,073	1,742,413	729,913	10,085,160	10,020,073
	Salary ⁽¹⁾	725,000	1,450,000	725,000	725,000	_	725,000
	Bonus	3,001,500	4,915,500	1,087,500	_	1,087,500	1,087,500
Ross A.	Accelerated Vesting of Awards ⁽²⁾	8,990,749	8,990,749	_	_	8,990,749	8,990,749
Curtis	Life Insurance	_	_	_		2,000,000	_
	Continuation of Health Benefits	54,913	54,913	54,913	54,913	_	54,913
	Total:	12,772,162	15,411,162	1,867,413	779,913	12,078,249	10,858,162
	Salary ⁽¹⁾	200,000	1,100,000	200,000	200,000	_	200,000
	Bonus	3,726,000	6,102,000	1,350,000		1,350,000	1,350,000
David	Accelerated Vesting of Awards ⁽²⁾	6,617,351	6,617,351	_	_	6,617,351	6,617,351
Marra	Life Insurance	_	_	_		750,000	_
	Continuation of Health Benefits	141	141	141	141	_	141
	Total:	10,543,492	13,819,492	1,550,141	200,141	8,717,351	8,167,492
	Salary ⁽¹⁾	600,000	1,200,000	600,000	600,000	_	600,000
	Bonus	2,484,000	4,068,000	900,000	_	900,000	900,000
Shannon L.	Accelerated Vesting of Awards ⁽²⁾	3,467,665	3,467,665	_	_	3,467,665	3,467,665
Bender	Life Insurance	_	_	_	_	795,000	
	Continuation of Health Benefits	54,913	54,913	54,913	54,913		54,913
	Total:	6,606,578	8,790,578	1,554,913	654,913	5,162,665	5,022,578

⁽¹⁾ Consistent with the termination provisions of the named executive officers' employment agreements, amounts shown under "Salary" are based on multiples (as set forth in each of the named executive officers' respective employment agreement) of the salaries in effect as of

December 31, 2024, less the value of the non-compete consideration that was paid to Mr. O'Donnell on December 31, 2017 and certain yearly pre-payments that were paid to Messrs. O'Donnell and Marra, previously. Please see the narrative discussion above for details on the payments and benefits to which the named executive officer would be entitled upon a termination of employment.

- Please see the narrative discussion above under "Treatment of Equity Awards Upon a Termination of Employment or Change in Control" for more detail. The amount shown for Accelerated Vesting of Awards represents the sum of:
 - the value of restricted share awards that had not yet vested as of December 31, 2024, based on the closing price of \$248.81 per common share value on December 31, 2024; and
 - the value of performance shares that had not yet vested as of December 31, 2024, based on the target number of performance shares for performance periods beginning on or after January 1, 2025 and on the actual number of performance shares earned for performance periods ending on or before December 31, 2024 and the closing price of \$248.81 per common share value on December 31, 2024.

Pay Ratio Disclosure

To identify our median employee, we determined the sum of 2024 base salary, target annual incentive bonus or spot bonus and target long-term cash or equity-based incentive award value for each individual, excluding Mr. O'Donnell, who was employed by us on December 31, 2023. We are using the same median employee for our 2024 pay ratio calculation as we used in 2023, as we believe that there have been no changes to our employee population or employee compensation arrangements that we reasonably believe would result in a significant change to our pay ratio disclosure. As of December 31, 2023, we employed 931 people worldwide. For our employees who were paid in currency other than U.S. dollars, these amounts were converted into U.S. dollars at the applicable exchange rate on December 31, 2023. We included all employees, whether full-time or part-time. We annualized the compensation for full-time and part-time employees that were not employed by us for all of 2023. We did not make cost-of-living adjustments or any other assumptions, adjustments or estimates. We believe we are using a consistently applied compensation measure that reasonably reflects the annual compensation of our employees, as base salary, annual incentive bonus or spot bonus and long-term cash or equity-based incentive awards generally comprise nearly all of the annual compensation of our employees.

Furthermore, a majority of our employees receive annual long-term cash or equity-based incentive awards and participate in our bonus program, and the actual amount of the bonus paid is generally determined using a formula applied consistently to each employee's target bonus amount.

The following table sets forth the ratio of Mr. O'Donnell's annual total compensation as reported in the 2024 Summary Compensation Table to the annual total compensation of our median employee, calculated in accordance with the Summary Compensation Table rules, for the 2024 fiscal year:

	Annual Total Compensation
Kevin J. O'Donnell	\$11,537,955
President and Chief Executive Officer	
Median Employee	\$269,231
Ratio	42.9:1

Pay Versus Performance

Pursuant to Section 953(a) of the Dodd-Frank Wall Street Reform and Consumer Protection Act and Item 402(v) of Regulation S-K, the "Pay Versus Performance Table" (set forth below) is required to include "Compensation Actually Paid," as calculated per SEC disclosure rules, to the Company's PEO and the Company's non-PEO named executive officers, as noted below. "Compensation Actually Paid" represents a required calculation of compensation that differs significantly from the "2024 Summary Compensation Table" calculation of compensation, the named executive officers' realized or earned compensation, as well as from the way in which the Governance and Human Capital Committee views annual compensation decisions, as discussed in the "Compensation Discussion and Analysis" section.

The amounts in the table below are calculated in accordance with SEC rules and do not represent amounts actually earned or realized by named executive officers, including with respect to equity awards which remain subject to forfeiture if the vesting conditions are not satisfied. For example, the "Compensation Actually Paid" in fiscal year 2023 included the 2023 performance recognition awards, even though such awards remain subject to vesting conditions and Mr. O'Donnell's 2023 performance recognition awards are not scheduled to fully vest until November 15, 2028 and the 2023 performance recognition awards for the other named executive officers are not scheduled to vest until December 31, 2026.

			Average Summary Compensation Table Total for	Average	Value of Initia			Change in Book Value Per Share
	Summary		Non-PEO	to Non-PEO		Peer Group		Plus Change
	Compensation	Compensation	Named	Named	Total	Total		in
	Table Total for	Actually Paid	Executive	Executive	Shareholder	Shareholder	Net Income	Accumulated
(4)	PEO	to PEO	Officers	Officers	Return	Return	(\$)	Dividends ⁽⁶⁾
Year ⁽¹⁾	(\$) ⁽²⁾	(\$) ⁽³⁾	(\$) ⁽²⁾	(\$) ⁽³⁾	(\$)	(\$) ⁽⁵⁾	(in thousands)	(%)
2024	11,537,955	27,602,616	4,527,793	7,400,905	132.31	214.39	1,834,985	19.4 %
2023	23,647,253	30,097,370	4,901,470	5,976,242	103.56	160.50	3,620,127	59.3 %
2022	10,130,622	10,086,031	3,373,344	3,575,079	96.58	144.67	(1,159,816)	(19.7)%
2021	8,908,774	8,210,429	2,963,222	2,784,054	87.91	126.01	(103,440)	(3.5)%
2020	9,573,736	5,911,812	3,429,817	2,394,301	85.30	105.39	993,058	16.0 %

- (1) Kevin J. O'Donnell has served as our principal executive officer for the entirety of 2020, 2021, 2022, 2023 and 2024. Our other named executive officers for the applicable years were as follows:
 - 2024: Robert Qutub; Ross A. Curtis; David Marra; and Shannon L. Bender
 - 2023: Robert Qutub; Ross A. Curtis; David Marra; Shannon L. Bender; and Ian D. Branagan
 - 2022: Robert Qutub; Ross A. Curtis; Ian D. Branagan; and Sean Brosnan
 - 2021: Robert Qutub; Ross A. Curtis; Ian D. Branagan; and Sean Brosnan
 - 2020: Robert Qutub; Ross A. Curtis; Ian D. Branagan; and Stephen H. Weinstein
- Amounts reported in this column represent (i) the total compensation reported in the "Summary Compensation Table" for the applicable year in the case of Mr. O'Donnell and (ii) the average of the total compensation reported in the "Summary Compensation Table" for the applicable year for our other named executive officers for the applicable year.
- To calculate the compensation actually paid ("CAP"), adjustments were made to the amounts reported in the "Summary Compensation Table" for the applicable year. A reconciliation of the adjustments for Mr. O'Donnell and for the average of the other named executive officers is set forth following the footnotes to this table.
- Pursuant to rules of the SEC, the comparison assumes \$100 was invested on December 31, 2019. Historic stock price performance is not necessarily indicative of future stock price performance.
- The TSR peer group consists of the S&P 1500 Property & Casualty Insurance Index, an independently prepared index that includes companies in the property and casualty insurance industry (and which is used for the Company's stock performance chart in the annual report).
- As noted in "Compensation Discussion and Analysis," the Governance and Human Capital Committee selected change in book value per common share plus change in accumulated dividends as a key metric for evaluating and rewarding management's performance in the 2024 incentive program design. This measure is used to determine the vesting of 75% of the performance share awards, the most heavily weighted component of our executive compensation program.

Reconciliation of CAP Adjustments

CAP Adjustments – Kevin J. O'Donnell

						Plus/(Minus)	Minus Fair		
						Change in	Value as of		
						Fair Value as	Prior Fiscal		
						of Vesting	Year-End of		
					Plus Fair	Date of Stock	Stock		
			Plus Fair		Value at	Awards	Awards		
			Value at		Vesting of	Granted in	Granted in		
			Fiscal Year-	Plus/(Minus)	Stock	Prior Years	Prior Fiscal	Plus	
			End of	Change in	Awards	for which	Years that	Dollar	
		Minus	Outstanding	Fair Value of		Applicable	Failed to	Value of	
		Grant Date	and	Outstanding	Fiscal	Vesting	Meet	Dividends	
		Fair Value	Unvested	and	Year that	Conditions	Applicable	Paid	
		of Stock	Stock	Unvested	Vested	Were	Vesting	During	
	Summary	Awards	Awards	Granted in	During	Satisfied	Conditions	the Year	Equals
	Compensation	Granted in	Granted in	Prior Fiscal	Fiscal	During Fiscal	During	on Stock	Compensation
	Table Total	Fiscal Year	Fiscal Year	Years	Year	Year	Fiscal Year	Awards	Actually Paid
Year	(\$) ^(a)	(\$) ^(b)	(\$) ^(c)	(\$) ^(d)	(\$) ^(e)	(\$) ^(f)	(\$) ^(g)	(\$) ^(h)	(\$)
2024	11,537,955	(5,014,654)	6,843,195	12,076,407	_	2,073,532	_	86,181	27,602,616
2023	23,647,253	(17,014,841)	17,338,993	4,940,668	_	1,123,167	_	62,130	30,097,370
2022	10,130,622	(5,014,750)	6,350,040	740,992	_	(372,333)	(1,806,074)	57,534	10,086,031
2021	8,908,774	(4,674,712)	4,867,899	165,907	_	(19,819)	(1,208,330)	170,710	8,210,429
2020	9,573,736	(4,674,754)	4,549,106	(2,015,955)	_	(779,437)	(896,109)	155,225	5,911,812

CAP Adjustments - Other Non-PEO Named Executive Officers (Average)

						1 140/(11111140)	minuo i an		
						Change in	Value as of		
						Fair Value as	Prior Fiscal		
						of Vesting	Year-End of		
					Plus Fair	Date of Stock	Stock		
			Plus Fair		Value at	Awards	Awards		
			Value at		Vesting of	Granted in	Granted in		
			Fiscal Year-	Plus/(Minus)	Stock	Prior Years	Prior Fiscal	Plus	
		Minus	End of	Change in	Awards	for which	Years that	Dollar	
		Grant Date	Outstanding	Fair Value of	Granted in	Applicable	Failed to	Value of	
		Fair Value	and	Outstanding	Fiscal	Vesting	Meet	Dividends	
		of Stock	Unvested	and	Year that	Conditions	Applicable	Paid	
		Awards	Stock	Unvested	Vested	Were	Vesting	During	
	Summary	Granted in	Awards	Granted in	During	Satisfied	Conditions	the Year	Equals
	Compensation	Fiscal	Granted in	Prior Fiscal	Fiscal	During Fiscal	During Fiscal	on Stock	Compensation
	Table Total	Year	Fiscal Year	Years	Year	Year	Year	Awards	Actually Paid
Year	(\$) ^(a)	(\$) ^(b)	(\$) ^(c)	(\$) ^(d)	(\$) ^(e)	(\$) ^(f)	(\$) ^(g)	(\$) ^(h)	(\$)
2024	4,527,793	(1,574,730)	2,148,938	1,840,926	_	440,045	_	17,933	7,400,905
2023	4,901,470	(2,308,267)	2,318,756	545,113	170,752	330,142	_	18,276	5,976,242
2022	3,373,344	(1,446,571)	1,831,753	208,920	_	(122,955)	(287,819)	18,407	3,575,079
2021	2,963,222	(1,267,789)	1,320,181	45,919	_	(10,064)	(302,207)	34,792	2,784,054
2020	3,429,817	(1,636,096)	1,418,051	(488,150)	174,070	(296,553)	(250,841)	44,003	2,394,301

Plus/(Minus)

Minus Fair

⁽a) Represents Total Compensation as reported in the Summary Compensation Table for the indicated fiscal year. With respect to the CAP Adjustments - Other Non-PEO Named Executive Officer table, amounts shown represent averages. See footnote 1 for a list of the named executive officers included in the average for each indicated fiscal year.

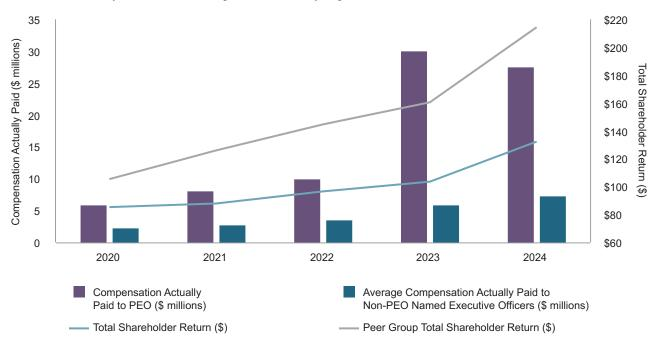
Represents the grant date fair value of the stock awards granted during the indicated fiscal year, computed in accordance with the methodology used for financial reporting purposes.

- (c) Represents the fair value as of the indicated fiscal year-end of the outstanding and unvested stock awards granted during such fiscal year, computed in accordance with the methodology used for financial reporting purposes and, for awards subject to performance-based vesting conditions, based on the probable outcome of such performance-based vesting conditions as of the last day of the fiscal year.
- Represents the change in fair value during the indicated fiscal year of the outstanding and unvested stock awards held by the applicable named executive officer as of the last day of the indicated fiscal year, computed in accordance with the methodology used for financial reporting purposes and, for awards subject to performance-based vesting conditions, based on the probable outcome of such performance-based vesting conditions as of the last day of the fiscal year.
- Represents the fair value at vesting of the stock awards that were granted and vested during the indicated fiscal year, computed in accordance with the methodology used for financial reporting purposes.
- Represents the change in fair value, measured from the prior fiscal year-end to the vesting date, of each stock award that was granted in a prior fiscal year and which vested during the indicated fiscal year, computed in accordance with the methodology used for financial reporting purposes.
- Represents the fair value as of the last day of the prior fiscal year of the stock awards that were granted in a prior fiscal year and which failed to meet the applicable vesting conditions in the indicated fiscal year, computed in accordance with the methodology used for financial reporting purposes.
- Represents the aggregate value of dividends paid on outstanding and unvested stock awards.

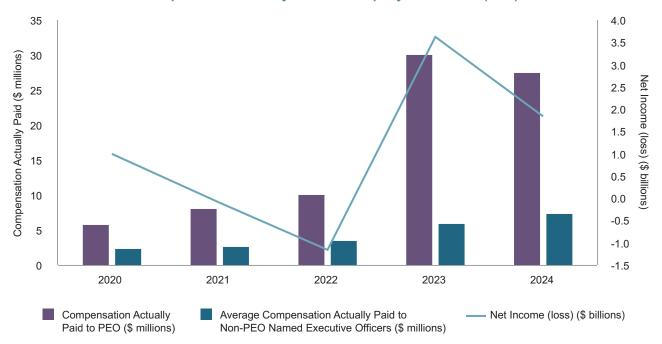
Relationship Between Pay and Performance

Below is a description of the relationships between executive compensation actually paid by us to the PEO and the average of the executive compensation actually paid to the named executive officers other than the PEO, and the cumulative total shareholder return; net income (loss); and change in book value per share plus change in accumulated dividends. As described in "Compensation Discussion and Analysis," our executive compensation program is heavily weighted towards longterm incentive awards that are settled in stock. Given this weighting towards long-term incentives, our compensation actually paid is less impacted by our net income and change in book value per share plus change in accumulated dividends and most greatly impacted by changes in our stock price.

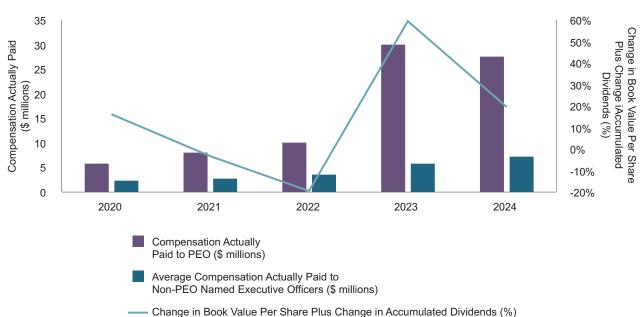
Compensation Actually Paid vs Company and Index Total Shareholder Return



Compensation Actually Paid vs Company Net Income (loss)



Compensation Actually Paid vs Change in Book Value Per Share Plus Change in Accumulated **Dividends**



Performance Measures Used to Link Company Performance and Compensation Actually Paid to the Named Executive Officers

The following is a list of financial performance measures, which in our assessment represent the most important financial performance measures used by us to link our performance to compensation actually paid to the named executive officers for fiscal 2024. Please see "Compensation Discussion and Analysis" for a further description of these metrics and how they are used in our executive compensation program.

- · Change in book value per share plus change in accumulated dividends
- Adjusted Operating ROE
- · Combined ratio
- · Gross premiums written
- · Underwriting expense ratio

Equity Compensation Plan Information

The information set forth in the table below is as of December 31, 2024:

Plan Category	Number of securities to be issued upon exercise of outstanding options, warrants, and rights ⁽¹⁾ (a)	Weighted-average exercise price of outstanding options, warrants, and rights (\$) (b)	remaining available for future issuance under equity compensation plans (excluding securities reflected in column (a)) (c)
Equity compensation plans approved by shareholders ⁽²⁾	_	_	829,935
Equity compensation plans not approved by shareholders	_	_	_
Total	_	_	829,935

⁽¹⁾ As of December 31, 2024, there were no outstanding options. A total of 1,043,601 unvested restricted shares (including both time-vested restricted shares and performance shares) were excluded from column (a) as those shares are considered issued at the time of grant. Unvested restricted shares were also excluded from column (c) as they are no longer available for future issuance.

Plans previously approved by the shareholders include the 2016 LTI Plan.

Audit Matters

PROPOSAL 3

Approval of the Appointment of Independent Registered Public Accounting Firm and Referral of the Determination of the Auditor's Remuneration to the Board



The Audit Committee and the Board of Directors unanimously recommend that shareholders vote FOR the approval of the appointment of PricewaterhouseCoopers Ltd. as our independent registered public accounting firm for the 2025 fiscal year and the referral of the determination of the auditor's remuneration to the Board.

Overview of Proposal

The Audit Committee evaluates the performance of our independent registered public accounting firm each year and determines whether to reengage them or consider other firms. In doing so, the Audit Committee considers the auditor's service quality and efficiency, capability, technical expertise and knowledge of our operations and industry. In addition, the Audit Committee is involved in the selection of our independent registered public accounting firm's lead engagement partner and ensures that the mandated rotation of the lead partner occurs routinely. Upon recommendation of the Audit Committee, the Board has appointed PricewaterhouseCoopers Ltd. to serve as our independent registered public accounting firm for the 2025 fiscal year. We have engaged PricewaterhouseCoopers Ltd. in this capacity since 2022.

A representative of PricewaterhouseCoopers Ltd. is expected to attend the Annual Meeting. The representative will have an opportunity to make a statement if the representative so desires and will be available to respond to appropriate questions from shareholders.

Recommendation and Vote

In accordance with Bermuda law, our shareholders have the authority to approve the appointment of our independent registered public accounting firm and a proposal will be submitted to the shareholders at the Annual Meeting for approval of the appointment of PricewaterhouseCoopers Ltd. Shareholders at the Annual Meeting will also be asked to vote to refer the determination of the auditor's remuneration to the Board. Approval of this proposal requires the affirmative vote of a majority of the votes cast at the Annual Meeting and entitled to vote thereon.

Principal Accountant Fees and Services

The following table summarizes the aggregate fees billed by PricewaterhouseCoopers Ltd. during our 2024 and 2023 fiscal years.

Type of Fees	Fiscal 2024 (\$)	Fiscal 2023 (\$)
Audit Fees	8,426,188	9,460,322
Audit-Related Fees	74,675	74,675
Tax Fees	271,548	368,473
All Other Fees	9,950	11,830
Total	8,782,361	9,915,300

Audit Fees. Audit fees for 2024 and 2023 consist of fees for (a) the audit of our annual financial statements, (b) review of our quarterly financial statements, (c) statutory audits, and (d) assistance with and review of documents filed with the SEC (including comfort letters and consents).

Audit-Related Fees. Audit-related fees for both 2024 and 2023 principally related to audits of our employee benefits plans.

Tax Fees. Tax fees for 2024 and 2023 consisted of fees related to (a) tax compliance services, (b) transfer pricing services, and (c) other tax consulting services.

All Other Fees. All other fees for 2024 consisted of (a) the provision of certain software and (b) a compensation benchmarking study. All other fees for 2023 consisted of fees related to (a) the provision of certain software and (b) a compensation benchmarking study.

Pre-Approval Policies and Procedures

The Audit Committee is responsible for managing our relationship with our independent auditor. The Audit Committee has the sole authority to appoint and engage our auditor, subject to approval and ratification by the shareholders. The Audit Committee regularly reviews the auditor's work plan, bills, and work product.

The Audit Committee must pre-approve all audit services and permitted non-audit services performed for us by our auditor, subject to the de minimis exceptions for non-audit services described in Section 10A(i)(1)(B) of the Exchange Act that are approved by the Audit Committee prior to the completion of the audit. The Audit Committee may delegate the authority to grant pre-approvals of audit and permitted non-audit services to a subcommittee of its members, provided that decisions of such subcommittee to grant pre-approvals shall be presented to the full Audit Committee at its next scheduled meeting. All engagements of PricewaterhouseCoopers Ltd. to provide audit, audit-related services and permitted non-audit services to us during 2024 and 2023, respectively, were pre-approved by the Audit Committee.

Audit Committee Report

The information contained in this report shall not be deemed to be "soliciting material" or to be "filed" with the Commission, nor shall such information or report be incorporated by reference into any future filing by us under the Securities Act, or the Exchange Act, except to the extent that we specifically incorporate it by reference in such filing.

The Audit Committee oversees our financial reporting process on behalf of the Board. Management has the primary responsibility for establishing and maintaining adequate internal financial controls, for preparing our financial statements, and for the public reporting process. PricewaterhouseCoopers Ltd., our independent auditor for 2024, is responsible for expressing opinions on the conformity of our audited financial statements with generally accepted accounting principles in the United States and on the effectiveness of our internal control over financial reporting.

The Audit Committee is responsible for the appointment, compensation, retention and oversight of the work of our independent auditor, for the purpose of preparing or issuing an audit report. In fulfilling its oversight responsibilities, the Audit Committee reviewed (i) management's assessment of the effectiveness of our internal control over financial reporting and PricewaterhouseCoopers Ltd.'s evaluation of our internal control over financial reporting, and (ii) the audited financial statements in our Annual Report on Form 10-K for the year ended December 31, 2024 with management, including a discussion of the quality, not just the acceptability, of the accounting principles, the reasonableness of significant judgments, and the clarity of disclosures in the financial statements.

The Audit Committee reviewed and discussed with PricewaterhouseCoopers Ltd. the matters that are required to be discussed by the applicable requirements of the Public Company Accounting Oversight Board and the Commission, including its judgments as to the quality, not just the acceptability, of our accounting principles, the reasonableness of significant judgments, all critical accounting policies and practices to be used, material alternative accounting treatments within generally accepted accounting principles discussed with management and other material written communications between PricewaterhouseCoopers Ltd. and management. The Audit Committee has discussed with PricewaterhouseCoopers Ltd. its independence from both management and the Company and has received the written disclosures and the letter from the independent auditor required by the applicable requirements of the Public Company Accounting Oversight Board regarding the independent auditor's communications with the Audit Committee concerning independence. The Audit Committee has reviewed and discussed the audited financial statements with management.

The Audit Committee discussed with PricewaterhouseCoopers Ltd. the overall scope and plans for its audit. The Audit Committee met with the independent auditor, with and without management present, to discuss the results of their examination, their evaluations of our internal controls and the overall quality of our financial reporting.

In reliance on the reviews and discussions referred to above, the Audit Committee recommended to the Board (and the Board has approved) that the audited financial statements be included in the Annual Report on Form 10-K for the year ended December 31, 2024, for filing with the Commission.

Carol P. Sanders, Chair **Shyam Gidumal** Valerie Rahmani

Security Ownership

Security Ownership of Certain Beneficial Owners

The following table sets forth information with respect to the beneficial ownership of our common shares as of March 5, 2025 for each person known by us to own beneficially 5% or more of our outstanding common shares.

Name and Address of Beneficial Owner	Number of Common Shares	Percentage of Class ⁽¹⁾
The Vanguard Group ⁽²⁾		
100 Vanguard Blvd.	5,565,691	11.4 %
Malvern, PA 19355		
BlackRock, Inc. (3)		
55 East 52nd Street	4,775,532	9.7 %
New York, NY 10055		
Orbis Investment Management Ltd ⁽⁴⁾		
25 Front Street	2,864,105	5.8 %
Hamilton HM11, Bermuda		
Capital World Investors ⁽⁵⁾		
33 South Hope Street, 55th Floor	2,649,127	5.4 %
Los Angeles, California 90071		

- (1) The percentage of class shown is based on the common shares reported as beneficially owned on Schedule 13G or Schedule 13G/A and 49,004,247 common shares outstanding as of March 5, 2025.
- According to a Statement on Schedule 13G/A filed on February 13, 2024 by The Vanguard Group ("Vanguard"), Vanguard was the beneficial owner of 5.565.691 common shares as of December 29, 2023 and had the shared power to vote or direct the vote of 27,825 common shares, sole power to dispose of or to direct the disposition of 5,446,022 common shares and shared power to dispose or direct the disposition of 119,669 common shares. On May 11, 2018, we granted Vanguard a limited waiver from the restrictions on the acquisition of share ownership set forth in our Bye-laws, up to a maximum amount of shares representing 15% of our shares outstanding. Vanguard has agreed that, in accordance with our Bye-laws, the voting rights attributable to shares owned or controlled by Vanguard will not exceed 9.9% of the voting rights attached to all of our issued and outstanding capital shares.
- According to a Statement on Schedule 13G/A filed on February 9, 2024 by BlackRock, BlackRock was the beneficial owner of 4,775,532 common shares as of December 31, 2023 and had the sole power to vote or to direct the voting of 4,597,476 common shares and sole power to dispose of or to direct the disposition of 4,775,532 common shares. On November 15, 2016, we granted BlackRock a limited waiver from the restrictions on the acquisition of share ownership set forth in our Bye-laws, up to a maximum amount of shares representing 15% of our shares outstanding. BlackRock has agreed that, in accordance with our Bye-laws, the voting rights attributable to shares owned or controlled by BlackRock will not exceed 9.9% of the voting rights attached to all of our issued and outstanding capital
- According to a Statement on Schedule 13G filed on February 14, 2025 by Orbis Investment Management Ltd ("Orbis"), Orbis was the beneficial owner of 2,864,105 common shares as of December 31, 2024 and had the sole power to vote or to direct the voting of 2,864,105 common shares and sole power to dispose of or to direct the disposition of 2,864,105 common shares.
- According to a Statement on Schedule 13G filed on November 13, 2024 by Capital World Investors ("CWI"), CWI was the beneficial owner of 2,649,127 common shares as of September 30, 2024 and had the sole power to vote or to direct the voting of 2,649,127 common shares and sole power to dispose of or to direct the disposition of 2,649,127 common shares.

Security Ownership of Management

The following table sets forth information with respect to the beneficial ownership of our common shares as of March 5, 2025 for each of our named executive officers, directors and all of our executive officers and directors as a group. Unless otherwise noted below, each of these individuals had sole voting and dispositive power with respect to the common shares beneficially owned by him or her.

Number of Common Shares	Percentage of Class ⁽¹⁾
433,193	*
82,859	*
188,059	*
90,723	*
31,887	*
18,705	*
31,388	*
3,231	*
8,118	*
2,215	*
19,740	*
1,287	*
8,118	*
6,663	*
5,956	*
993,850	2.0%
	Common Shares 433,193 82,859 188,059 90,723 31,887 18,705 31,388 3,231 8,118 2,215 19,740 1,287 8,118 6,663 5,956

*Less than 1%

- The percentage of class shown is based on 49,004,247 common shares outstanding as of March 5, 2025.
- Includes (i) 52,202 time-vested restricted shares that have not yet vested and (ii) 170,558 performance shares, for which the performance period has not yet been completed, that are eligible to be earned if maximum performance is attained. Also includes 1,079 shares held by a limited partnership for the benefit of Mr. O'Donnell's family.
- Includes (i) 10,110 time-vested restricted shares that have not yet vested and (ii) 42,377 performance shares, for which the performance period has not yet been completed, that are eligible to be earned if maximum performance is attained.
- Includes (i) 10,960 time-vested restricted shares that have not yet vested and (ii) 45,615 performance shares, for which the performance period has not yet been completed, that are eligible to be earned if maximum performance is attained.
- Includes (i) 14.647 time-vested restricted shares that have not vet vested and (ii) 30.749 performance shares, for which the performance period has not yet been completed, that are eligible to be earned if maximum performance is attained.
- Includes (i) 6,304 time-vested restricted shares that have not yet vested and (ii) 22,217 performance shares, for which the performance period has not yet been completed, that are eligible to be earned if maximum performance is attained.
- Includes the following number of restricted shares granted in payment of directors' fees that have not yet vested: 1,090 restricted shares for Dr. Mester, 1,447 restricted shares for Dr. Jeworrek; 1,439 restricted shares for Messrs. Bushnell, Gidumal, Hennes and Klehm and Mses. Sanders and Trudell and Dr. Rahmani; and 2,749 restricted shares for Mr. Gibbons.
- Includes 128,334 time-vested restricted shares that have not yet vested.

General Information

About the Proxy Materials and the Annual Meeting

This proxy statement summarizes the information you need to know to vote at the Annual Meeting. The notice regarding the availability of proxy materials, this proxy statement, the Notice of Annual General Meeting of Shareholders and the proxy card are first being made available to shareholders on or about March 20, 2025, concurrently with the distribution of our 2024 Annual Report to Shareholders. Our Annual Report shall not be deemed to be part of this proxy statement.

Record Date

The Board has set March 5, 2025 as the record date for the Annual Meeting. On the record date, there were 49,004,247 shares of our common stock outstanding and entitled to vote.

Shareholders Entitled to Vote

If you were the beneficial owner of common shares held in street name, or a shareholder of record with respect to our common shares at the close of business on the record date, you are entitled to notice of, and may vote at, the Annual Meeting. The common shares are our only class of equity securities outstanding and entitled to vote at the Annual Meeting.

Each of our common shares entitles its holder to one vote on each matter that is voted upon at the Annual Meeting or any postponements or adjournments thereof, subject to certain provisions of our Bye-laws that reduce the total voting power of any shareholder owning, directly or indirectly, beneficially or otherwise, as described in our Bye-laws, more than 9.9% of the common shares to not more than 9.9% of the total voting power of our capital stock unless otherwise waived at the discretion of the Board. In addition, the Board may limit a shareholder's voting rights where the Board deems it necessary to do so to avoid adverse tax, legal or regulatory consequences. The reduction of such voting power may have the effect of increasing another shareholder's voting power to more than 9.9%, thereby requiring a corresponding reduction in such other shareholder's voting power.

Because the applicability of the voting power reduction provisions to any particular shareholder depends on facts and circumstances that may be known only to the shareholder or related persons, we request that any holder of common shares with reason to believe that it is a shareholder whose common shares carry more than 9.9% of the voting power of RenaissanceRe contact us promptly so that we may determine whether the voting power of such holder's common shares should be reduced. The Board is empowered to require any shareholder to provide information as to that shareholder's beneficial ownership of common shares, the names of persons having beneficial ownership of the shareholder's common shares, relationships with other shareholders or any other facts the directors may consider relevant to the determination of the number of common shares attributable to any person. The Board may disregard the votes attached to common shares of any holder who fails to respond to such a request or who, in the Board's judgment, submits incomplete or inaccurate information. The Board retains the discretion to make such final adjustments that it considers fair and reasonable in all circumstances as to the aggregate number of votes attaching to the common shares of any shareholder to ensure that no shareholder's voting power is more than 9.9% of the total voting power of our capital stock at any time.

These voting power restrictions may be waived by the Board in its sole discretion. To date, the Board has consistently enforced these voting power restrictions.

Quorum

Two persons present in person and throughout the Annual Meeting representing in person or by proxy more than 50% of the issued common shares entitled to vote on the matters to be considered at the Annual Meeting form a guorum for the transaction of business at the Annual Meeting. Withheld votes for the election of directors, abstentions and "broker nonvotes" (shares held by a broker or nominee that does not have discretionary authority to vote on a particular matter and has not received voting instructions from its client) will be counted for purposes of determining whether a quorum is present.

Vote Required

The Board has adopted a majority vote standard in uncontested director elections, which means that director nominees for whom the number of votes cast FOR that director's election exceeds the number of votes cast AGAINST that director's election (with abstentions and broker non-votes not counted as a vote cast either FOR or AGAINST a director's election) will be elected as a director at the Annual Meeting. In the event that a nominee for election fails to receive a majority of the votes cast at an election which is uncontested, such nominee will tender an irrevocable resignation, and the Board will decide whether to accept or reject the resignation no later than ninety (90) days following certification of the election results. Because we did not receive proper advance notice in accordance with our Bye-laws of any shareholder nominees for director, the election of directors solicited hereby is an uncontested election.

Your bank, broker or other nominee is not permitted to vote your shares on any proposal that is considered to be non-routine under the rules of the NYSE unless it has received your specific voting instructions with respect to that proposal. For routine matters, unless your proxy indicates otherwise, the persons named as your proxies will vote your shares according to the recommendation of the Board.

A hand vote will be taken unless a poll is requested pursuant to our Bye-laws.

The following table summarizes the voting options, vote required for approval and effect of abstentions and broker non-votes for each proposal to be considered at the Annual Meeting:

Proposal	Board Reco	d mmendation	Voting Options	Voting Approval Standard	Effect of Abstentions	Broker Discretionary Voting Allowed?	Effect of Broker Non-Votes
Election of one Class II and four Class III director nominees named in this proxy statement	•	FOR each director nominee	FOR, AGAINST or ABSTAIN for each director nominee	The number of votes cast FOR that director's election exceeds the number of votes cast AGAINST that director's election as a director at the Annual Meeting	No effect	No	No effect
Advisory vote on the compensation of our named executive officers	•	FOR	FOR, AGAINST or ABSTAIN	Majority of the votes cast at the Annual Meeting	No effect	No	No effect
Approval of the appointment of PricewaterhouseCoopers Ltd. as our independent registered public accounting firm for the 2025 fiscal year and the referral of the auditor's remuneration to the Board	•	FOR	FOR, AGAINST or ABSTAIN	Majority of the votes cast at the Annual Meeting	No effect	Yes	Not applicable

How to Vote

Shareholder of Record

If your common shares are registered directly in your name with our transfer agent, Computershare Trust Company, N.A., you are considered the shareholder of record with respect to those shares, and the notice regarding the availability of proxy materials was sent directly to you by Broadridge Financial Solutions, Inc. ("Broadridge"), our tabulation agent.

If you are a shareholder of record, you may vote in person at the Annual Meeting, in which case we will give you a ballot when you arrive. If you do not wish to vote in person or if you will not be attending the Annual Meeting, you may vote (1) by proxy over the Internet by following the instructions provided in the notice; or (2) if you requested printed copies of the proxy materials by mail, you must either (a) fill out the enclosed proxy card, date and sign it and return it in the enclosed postage paid envelope; or (b) vote using the Internet (instructions are on the proxy card).

Beneficial Owner of Common Shares Held in Street Name

If your common shares are held in an account at a brokerage firm, bank, broker-dealer or similar organization, then you are the beneficial owner of common shares held in street name, and the notice regarding the availability of proxy materials should have been forwarded to you by that organization. The organization holding your account is considered the shareholder of record for purposes of voting at the Annual Meeting. As a beneficial owner of common shares held in street name, you have the right to direct that organization on how to vote the common shares held in your account.

If you are a beneficial owner of common shares held in street name and you wish to vote in person at the Annual Meeting, you must obtain and produce at the Annual Meeting a valid proxy from the organization that holds your common shares along with valid identification. We will give you a ballot when you arrive.

If you do not wish to vote in person or you will not be attending the Annual Meeting, you have the right to direct your brokerage firm, bank, broker-dealer or similar organization on how to vote the common shares held in your account. Please refer to the voting instructions provided by such organization for directions as to how to vote the common shares that you beneficially own.

Revoking Your Proxy

You may change your vote or revoke your proxy at any time before your proxy is voted at the Annual Meeting. You may vote again on a later date by following the same procedures by which you submitted your original vote, or by attending the Annual Meeting and voting in person. However, your attendance at the Annual Meeting will not automatically revoke your proxy unless you vote again at the Annual Meeting or specifically request in writing that your prior proxy be revoked. Your latest vote or proxy, however submitted, will be counted. If you wish to change your vote or revoke your proxy, you must do so in sufficient time to permit the necessary examination and tabulation of the subsequent proxy or revocation before the vote is taken.

Effect of Not Voting

Shareholder of Record

If you are a shareholder of record and you indicate when voting on the Internet that you wish to vote as recommended by our Board or sign and return a proxy card without giving specific voting instructions, then the proxies will vote your shares in the manner recommended by our Board on all matters presented in this proxy statement and as the proxies may determine in their discretion with respect to any other matters properly presented for a vote at the Annual Meeting. Withheld votes for election of directors and proxies marked as abstentions to a proposal will not be counted except for purposes of determining whether a quorum is present.

Beneficial Owner of Common Shares Held in Street Name

If you are a beneficial owner of common shares held in street name and the organization that holds your shares does not receive instructions from you on how to vote your shares on a non-routine matter at least 10 days before the Annual Meeting, the organization that holds your shares will inform our inspector of election that it does not have the authority to vote on this matter with respect to your shares. When our inspector of election tabulates the votes for any particular non-routine matter, broker non-votes (like abstentions) will be counted for purposes of determining whether a quorum is present, but will not otherwise be counted. We encourage you to provide voting instructions to the organization that holds your shares by carefully following the instructions provided by that organization.

Proxy Solicitation

Your proxy is being solicited by the Board. We have engaged the firm of MacKenzie Partners to act as the solicitation agent on behalf of the Board to assist in the solicitation of proxies for a fee of \$17,500, plus the reimbursement of certain expenses, paid by us. The persons named in the proxy card have been designated as proxies by the Board and are officers of RenaissanceRe.

Further solicitation may be made by our directors, officers and employees personally, by telephone, Internet or otherwise, but such persons will not be specifically compensated for such services. We may also solicit, through bankers, brokers, or other persons, proxies from beneficial holders of the common shares. Upon request, we will reimburse brokers, dealers, banks, or similar entities for reasonable expenses incurred in forwarding copies of the proxy materials relating to the Annual Meeting to the beneficial owners of common shares that such persons hold of record.

Notice and Access

Pursuant to rules adopted by the Commission and applicable Bermuda law, we are providing access to our proxy materials over the Internet, which will save costs and paper. On or about March 20, 2025, we mailed a notice regarding the availability of proxy materials, which contains basic information about the Annual Meeting and instructions on how to view all proxy materials on a website referred to in the notice or to request to receive a printed set of the proxy materials.

The notice regarding availability of proxy materials will also provide you with instructions on how to request that we send our future proxy materials to you electronically by e-mail or to request to receive printed copies of future proxy materials by mail.

Multiple Notices or Sets of Printed Proxy Materials

If you receive multiple notices or sets of printed proxy materials, it generally means that you hold common shares registered in more than one account. To ensure that all of your shares are voted, please vote in the manner described above with respect to each notice or in the proxy card accompanying the proxy materials.

Appraisal Rights

The Board has not proposed for consideration at the Annual Meeting any transaction for which the laws of Bermuda grant appraisal rights to shareholders.

Voting Results

Preliminary voting results will be announced at the Annual Meeting. Final voting results will be tallied by our inspector of election and filed with the SEC on a Current Report on Form 8-K within four business days following the Annual Meeting.

Additional Information

Other Action at the Annual Meeting

Our Annual Report to Shareholders for the year ended December 31, 2024, including financial statements for the year ended December 31, 2024, and the auditor's report thereon, has been made available to all shareholders. The financial statements and auditor's report will be formally presented at the Annual Meeting, but no shareholder action is required thereon.

As of the date of this proxy statement, we have no knowledge of any business, other than that which we have described herein, that will be presented for consideration at the Annual Meeting. In the event any other business is properly presented at the Annual Meeting, it is intended that the persons named in the accompanying proxy will have authority to vote such proxy in accordance with their judgment on such business. In addition, such persons may vote such proxy to adjourn the Annual Meeting if necessary. Our Board also has the authority to postpone the Annual Meeting in such circumstances. In the event it is advisable to adjourn, postpone or change location of the Annual Meeting, we will announce our decision as promptly as practicable.

Shareholder Proposals for 2026 Annual General Meeting of Shareholders

In accordance with SEC Rule 14a-8, shareholder proposals intended for inclusion in our 2026 proxy statement and to be presented at the 2026 Annual General Meeting of Shareholders must be received in writing by us no later than November 20, 2025 and must comply with the requirements of the Commission and our Bye-laws. Such proposals should be directed to the attention of the Corporate Secretary, RenaissanceRe Holdings Ltd., P.O. Box HM 2527, Hamilton, HM GX, Bermuda. Shareholders who intend to nominate persons for election as directors at our annual general meetings of shareholders must comply with the advance notice procedures and other provisions set forth in our Bye-laws in order for such nominations to be properly brought before that annual general meeting of shareholders. These provisions require, among other things, that written notice from no fewer than 20 shareholders holding in the aggregate not less than 10% of the outstanding paid-up share capital of RenaissanceRe be received by the Corporate Secretary of RenaissanceRe not less than 60 days prior to the annual general meeting of shareholders.

If a shareholder intends to present a proposal at the 2026 Annual General Meeting of Shareholders without any discussion of the proposal in our proxy statement, and the shareholder does not notify us of such proposal on or before February 3, 2026 as required by SEC Rule 14a-4(c)(1), then proxies received by us for the 2026 Annual General Meeting of Shareholders will be voted by the persons named as such proxies in their discretion with respect to such proposal. Notice of any such proposal is to be sent to the above address. In addition, to comply with the universal proxy rules, shareholders who intend to solicit proxies in support of director nominees other than RenaissanceRe nominees must provide notice that sets forth the information required by Rule 14a-19 under the Exchange Act no later than March 7, 2026.

Householding of Annual Meeting Materials

The SEC has enacted a rule that allows multiple investors residing at the same address the convenience of receiving a single copy of annual reports, proxy statements, prospectuses and other disclosure documents if they consent to do so. This is known as "householding." We will allow householding only upon certain conditions. Some of those conditions are:

- · You agree to, or do not object to, the householding of your materials; and
- You have the same last name and exact address as another investor(s).

If these conditions are met, and SEC regulations allow, your household will receive a single copy of annual reports, proxy statements, prospectuses and other disclosure documents.

You may revoke a prior householding consent at any time by contacting Broadridge, either by calling toll-free at 1-866-540-7095, or by writing to Broadridge, Householding Department, 51 Mercedes Way, Edgewood, New York 11717. We will remove you from the householding program within 30 days of receipt of your response, following which you will receive an individual copy of our disclosure document. Shareholders sharing an address and wishing to receive a single set of reports may do so by contacting their banks or brokers, if they are beneficial holders, or by contacting Broadridge at the address set forth above if they are record holders.

Website

We maintain a website at www.renre.com. The information on this website, including but not limited to the information on the webpage titled "Sustainability," is not incorporated by reference in this proxy statement.

Cautionary Statement Regarding Forward-Looking Statements

Any forward-looking statements made in this Proxy Statement reflect RenaissanceRe's current views with respect to future events and financial performance and are made pursuant to the safe harbor provisions of the Private Securities Litigation Reform Act of 1995. These statements are subject to numerous factors that could cause actual results to differ materially from those set forth in or implied by such forward-looking statements, including the following: our exposure to natural and nonnatural catastrophic events and circumstances and the variance they may cause in our financial results; the effect of climate change on our business, including the trend towards increasingly frequent and severe climate events; the effectiveness of our claims and claim expense reserving process; the effect of emerging claims and coverage issues; the performance of our investment portfolio and financial market volatility; the effects of inflation; our exposure to ceding companies and delegated authority counterparties and the risks they underwrite; our ability to maintain our financial strength ratings; our reliance on a small number of brokers; the highly competitive nature of our industry; the historically cyclical nature of the (re)insurance industries; collection on claimed retrocessional coverage and new retrocessional reinsurance being available; our ability to attract and retain key executives and employees; our ability to successfully implement our business, strategies and initiatives; our exposure to credit loss from counterparties; our need to make many estimates and judgments in the preparation of our financial statements; our exposure to risks associated with our management of capital on behalf of investors; changes to the accounting rules and regulatory systems applicable to our business, including changes in Bermuda and U.S. laws or regulations; the effect of current or future macroeconomic or geopolitical events or trends, including the ongoing conflicts between Russia and Ukraine, and in the Middle East; other political, regulatory or industry initiatives adversely impacting us; the impact of cybersecurity risks, including technology breaches or failure; our ability to comply with covenants in our debt agreements; the effect of adverse economic factors, including changes in the prevailing interest rates; the effects of new or possible future tax actions or reform legislation and regulations in the jurisdictions in which we operate; our ability to determine any impairments taken on our investments; our ability to raise capital on acceptable terms; our ability to comply with applicable sanctions and foreign corrupt practices laws; our dependence on capital distributions from our operating subsidiaries; and other factors affecting future results disclosed in RenaissanceRe's filings with the SEC, including its Annual Reports on Form 10-K and Quarterly Reports on Form 10-Q.

Appendix A: Reconciliation of Non-GAAP Financial Measures

We have included certain non-GAAP financial measures within the meaning of Regulation G in this proxy statement. We have provided certain of these financial measures in previous investor communications and our management believes that such measures are important to investors and other interested persons, and that investors and such other persons benefit from having a consistent basis for comparison between periods and for comparison with other companies within or outside the industry. These measures may not, however, be comparable to similarly titled measures used by companies within or outside of the insurance industry. Investors are cautioned not to place undue reliance on these non-GAAP measures in assessing our overall financial performance.

Operating Income (Loss) Available (Attributable) to RenaissanceRe Common Shareholders and Operating Return on Average Common Equity

We use "operating income (loss) available (attributable) to RenaissanceRe common shareholders" as a measure to evaluate the underlying fundamentals of its operations and believe it to be a useful measure of our corporate performance. "Operating income (loss) available (attributable) to RenaissanceRe common shareholders" as used herein differs from "net income (loss) available (attributable) to RenaissanceRe common shareholders," which we believe is the most directly comparable GAAP measure, by the exclusion of (1) net realized and unrealized gains and losses on investments, excluding other investments catastrophe bonds, (2) net foreign exchange gains and losses, (3) expenses and revenues associated with acquisitions, dispositions and impairments, (4) acquisition related purchase accounting adjustments, (5) the Bermuda net deferred tax asset, (6) the income tax expense or benefit associated with these adjustments, and (7) the portion of these adjustments attributable to the Company's redeemable noncontrolling interests. We also use "operating income (loss) available (attributable) to RenaissanceRe common shareholders" to calculate "operating income (loss) available (attributable) to RenaissanceRe common shareholders per common share - diluted" and "operating return on average common equity."

Our management believes that "operating income (loss) available (attributable) to RenaissanceRe common shareholders," "operating income (loss) available (attributable) to RenaissanceRe common shareholders per common share - diluted" and "operating return on average common equity" are useful to management and investors because they provide for better comparability and more accurately measure our results of operations and remove variability.

The following table is a reconciliation of: (1) net income (loss) available (attributable) to RenaissanceRe common shareholders to "operating income (loss) available (attributable) to RenaissanceRe common shareholders"; (2) net income (loss) available (attributable) to RenaissanceRe common shareholders per common share - diluted to "operating income (loss) available (attributable) to RenaissanceRe common shareholders per common share - diluted"; and (3) return on average common equity to "operating return on average common equity." Comparative information for the prior periods presented have been updated to conform to the current methodology and presentation.

	Year Ended December 31,				
(in thousands of U.S. dollars, except per share amounts and percentages)	2024			2023	
Net income (loss) available (attributable) to RenaissanceRe common shareholders	\$ 1	1,834,985	\$	2,525,757	
Adjustment for:					
Net realized and unrealized losses (gains) on investments, excluding other investments - catastrophe bonds		90,193		(312,625)	
Net foreign exchange losses (gains)		76,076		41,479	
Expenses (revenues) associated with acquisitions, dispositions and impairments ⁽¹⁾		70,943		76,380	
Acquisition related purchase accounting adjustments ⁽²⁾		242,938		64,866	
Bermuda net deferred tax asset ⁽³⁾		(8,339)		(593,765)	
Income tax expense (benefit) ⁽⁴⁾		13,290		3,289	
Net income (loss) attributable to redeemable noncontrolling interests ⁽⁵⁾		(85,660)		19,529	
Operating income (loss) available (attributable) to RenaissanceRe common shareholders	\$ 2	2,234,426	\$	1,824,910	
Net income (loss) available (attributable) to RenaissanceRe common shareholders per common share - diluted	\$	35.21	\$	52.27	
Adjustment for:					
Net realized and unrealized losses (gains) on investments, excluding other investments - catastrophe bonds		1.76		(6.57)	
Net foreign exchange losses (gains)		1.48		0.87	
Expenses (revenues) associated with acquisitions, dispositions and impairments ⁽¹⁾		1.38		1.60	
Acquisition related purchase accounting adjustments ⁽²⁾		4.73		1.36	
Bermuda net deferred tax asset ⁽³⁾		(0.16)		(12.47)	
Income tax expense (benefit) ⁽⁴⁾		0.26		0.07	
Net income (loss) attributable to redeemable noncontrolling interests ⁽⁵⁾		(1.67)		0.41	
Operating income (loss) available (attributable) to RenaissanceRe common shareholders per common share - diluted	\$	42.99	\$	37.54	
		40.0.0/		40.5.6	
Return on average common equity		19.3 %		40.5 %	
Adjustment for: Net realized and unrealized losses (gains) on investments, excluding other investments - catastrophe bonds		0.9 %		(5.0)	
Net foreign exchange losses (gains)	0.8		% 0.7 9		
Expenses (revenues) associated with acquisitions, dispositions and impairments ⁽¹⁾	0.8 %		1.2 %		
Acquisition related purchase accounting adjustments ⁽²⁾		2.6 %		1.0 9	
Bermuda net deferred tax asset ⁽³⁾		(0.1)%		(9.5)	
Income tax expense (benefit) ⁽⁴⁾		0.1 %		0.1 9	
Net income (loss) attributable to redeemable noncontrolling interests ⁽⁵⁾		(0.9)%		0.3	
		(0.0)/0		0.0	

⁽¹⁾ Revised from previously reported "corporate expenses associated with acquisitions and dispositions" to "expenses (revenues) associated with acquisitions, dispositions and impairments" to clarify inclusion of impairments on strategic investments related to acquisitions and dispositions.

⁽²⁾ Represents the purchase accounting adjustments related to the amortization of acquisition related intangible assets, amortization (accretion) of value of business acquired ("VOBA") and acquisition costs, and the fair value adjustments to the net reserves for claims and claim expenses for the years ended December 31, 2024 and 2023, for the acquisitions of Validus \$227.9 million (2023 - \$48.8 million); and TMR and Platinum \$15.0 million (2023 - \$16.1 million).

- (3) Represents a net deferred tax benefit recorded during the period in connection with the enactment of the 15% Bermuda corporate income tax on December 27, 2023.
- Represents the income tax (expense) benefit associated with the adjustments to net income (loss) available (attributable) to RenaissanceRe common shareholders. The income tax impact is estimated by applying the statutory rates of applicable jurisdictions, after consideration of other relevant factors.
- Represents the portion of the adjustments above that are attributable to the Company's redeemable noncontrolling interests, including the income tax impact of those adjustments.

Tangible Book Value Per Common Share and Tangible Book Value Per Common Share Plus Accumulated Dividends

We have included in this Proxy Statement "tangible book value per common share" and "tangible book value per common share plus accumulated dividends." "Tangible book value per common share" is defined as book value per common share excluding per share amounts for (1) acquisition related goodwill and other intangible assets, (2) acquisition related purchase accounting adjustments, and (3) other goodwill and intangible assets. "Tangible book value per common share plus accumulated dividends" is defined as book value per common share excluding per share amounts for (1) acquisition related goodwill and other intangible assets, (2) acquisition related purchase accounting adjustments, and (3) other goodwill and intangible assets, plus accumulated dividends. We updated our calculation of "tangible book value per common share" to exclude "acquisition related purchase accounting adjustments" because we believe that excluding the impact of acquisition related purchase accounting adjustments provides more comparability and a more accurate measure of our realizable returns.

Our management believes "tangible book value per common share" and "tangible book value per common share plus accumulated dividends" are useful to investors because they provide a more accurate measure of the realizable value of shareholder returns, excluding the impact of goodwill and intangible assets and acquisition related purchase accounting adjustments. The following table is a reconciliation of book value per common share to "tangible book value per common share" and "tangible book value per common share plus accumulated dividends." Comparative information for the prior periods presented have been updated to conform to the current methodology and presentation.

		December 31, 2024		December 31, 2023	
Book value per common share	\$	195.77	\$	165.20	
Adjustment for:					
Acquisition related goodwill and other intangible assets ⁽¹⁾		(14.03)		(14.71)	
Other goodwill and intangible assets ⁽²⁾		(0.18)		(0.35)	
Acquisition related purchase accounting adjustments ⁽³⁾		(4.38)		(8.27)	
Tangible book value per common share		177.18		141.87	
Adjustment for accumulated dividends		28.08		26.52	
Tangible book value per common share plus accumulated dividends	\$	205.26	\$	168.39	
ige in book value per common share		18.5%		57.9%	
Change in book value per common share plus change in accumulated dividends		19.4%		59.3%	
Change in tangible book value per common share plus change in accumulated dividends		26.0%		47.6%	

- Represents the acquired goodwill and other intangible assets at December 31, 2024 for the acquisitions of Validus \$476.3 million (2023 -\$542.7 million), TMR \$26.0 million (2023 - \$27.2 million) and Platinum \$201.8 million (2023 - \$205.5 million).
- At December 31, 2024, the adjustment for other goodwill and intangible assets included \$8.9 million (2023 \$18.1 million) of goodwill and other intangibles included in investments in other ventures, under equity method. Previously reported "adjustment for goodwill and other intangibles" has been bifurcated into "acquisition related goodwill and other intangible assets" and "other goodwill and intangible assets."
- Represents the purchase accounting adjustments related to the unamortized VOBA and acquisition costs, and the fair value adjustments to reserves at December 31, 2024 for the acquisitions of Validus \$168.6 million (2023 - \$374.4 million), TMR \$51.6 million (2023 - \$62.2 million) and Platinum \$(0.6) million (2023 - \$(0.8) million).



RenaissanceRe Holdings Ltd.

Renaissance House 12 Crow Lane Pembroke HM 19 Bermuda Tel: +1 441 295 4513

renre.com

